# 2022-2023 Offshore Special Regulations

Governing Offshore Racing for Monohulls & Multihulls



sport / nature / technology

# THE WORLD SAILING OFFSHORE SPECIAL REGULATIONS

for 2022 - 2023

Governing Offshore Racing for Monohulls & Multihulls

Structural Features · Boat Equipment Personal Equipment · Training

**World Sailing** 

# Offshore Racing Environmental Code

World Sailing is committed to the promotion of care for the environment. In offshore racing we will

- use holding tanks where fitted and empty at a pump-out station or more than 3 miles offshore
- in the bilges use oil collection pads and dispose properly ashore
- use environmentally-friendly cleaning products suitable for the marine environment
- retain garbage on board for recycling or disposal ashore except on a long voyage when biodegradable waste may be discharged overboard
- avoid the use of 2-stroke engines (except advanced models with pollution control)
- use shore toilets when in port
- observe IMO guidelines on biofouling
- use solar, water power or wind charging when appropriate
- encourage new offshore racing yachts (OSR Cat 0, 1 & 2) constructed after 2022, to produce at least 20% of their power requirements using renewable energy sources whilst racing

Published by World Sailing Limited. © ORC Ltd. 2002, amendments 2003-2022 © World Sailing Limited Revision December 2021

World Sailing Limited, PO Box 95, 2a Lord Street, Douglas, Isle of Man, IM99 1HP

E-Mail technical@sailing.org Website www.sailing.org

# CONTENTS

Section 1	Fundamental and Definitions	4
Section 2	Application and General Requirements	6
Section 3	Structural Features, Stability, Fixed Equipment	7
Section 4	Portable Equipment and Supplies for the Boat	16
Section 5	Personal Equipment	23
Section 6	Training	24

#### Appendices

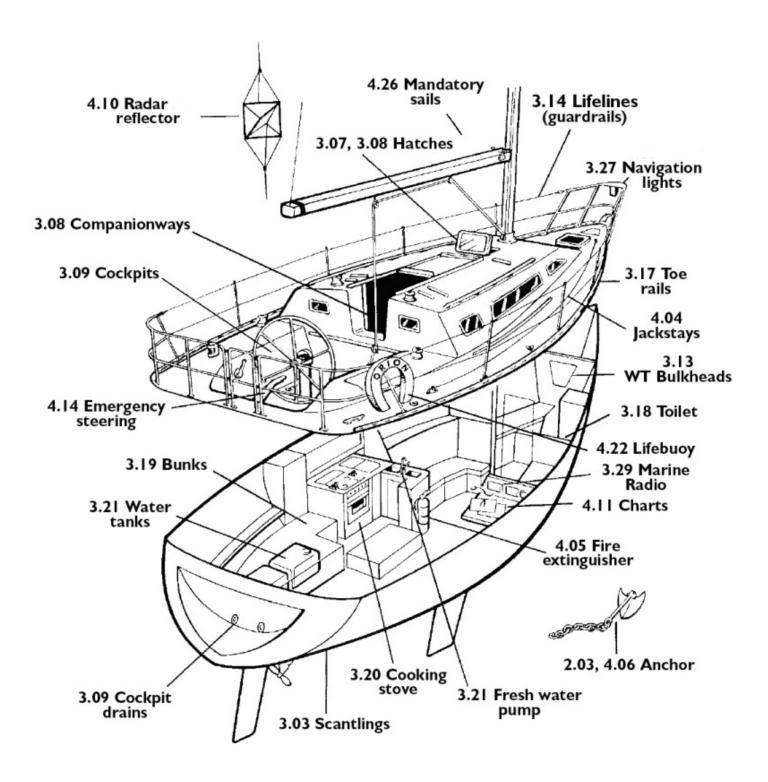
Appendix A,B,C,F,L are minimum standards; D,E,G,H,J,K are advisory;

Α	Moveable and Variable Ballast	25
B	For Inshore Racing	27
С	For Inshore Dinghy Racing	29
D	A guide to ISO and other standards	31
Е	World Sailing Code for the Organisation of Oceanic Races	34
F	Standard Inspection Card	38
G	Training	39
Н	Medical Training	48
J	Hypothermia	51
Κ	Drogues and Sea Anchors	55
L	Model Keel and Rudder Inspection Procedure	57
Alpl	habetical Index	59

The Special Regulations Sub-Committee was created in 1967 by the newly formed Offshore Rule Co-ordinating Committee, later the Offshore Racing Council now the Offshore Racing Congress. As the horizons of offshore racing extended into round-the world and multihull activities, so too did the scope of Special Regulations, which now cover racing in seven categories. Interpretations, amendments, and also extract files for particular categories and boat types, are available on the World Sailing web site (www.sailing.org/specialregs).

# **DIAGRAMMATIC GUIDE**

(see also alphabetical index)



#### JANUARY 2022 - DECEMBER 2023

© ORC Ltd. 2002, amendments 2003-2022 © World Sailing Limited *Version 0.6 - 9 December 2021* 

#### Copyright

When reprinting these regulations National Authorities and Race Organizers should:

• request copyright permission from World Sailing and ORC Ltd (normally given free of charge)

• display a copyright acknowledgement with the reprint (similar to © ORC Ltd. 2002, amendments 2003-2022 © World Sailing Limited)

- make any amendments by deleting contrary provisions and indicating that changes have been made
- supply a copy of the reprint to each of World Sailing and ORC Ltd

Official interpretations shall take precedence over these Special Regulations and will be indexed, numbered, dated and displayed on the World Sailing web site www.sailing.org/specialregs

#### Language & Abbreviations Used

Mo - Monohull

Mu - Multihull

\*\* - means the item applies to all types of boat in all Categories except 5 for which see Appendix B or 6 for which see Appendix C.

RED TYPE indicates significant changes in 2022 Guidance notes and recommendations have been removed from the Regulations and are available on www.sailing.org/documents/offshorespecialregs/index.php

The use of the masculine gender shall be taken to mean either gender

#### Administration

The Offshore Special Regulation are administered by the World Sailing Special Regulation Sub-Committee whose terms of reference are as follows: (www.sailing.org/regulations)

*World Sailing Regulation 6.9.8.3 - The Special Regulations Sub-Committee shall:* 

(a) be responsible for the maintenance, revision and changes to the World Sailing Offshore Special Regulations governing offshore racing, under licence from ORC Ltd. Such changes shall be biennial with revised editions published in January of each even year, except that matters of an urgent nature affecting safety may be dealt with by changes to the Regulations on a shorter time scale;

(b) monitor developments in offshore racing relative to the standards of safety and seaworthiness.

Any queries please E-Mail: technical@sailing.org

		ECTION 1 - FUNDAMENTAL AND DEFINITIONS
**	1.01.1 T r	Purpose and Use The purpose of the Offshore Special Regulations (OSR) is to establish uniform ninimum equipment, accommodation and training standards for monohull and nultihull (excluding proa) boats racing offshore.
**	1.01.2 T	The OSR do not replace, but rather supplement, the requirements of overnmental authority, Classification Society certification, the Racing Rules of Gailing (RRS), Equipment Rules of Sailing (ERS), class rules and Rating Systems.
**	1.01.3 L F ii	Ise of the OSR does not guarantee total safety of the boat and her crew. Particular attention is drawn to the description of OSRs for inshore racing which includes that adequate shelter and or effective rescue is available all along the ourse. This is not included in more onerous OSR categories.
		Responsibility of Person in Charge
**		Inder RRS 3 the responsibility for a boat's decision to participate in a
	c C t	ace or continue racing is hers alone. The safety of a boat and her rew is the sole and inescapable responsibility of the Person in Charge who shall do his best to ensure that the boat is fully found, horoughly seaworthy and manned by an experienced and
		ppropriately trained crew who are physically fit to face bad weather.
		he person in charge shall also assign a person to take over his esponsibilities in the event of his incapacitation.
**		leither the establishment of the OSR, nor their use by Organizing Authorities,
		or the inspection of a boat under the OSR in any way limits or reduces the
		omplete and unlimited responsibility of the Person in Charge.
**		by participating in a race conducted under the OSR, the person in charge, each ompetitor and boat owner agrees to reasonably cooperate with the organizing
		uthority and World Sailing in the development of an independent incident
		eport as specified in 2.02
**		Definitions, Abbreviations, Word Usage Definitions of Terms used in this document
	Abbreviati	
	#	Pound force (lbf)
	# ABS	
	Abs Age Date	American Bureau of Shipping Month/year of first launch
	AIS	Automatic Identification Systems
	CEN	Comité Européen de Normalisation
	Coaming	The part of the cockpit, including the transverse after limit, over which water would run when the boat is floating level and the cockpit is filled to overflowing
	COLREGS	International Regulations for Preventing Collisions at Sea
	Contained Cockpit	A cockpit where the combined area open aft to the sea is less than 50% maximum cockpit depth x maximum cockpit width
	CPR	Cardio-Pulmonary Resuscitation
	Crewmem	ber Every person on board
	DSC	Digital Selective Calling
	EN	European Norm
	EPIRB	Emergency Position-Indicating Radio Beacon
	ERS	World Sailing - Equipment Rules of Sailing
	FA Station	
		meets the sheerline.

First Launch	Month & year of first launch of the individual boat					
Foul-Weather Suit	Clothing designed to keep the wearer dry and may consist of one piece or several					
GMDSS	Global Maritime Distress & Safety System					
GNSS	Global Navigation Satellite System					
GPS	Global Positioning System					
Hatch	The term hatch includes the entire hatch assembly including the lid or cover as part of that assembly					
HMPE	High Modulus Polyethylene (Dyneema®/Spectra® or equivalent)					
IMO	International Maritime Organisation					
IMSO	The International Mobile Satellite Organisation, the independent, intergovernmental organisation that oversees Inmarsat's performance of its Public Service Obligations for the GMDSS and reports on these to IMO					
INMARSAT	Inmarsat Global Limited is a private company that provides GMDSS satellite distress and safety communications, plus general communications via voice, fax and data					
ISAF	International Sailing Federation- (now World Sailing)					
ISO	International Standard Organization or International Organization for Standardization.					
ITU	International Telecommunications Union					
Jackstay	A securely fastened webbing or rope which permits a crewmember to move from one part of the boat to another without having to unclip a safety harness tether.					
LH	Hull Length as defined by the ERS					
Lifeline	Rope or wire line rigged as guardrail / guardline around the deck					
LSA	IMO International Life-Saving Appliance Code					
LWL	(Length of) loaded waterline					
Monohull	A boat with one hull					
Moveable Ballast	Material carried for the sole purpose of increasing weight and/or influencing stability and/or trim and which may be moved transversely but not varied in weight while a boat is racing					
Multihull	A boat with more than one hull					
Open Cockpit	A cockpit that is not a Contained Cockpit.					
ORC	Offshore Racing Congress (formerly Offshore Racing Council)					
OSR	Offshore Special Regulation(s)					
Permanently Installed	The item is effectively built-in by e.g. bolting, welding, glassing etc. and may not be removed for or during racing.					
PLB	Personal Locator Beacon					
Primary Launch	Month & Year of first launch of the first boat of the production series or first launch of a non-series boat					
Proa	Asymmetric Catamaran					
Rode	Rope, chain, or a combination of both, which is used to connect an anchor to the boat.					
RRS	World Sailing - Racing Rules of Sailing					
Safety Line	A tether used to connect a safety harness to a strong point					
SAR	Search and Rescue					
SART	Search and Rescue Transponder					

	Securely Fastened	Held strongly in place by a method (e.g. rope lashings, wing-nuts) which will safely retain the fastened object in severe conditions including a 180° capsize and allows for the item to be removed and replaced during racing
	SOLAS	Safety of Life at Sea Convention
	SSS	The Safety and Stability Screening numeral
	Static Ballast	Material carried for the sole purpose of increasing weight and/or influencing stability and/or trim and which is not moved or varied in weight while a boat is racing
	Static Safety Line	A safety line (usually shorter than a safety line carried with a harness) kept clipped on at a work-station
	STIX	ISO 12217-2 Stability Index
	Variable Ballast	Water carried for the sole purpose of influencing stability and/or trim and which may be varied in weight and/or moved while a boat is racing.
	Waterline	The water surface when the boat is floating in measurement trim
	World Sailing	formerly the International Sailing Federation or ISAF
**		ds "shall" and "must" are mandatory, and "should" and "may" are
**	permissi	
	CECTION 2	
		APPLICATION & GENERAL REQUIREMENTS ries of Events
**		ng Authorities shall select from one of the following categories and
		dify the OSR to suit local conditions
	2.01.1 Catego	•
MoMu0	sea temp where bo time, cap	ceanic races, including races which pass through areas in which air or beratures are likely to be less than 5°C (41°F) other than temporarily, bats must be completely self-sufficient for very extended periods of bable of withstanding heavy storms and prepared to meet serious ncies without the expectation of outside assistance
MoMu1	Races of sufficient and prep assistance	Flong distance and well offshore, where boats must be completely self- t for extended periods of time, capable of withstanding heavy storms bared to meet serious emergencies without the expectation of outside ce
M M 2	2.01.3 Catego	-
MoMu2		extended duration along or not far removed from shorelines or in
		protected bays or lakes, where a high degree of self-sufficiency is of the boats
	required 2.01.4 Categor	protected bays or lakes, where a high degree of self-sufficiency is of the boats ry 3
MoMu3	required 2.01.4 Categor Races ac	protected bays or lakes, where a high degree of self-sufficiency is of the boats ry 3 cross open water, most of which is relatively protected or close to
MoMu3	required 2.01.4 Categor Races ac shoreline	protected bays or lakes, where a high degree of self-sufficiency is of the boats ry 3 cross open water, most of which is relatively protected or close to es.
MoMu3 MoMu4	2.01.4 required 2.01.4 Categor Races ac shoreline 2.01.5 Categor Short rac	protected bays or lakes, where a high degree of self-sufficiency is of the boats ry 3 cross open water, most of which is relatively protected or close to es. ry 4 ces, close to shore in relatively warm or protected waters normally held
	2.01.4 required 2.01.4 Categor Races ac shoreline 2.01.5 Categor Short rac in daylig	protected bays or lakes, where a high degree of self-sufficiency is of the boats ry <b>3</b> cross open water, most of which is relatively protected or close to es. ry <b>4</b> ces, close to shore in relatively warm or protected waters normally held ht.
	2.01.4 required 2.01.4 Categor Races ac shoreline 2.01.5 Categor Short rac in daylig 2.01.6 Special Short rac adequate	protected bays or lakes, where a high degree of self-sufficiency is of the boats ry 3 cross open water, most of which is relatively protected or close to es. ry 4 ces, close to shore in relatively warm or protected waters normally held ht. <b>Regulations - for Inshore Racing</b> ces, close to shore in relatively warm and protected waters where e shelter and/or effective rescue is available all along the course, held
	2.01.4 required 2.01.4 Categor Races ac shoreline 2.01.5 Categor Short rac in daylig 2.01.6 Special Short rac adequate in daylig 2.01.7 Special Short rac	protected bays or lakes, where a high degree of self-sufficiency is of the boats ry 3 cross open water, most of which is relatively protected or close to es. ry 4 ces, close to shore in relatively warm or protected waters normally held ht. <b>Regulations - for Inshore Racing</b> ces, close to shore in relatively warm and protected waters where
	2.01.4 required 2.01.4 Categor Races ac shoreline 2.01.5 Categor Short rac in daylig 2.01.6 Special Short rac adequate in daylig 2.01.7 Special Short rac adequate adequate al along	protected bays or lakes, where a high degree of self-sufficiency is of the boats ry 3 cross open water, most of which is relatively protected or close to es. ry 4 ces, close to shore in relatively warm or protected waters normally held ht. <b>Regulations - for Inshore Racing</b> ces, close to shore in relatively warm and protected waters where e shelter and/or effective rescue is available all along the course, held ht only (refer to Appendix B) <b>Regulations - for Inshore Dinghy Racing</b> ces in boats that may not be self-sufficient, with rescue boats available

		occurred, which if reported would be likely to be relevant to evolving the
		Offshore Special Regulations, the plan review process, or increasing safety. The Organizing Authority will follow any guidelines issued by World Sailing
		concerning incident reporting.
**	2.03	<b>Inspection</b> A boat may be inspected at any time. If she fails to comply with the OSR her
		entry may be rejected or she will be subject to protest
**	2.04	General Requirements
**	2.04.1 a)	All equipment required by OSR shall: function properly
**	b)	be regularly checked, cleaned and serviced
**	c)	if it has an expiry date, it will not have exceeded its expiry date whilst racing
**	d)	when not in use be stowed in conditions in which deterioration is minimised
**	e)	be readily accessible
**	f)	be of a type, size and capacity suitable and adequate for the intended use and size of the boat.
**	2.04.2	Heavy items shall be permanently installed or securely fastened
S	ECTION 3	- STRUCTURAL FEATURES, STABILITY, FIXED EQUIPMENT
	3.01	A boat shall be/have: Strength of Build and Rig
**	3.01.1	Properly rigged, fully seaworthy and shall meet the OSR
**	3.01.2	Equipped with shrouds and at least one forestay that shall remain connected to
		the mast and the boat while racing (not applicable to boats with free-standing masts)
**	3.01.3	The forestay referenced above shall be sized and connected in a way that
		ensures it is capable of withstanding the full sailing loads independent of any
		headsail luff load capacity
	3.02	Watertight and Structural Integrity of a Boat
**	3.02.1	Essentially watertight and all openings shall be capable of being immediately
		secured. Centreboard, daggerboard trunks and the like shall not open into the interior of a hull except via a watertight maintenance hatch with the opening
		entirely above the Waterline
Mo0,1,2,3	3.02.2	Effective 1 January 2022: Structural Inspection - Consult the owner's manual
///-		for any instructions for keel bolt checking and re-tightening. The following
		inspection to be conducted by a qualified person externally with the boat out of
		the water. Check that there are no visible stress cracks particularly around the
		keel, hull/keel attachment, hull appendages and other stress points, inside the
		hull, backing plates, bolting arrangements and keel floors. (See Appendix L -
Mo0,1,2,3	3.02.3	Model Keel and Rudder Inspection Procedure) Effective 1 January 2022: Evidence of a structural inspection in accordance
1100,1,2,5	5.02.5	with 3.02.2 within 24 months before the start of the race or after a grounding
		whichever is the later
Mo0,1,2,3	3.02.4	Effective 1 January 2022: Inspection after Grounding – an appropriately
		qualified person shall conduct an internal and external inspection after each
		unintentional grounding
	3.03	Hull Construction Standards (Scantlings)
Mo0,1,2	3.03.1	If a monohull with a Primary Launch after 2009
Mo0,1,2	a)	less than 24 m (78'-9") LH shall: be designed, built and maintained in accordance with the requirements of ISO
	· ·	12215 Category A
	ii	have a World Sailing / ISAF building plan review certificate issued from a
		notified body recognized by World Sailing, unless higher classification has been
		obtained from a Classification Society recognised by World Sailing. World
		Sailing will publish a list of waived plan review certificates.
Mo0,1,2	b)	24 m (78'-9") LH and greater shall be designed, built and maintained in
		accordance with the requirements of a Classification Society recognized by

Mo0,1,2       c)       have a Builder's Declaration signed and dated by the builder to confirm the boat is built in accordance with the reviewed plans. In cases when a builder no longer exists, a race organizer or class rules may accept a signed statement by a naval architect or other person familiar with the requirements of above in lieu of the Builder's Declaration, and         Mo0,1,2       d)       have an additional World Sailing/ISAF certificate of building plan review in accordance with a) or b) and c) above for any significant repair of modification to the huil, deck, coachroof, keel or appendages.         Mo4,1,2       3.03.2       A monohull with Primary Launch between 1987 and 2010, and all multihulls, shall have been designed, built, maintained, modified or repaired in accordance with the requirements of.         Mo0,1,2       a)       OSR 3.03.1, or         Mo0,1,2       b)       the ABS Guide for Building and Classing Offshore Yachts and have on board ether an ABS coulde, or         MoMu0,1,2       c)       the CR cerceational Craft Directive for Category A having obtained the CE mark, or         MoMu0,1,2       d)       ISO 12215 Category A, with written statements signed by the designer and builder confirming that they have respectively designed and built the boat in accordance with the ISO standard, and         MoMu0,1,2       e)       have written statements or approvals in accordance with a, or b) or c) and d) above for all significant repairs or modifications to the huil, deck, coach roof, keel or appendages, on board, except         MoMu0,1,2       f)       that a race orgaincre urles signed stat			World Coiling
boat is built in accordance with the reviewed plans. In cases when a builder no forger exits, a race organizer or class rules may accept a gined statement by a naval architect or other person familiar with the requirements of above in lieu of the Builder's Declaration, andMo0,1,2d)have an additional World Salling/ISAF certificate of building plan review in accordance with a) or b) and c) above for any significant repair of modification to the huil, deck, coachroof, keel or appendages.MoMu0,1,23.3.2A monohuli with Primary Launch between 1987 and 2010, and all multihulis, shall have been designed, built, maintained, modified or repaired in accordance with the requirements of: 0.05 R3.3.0.1, orMo0,1,2a)OSR 3.0.3.1, orMo0,1,2b)the ABS Guide for Building and Classing Offshore Yachts and have on board either an ABS certificate of plan approval, or written statements signed by the designer and builder confirming that they have respectively designed and built the EC Recreational Craft Directive for Category A having obtained the CE mark, orMoMu0,1,2d)ISO 12215 Category A, with written statements signed by the designer and builder confirming that they have respectively designed and built the boat in accordance with the SO standard, and accordance with the SO standard, and builder confirming that they have respectively designed and built beat in accordance with the SO standard, and builder confirming that they have respectively designed and built the boat in accordance with the SO standard, and builder confirming that they have respectively designed and built the boat in accordance with the SO 12217-2* with the standard in a board, exceptMoMu0,1,2f)that arce corganizer or class rules may accept, when that descr	Mo() 1 2	C)	
Image: InstantImage: Image: Image	1100,1,2	C)	
<ul> <li>a naval architect or other person familiar with the requirements of above in lieu of the Builder's Declaration, and</li> <li>Mo0,1,2</li> <li>d) have an additional World Sailing/ISAF certificate of building plan review in accordance with a) or b) and c) above for any significant repair of modification to the huil, deck, coachroot, keel or appendages.</li> <li>MoMu0,1,2</li> <li>a) OSR 3.03.1, or</li> <li>Mo0,1,2</li> <li>b) the ABS Guide for Building and Classing Offshore Yachts and have on board either an ABS certificate of plan approval, or written statements signed by the designer, and builder confirming that they have respectively designed and built the boat in accordance with the ABS Guide, or</li> <li>MoMu0,1,2</li> <li>c) the CR Secretational Craft Directive for Category A having obtained the CE mark, or</li> <li>MoMu0,1,2</li> <li>d) ISO 12215 Category A, with written statements signed by the designer and builder confirming that they have respectively designed and built the boat in accordance with the ISO standard, and</li> <li>MoMu0,1,2</li> <li>e) have written statements or approvals in accordance with a), or b) or c) and d) above for all significant repairs or modifications to the hull, deck, coach roof, keel or appendages, on board, except</li> <li>MoMu0,1,2</li> <li>f) that a race organizer or class rules may accept, when that described in a), b), c), d) or e) above is not available, the signed statement by a naval architect or other person familiar with the standards listed above that be boat fulfils these requirements</li> <li>3.04.1</li> <li>Able to demonstrate compliance with ISO 12217-2* design category A or higher, either by EC Recreational Craft Directive certification having obtained the CE mark or the designer's declaration</li> <li>Mo0,1,2,3</li> <li>3.04.1</li> <li>Able to demonstrate compliance with ISO 12217-2* design category A or higher, either by EC Recreational Craft Directive certification hav</li></ul>			
Mo0,1,2of the Builder's Declaration, and have an additional World Saling/ISAF certificate of building plan review in accordance with a) or b) and c) above for any significant repair of modification to the hull, deck, coachroof, keel or appendages.MoMu0,1,23.03.2A monohuli with Primary Launch between 1987 and 2010, and all multihulls, shall have been designed, built, maintained, modified or repaired in accordance with the requirements of:Mo0,1,2a)OSR 3.03.1, orMo0,1,2b)the ABS Guide for Building and Classing Offshore Yachts and have on board either an ABS certificate of plan approval, or written statements signed by the designer and builder confirming that they have respectively designed and built the boat in accordance with the ABS (culde, orMoMu0,1,2c)the CR creational Craft Directive for Category A having obtained the CE mark, orMoMu0,1,2e)ISO 12215 Category A, with written statements signed by the designer and builder confirming that they have respectively designed and built the boat in accordance with the ISO standard, andMoMu0,1,2f)f)that a race organizer or class rules may accept, when that described in a), b), c, 0, d) or a) above for all significant repairs or modifications to the hull, deck, coach roof, keel or appendages, on board, exceptMoMu0,1,2f)that a race organizer or class rules may accept, when that described in a), b), c, 0, d) or e) above is not available, the signed statement by a naval architect or other person familiar with the standards listed above that the boat fulfils these requirementsMo0,1,23.04.1Able to demonstrate compliance with ISO 12217-2* design category A or higher, either by EC Recreational Cr			
Mo0,1,2       d)       have an additional World Salling/ISAF certificate of building plan review in accordance with a) or b) and c) above for any significant repair of modification to the hull, deck, coachroof, keel or appendages.         MoMu0,1,2       3.0.2. A monchull with Primary Launch between 1987 and 2010, and all multihulls, shall have been designed, built, maintained, modified or repaired in accordance with the requirements of:         Mo0,1,2       a)       OSR 3.03.1, or         Mo0,1,2       b)       the ABS Guide for Building and Classing Offshore Yachts and have on board either an ABS certificate of plan approval, or written statements signed by the designer and builder confirming that they have respectively designed and built the boat in accordance with the ABS Guide, or         MoMu0,1,2       d)       ISO 12215 Category A, with written statements signed by the designer and builder confirming that they have respectively designed and built the boat in accordance with the ISO standard, and have written statements or approvals in accordance with a), or b) or c) and d) above for all significant repairs or modifications to the hull, deck, coach roof, keel or appendages, on board, except         MoMu0,1,2       f)       that area crganizer or class rules may accept, when that described in a), b, c), d) or c) above is not avialable, the signed statement by anaval architect or other person familiar with the standards listed above that the boat fulfils these requirements         3.04       Stability - Monohulls         3.04.1       Able to demonstrate compliance with ISO 12217-2* design category A or higher, either by EC Recreational Craft Directive certification having obtained			•
MoMu0,1,2       3.03.2       A monohull with Primary Launch between 1987 and 2010, and all multihulls, shall have been designed, built, maintained, modified or repaired in accordance with the requirements of:         Mo0,1,2       a)       OSR 3.03.1, or         Mo0,1,2       b)       the ABS Guide for Building and Classing Offshore Yachts and have on board either an ABS certificate of plan approval, or written statements signed by the designer and builder confirming that they have respectively designed and built the boat in accordance with the ABS Guide, or         MoMu0,1,2       c)       the CR cerceational Craft Directive for Category A having obtained the CE mark, or         MoMu0,1,2       d)       ISO 12215 Category A, with written statements signed by the designer and builder confirming that they have respectively designed and built the boat in accordance with the ISO Standard, and         MoMu0,1,2       d)       ISO 12215 Category A, with written statements signed by the designer and builder confirming that they have respectively designed and built the boat in accordance with the ISO standard, and         MoMu0,1,2       e)       have written statements or approvals in accordance with a), or b) or c) and d) above for all significant repairs or modifications to the hull, deck, coach roof, keel or appendages, on board, except         MoMu0,1,2       f)       that a race organizer or class rules may accept, when that described in a), b), c), d) or e) above is not available, the signed statement by a aval architect or other person familiar with the standards listed above that the boat fulfis these requirements         Mo0,1,2 <td>Mo0,1,2</td> <td>d)</td> <td>·</td>	Mo0,1,2	d)	·
MoMu0,1,2       3.03.2       A monohull with Primary Launch between 1987 and 2010, and all multihulls, shall have been designed, built, maintained, modified or repaired in accordance with the requirements of:         Mo0,1,2       a)       OSR 3.03.1, or         Mo0,1,2       b)       the ABS Guide for Building and Classing Offshore Yachts and have on board either an ABS certificate of plan approval, or written statements signed by the designer and builder confirming that they have respectively designed and built the boat in accordance with the ABS Guide, or         MoMu0,1,2       c)       the EC Recreational Craft Directive for Category A having obtained the CE mark, or         MoMu0,1,2       d)       ISO 12215 Category A, with written statements signed by the designer and builder confirming that they have respectively designed and built the boat in accordance with the ISO standard, and have or b) or c) and d) above for all significant repairs or modifications to the hull, deck, coach roof, keel or appendages, on board, except         MoMu0,1,2       f)       that a race organizer or class rules may accept, when that described in a), b), c), d) or e) above is not available, the signed statement by a naval architect or or other person familiar with the standards listed above that the boat fulfils these requirements         MoMu0,1,2       3.04       Stability - Monohulls         Mo0,1,2       3.04.1       Able to demonstrate compliance with ISO 12217-2* design category A or higher, either by EC Recreational Craft Directive certification having obtained the CE mark or the designer's declaration         Mo3       3.04.1	, ,	,	
Mo0,1,2       a)       OSR 3.03.1, or         Mo0,1,2       b)       the ABS Guide for Building and Classing Offshore Yachts and have on board either an ABS certificate of plan approval, or written statements signed by the designer and builder confirming that they have respectively designed and built the boat in accordance with the ABS Guide, or         MoMu0,1,2       c)       the EC Recreational Craft Directive for Category A having obtained the CE mark, or         MoMu0,1,2       d)       ISO 12215 Category A, with written statements signed by the designer and builder confirming that they have respectively designed and built the boat in accordance with the ISO standard, and         MoMu0,1,2       e)       have written statements or approvals in accordance with a), or b) or c) and d) above for all significant repairs or modifications to the hull, deck, coach roof, keel or appendages, on board, except         MoMu0,1,2       f)       that arace organizer or class rules may accept, when that described in a), b), c), d) or e) above is not available, the signed statement by a naval architect or other person familiar with the standards listed above that the boat fulfils these requirements         3.04.1       Able to demonstrate compliance with ISO 12217-2* design category A or higher, either by EC Recreational Craft Directive certification having obtained the CE mark or the designer's declaration         Mo3       3.04.1       Able to demonstrate compliance with ISO 12217-2* design category B or higher, either by EC Recreational Craft Directive certification having obtained the CE mark or the designer's declaration         Mo3,1,2,3			
Mo0,1,2       a)       OSR 3.03.1, or         Mo0,1,2       b)       the ABS Guide for Building and Classing Offshore Yachts and have on board either an ABS certificate of plan approval, or written statements signed by the designer and builder confirming that they have respectively designed and built the boat in accordance with the ABS Guide, or         MoMu0,1,2       c)       the EC Recreational Craft Directive for Category A having obtained the CE mark, or         MoMu0,1,2       d)       ISO 12215 Category A, with written statements signed by the designer and builder confirming that they have respectively designed and built the boat in accordance with the ISO standard, and         MoMu0,1,2       e)       have written statements or approvals in accordance with a), or b) or c) and d) above for all significant repairs or modifications to the hull, deck, coach roof, keel or appendages, on board, except         MoMu0,1,2       f)       that a race organizer or class rules may accept, when that described in a), b), c), d) or e) above is not available, the signed statement by a naval architect or other person familiar with the standards listed above that the boat fulfils these requirements         3.04       Stability - Monohulls         Mo3       3.04.1       Able to demonstrate compliance with ISO 12217-2* design category A or higher, either by EC Recreational Craft Directive certification having obtained the CE mark or the designer's declaration         Mo3,1,2,3       a.04.1       Able to demonstrate compliance with 1SO 12217-2* design category B or higher, either by EC Recreational Craft Directive certification having obta	MoMu0,1,2	3.03.2	A monohull with Primary Launch between 1987 and 2010, and all multihulls,
M00,1,2       a)       OSR 3.03.1, or         M00,1,2       b)       the ABS Guide for Building and Classing Offshore Yachts and have on board either an ABS certificate of plan approval, or written statements signed by the designer and builder confirming that they have respectively designed and built the boat in accordance with the ABS Guide, or         MoMu0,1,2       c)       the EC Recreational Craft Directive for Category A having obtained the CE mark, or         MoMu0,1,2       d)       ISO 12215 Category A, with written statements signed by the designer and builder confirming that they have respectively designed and built the boat in accordance with the ISO standard, and         MoMu0,1,2       e)       have written statements or approvals in accordance with a), or b) or c) and d) above for all significant repairs or modifications to the hull, deck, coach roof, keel or appendages, on board, except         MoMu0,1,2       f)       that a race organizer or class rules may accept, when that described in a), b), c), d) or e) above is not available, the signed statement by a naval architect or other person familiar with the standards listed above that the boat fulfils these requirements         3.04.1       Able to demonstrate compliance with ISO 12217-2* design category A or higher, either by EC Recreational Craft Directive certification having obtained the CE mark or the designer's declaration         Mo3       3.04.1       Able to demonstrate compliance with 3.04.1 cannot be demonstrated, able to demonstrate either:         Mo0,1,2,3       3.04.2       Where compliance in accordance with 3.04.1 cannot be demonstrated, abl			shall have been designed, built, maintained, modified or repaired in accordance
Mo0,1,2       b)       the ABS Guide for Building and Classing Offshore Yachts and have on board either an ABS certificate of plan approval, or written statements signed by the designer and builder confirming that they have respectively designed and built the boat in accordance with the ABS Guide, or         MoMu0,1,2       c)       the EC Recreational Craft Directive for Category A having obtained the CE mark, or         MoMu0,1,2       d)       ISO 12215 Category A, with written statements signed by the designer and builder confirming that they have respectively designed and built the boat in accordance with the ISO standard, and accordance with a), or b) or c) and d) above for all significant repairs or modifications to the hull, deck, coach roof, keel or appendages, on board, except         MoMu0,1,2       f)       that a race organizer or class rules may accept, when that described in a), b), c), d) or e) above is not available, the signed statement by a naval architect or other person familiar with the standards listed above that the boat fulfils these requirements         3.04.1       Stability - Monohulls         Mo3       3.04.1       Stability - Monohulls         Mo3,1,2,3       3.04.2       Stability - Monohulls         Mo0,1,2,3       a STIX value not less than 32; and       a STIX value not less than 33; and         Mo0,1,2       a) i       a STIX value not less than 23; and       a STIX value not less than 130 - 0.002*m, but always >= 95°, (where *m" is the mass of the boat in the minimum op			•
either an ABS certificate of plan approval, or written statements signed by the designer and builder confirming that they have respectively designed and built the boat in accordance with the ABS Guide, orMoMu0,1,2c)the EC Recreational Craft Directive for Category A having obtained the CE mark, orMoMu0,1,2d)ISO 12215 Category A, with written statements signed by the designer and builder confirming that they have respectively designed and built the boat in accordance with the ISO standard, andMoMu0,1,2e)have written statements or approvals in accordance with the iSO standard, andMoMu0,1,2f)that a race organizer or class rules may accept, when that described in a), b), c), d) or e) above is not available, the signed statement by a naval architect or other preson familiar with the standards listed above that the boat fulfils these requirementsMo0,1,2f)that a race organizer or class rules may accept, when that described in a), b), c), d) or e) above is not available, the signed statement by a naval architect or other preson familiar with the standards listed above that the boat fulfils these requirementsMo0,1,23.04.1Able to demonstrate compliance with ISO 12217-2* design category A or higher, either by EC Recreational Craft Directive certification having obtained the CE mark or the designer's declarationMo33.04.1Able to demonstrate compliance with ISO 12217-2* design category B or higher, either by EC Recreational Craft Directive certification having obtained the CE mark or the designer's declarationMo0,1,2,33.04.2a.31X value not less than 32; and Mo0,1,2Mo0,1,2iia TTX value not less than 32; and Mo0,1,2 <t< td=""><td></td><td></td><td></td></t<>			
MoMu0,1,2       c)       the EC Recreational Craft Directive for Category A having obtained the CE mark, or         MoMu0,1,2       d)       ISO 12215 Category A, with written statements signed by the designer and builder confirming that they have respectively designed and built the boat in accordance with the ISO standard, and         MoMu0,1,2       e)       have written statements or approvals in accordance with a), or b) or c) and d) above for all significant repairs or modifications to the hull, deck, coach roof, keel or appendages, on board, except         MoMu0,1,2       f)       that a cace organizer or class rules may accept, when that described in a), b), c), d) or e) above is not available, the signed statement by a naval architect or other person familiar with the standards listed above that the boat fulfils these requirements         3.04       Stability - Monohulls         Mo3       3.04.1       Able to demonstrate compliance with ISO 12217-2* design category A or higher, either by EC Recreational Craft Directive certification having obtained the CE mark or the designer's declaration         Mo3       3.04.1       Able to demonstrate compliance with ISO 12217-2* design category B or higher, either by EC Recreational Craft Directive certification having obtained the CE mark or the designer's declaration         Mo0,1,2,3       3.04.2       Where compliance in accordance with 3.04.1 cannot be demonstrate, able to demonstrate certification having obtained the CE mark or the designer's declaration         Mo0,1,2,3       ii a STIX value not less than 32; and       Mo0,1.2       ii a STIX value not less than	Mo0,1,2	b)	
MoMu0,1,2c)the boat in accordance with the ABS Guide, or the EC Recreational Craft Directive for Category A having obtained the CE mark, orMoMu0,1,2d)ISO 12215 Category A, with written statements signed by the designer and builder confirming that they have respectively designed and built the boat in accordance with the ISO standard, andMoMu0,1,2e)have written statements or approvals in accordance with a), or b) or c) and d) above for all significant repairs or modifications to the hull, deck, coach roof, keel or appendages, on board, exceptMoMu0,1,2f)that a race organizer or class rules may accept, when that described in a), b), c), d) or e) above is not available, the signed statement by anaval architect or other person familiar with the standards listed above that the boat fulfils these requirements3.04Stability - MonohullsMo33.04.1Able to demonstrate compliance with ISO 12217-2* design category A or higher, either by EC Recreational Craft Directive certification having obtained the CE mark or the designer's declarationMo0,1,2,33.04.2Where compliance in accordance with ISO 12217-2* design category B or higher, either by EC Recreational Craft Directive certification having obtained the CE mark or the designer's declarationMo0,1,2,33.04.2Where compliance in accordance with 3.04.1 cannot be demonstrated, able to demonstrate either:Mo0,1,2a) ia STIX value not less than 32; and iiiMo0,1,2iiia minimum righting energy m*AGZ>172000 (where AGZ is the positive area under the righting lever curve in the minimum operating condition, expressed in kg metre degrees from upright to AVS); orMo3			
MoMu0,1,2       C)       the EC Recreational Craft Directive for Category A having obtained the CE mark, or         MoMu0,1,2       d)       ISO 12215 Category A, with written statements signed by the designer and builder confirming that they have respectively designed and built the boat in accordance with the ISO standard, and         MoMu0,1,2       e)       have written statements or approvals in accordance with a), or b) or c) and d) above for all significant repairs or modifications to the hull, deck, coach roof, keel or appendages, on board, except         MoMu0,1,2       f)       that ace organizer or class rules may accept, when that described in a), b), c), d) or e) above is not available, the signed statement by a naval architect or other person familiar with the standards listed above that the boat fulfils these requirements         3.04       Stability - Monohulls         Mo3       3.04.1       Able to demonstrate compliance with ISO 12217-2* design category A or higher, either by EC Recreational Craft Directive certification having obtained the CE mark or the designer's declaration         Mo3       3.04.1       Able to demonstrate compliance with ISO 12217-2* design category B or higher, either by EC Recreational Craft Directive certification having obtained the CE mark or the designer's declaration         Mo0,1,2       a) i       a STIX value not less than 32; and         Mo0,1,2       a) i       a STIX value not less than 32; and         Mo0,1,2       ii       a STIX value not less than 23; and         Mo0,1,2       ii       <			
MoMu0,1,2       d)       ISO 12215 Category A, with written statements signed by the designer and builder confirming that they have respectively designed and built the boat in accordance with the ISO standard, and have written statements or approvals in accordance with a), or b) or c) and d) above for all significant repairs or modifications to the hull, deck, coach roof, keel or appendages, on board, except         MoMu0,1,2       f)       that a race organizer or class rules may accept, when that described in a), b), c), d) or e) above is not available, the signed statement by a naval architect or other person familiar with the standards listed above that the boat fulfils these requirements         3.04       Stability - Monohulls         Mo3       3.04.1       Able to demonstrate compliance with ISO 12217-2* design category A or higher, either by EC Recreational Craft Directive certification having obtained the CE mark or the designer's declaration         Mo3       3.04.1       Able to demonstrate compliance with ISO 12217-2* design category B or higher, either by EC Recreational Craft Directive certification having obtained the CE mark or the designer's declaration         Mo0,1,2,3       3.04.2       Where compliance in accordance with 3.04.1 cannot be demonstrated, able to demonstrate either:         Mo0,1,2       a) i       a STLX value not less than 32; and         Mo0,1,2       ii       AVS not less than 130 - 0.002*m, but always >= 100°, (where "m" is the mass of the boat in the minimum operating condition, expressed in kg metre degrees from upright to AVS); or         Mo3,1,2       a) i       a STLX value not less		c)	•
MoMu0,1,2       d)       ISO 12215 Category A, with written statements signed by the designer and builder confirming that they have respectively designed and built the boat in accordance with the ISO standard, and         MoMu0,1,2       e)       have written statements or approvals in accordance with a), or b) or c) and d) above for all significant repairs or modifications to the hull, deck, coach roof, keel or appendages, on board, except         MoMu0,1,2       f)       that a race organizer or class rules may accept, when that described in a), b), c), d) or e) above is not available, the signed statement by a naval architect or other person familiar with the standards listed above that the boat fulfils these requirements         3.04       Stability - Monohulis         3.04.1       Able to demonstrate compliance with ISO 12217-2* design category A or higher, either by EC Recreational Craft Directive certification having obtained the CE mark or the designer's declaration         Mo3       3.04.1       Able to demonstrate compliance with ISO 12217-2* design category B or higher, either by EC Recreational Craft Directive certification having obtained the CE mark or the designer's declaration         Mo0,1,2,3       3.04.2       Where compliance in accordance with 3.04.1 cannot be demonstrate, able to demonstrate ither:         Mo0,1,2       a) i       a STIX value not less than 32; and         Mo0,1,2       ii       AVS not less than 130 - 0.002*m, but always >= 100°, (where "m" is the mass of the boat in the minimum operating condition, expressed in kg metre degrees from upright to AVS); or         Mo3	1101100,1,2	C)	
MoMu0,1,2builder confirming that they have respectively designed and built the boat in accordance with the ISO standard, andMoMu0,1,2e)have written statements or approvals in accordance with a), or b) or c) and d) above for all significant repairs or modifications to the hull, deck, coach roof, keel or appendages, on board, exceptMoMu0,1,2f)that a race organizer or class rules may accept, when that described in a), b), c), d) or e) above is not available, the signed statement by a naval architect or other person familiar with the standards listed above that the boat fulfils these requirements <b>3.04Stability - Monohulls</b> Mo0,1,23.04.1Able to demonstrate compliance with ISO 12217-2* design category A or higher, either by EC Recreational Craft Directive certification having obtained the CE mark or the designer's declarationMo33.04.1Able to demonstrate compliance with ISO 12217-2* design category B or higher, either by EC Recreational Craft Directive certification having obtained the CE mark or the designer's declarationMo0,1,2,33.04.2Where compliance in accordance with 3.04.1 cannot be demonstrated, able to demonstrate either:Mo0,1,2a) i a STIX value not less than 32; and ii AVS not less than 130 - 0.002*m, but always >= 100°, (where *m" is the mass of the boat in the minimum operating condition, expressed in kg metre degrees from upright to AVS); orMo3a) i a STIX value not less than 23; and ii AVS not less than 130 - 0.005*m, but always >= 95°, (where *m" is the mass of the boat in the minimum operating condition, expressed in kg metre degrees from upright to AVS); orMo3ii a minimum righting energy not less than m*AGZ>57000 (wh	ΜοΜμΩ 1 2	d)	1
MoMu0,1,2accordance with the ISO standard, and have written statements or approvals in accordance with a), or b) or c) and d) above for all significant repairs or modifications to the hull, deck, coach roof, keel or appendages, on board, exceptMoMu0,1,2f)that a race organizer or class rules may accept, when that described in a), b), c), d) or e) above is not available, the signed statement by a naval architect or other person familiar with the standards listed above that the boat fulfils these requirementsMo0,1,23.04Stability - MonohullsMo33.04.1Able to demonstrate compliance with ISO 12217-2* design category A or higher, either by EC Recreational Craft Directive certification having obtained the CE mark or the designer's declarationMo33.04.1Able to demonstrate compliance with ISO 12217-2* design category B or higher, either by EC Recreational Craft Directive certification having obtained the CE mark or the designer's declarationMo0,1,2,33.04.2Where compliance in accordance with 3.04.1 cannot be demonstrated, able to demonstrate either:Mo0,1,2a) ia STIX value not less than 32; and Mo0,1,2Mo0,1,2iiA St less than 130 - 0.002*m, but always >= 100°, (where "m" is the mass of the boat in the minimum operating condition, expressed in kg metre degrees from upright to AVS); orMo3iia STIX value not less than 23; and ii d minimum righting energy m*AGZ>172000 (where AGZ is the positive area under the righting lever curve in the minimum operating condition, expressed in kg metre degrees from upright to AVS); orMo3iia STIX value not less than 23; and ii d Son teless than 130 - 0.005*m, but always >= 95°, (where	1101100,1,2	u)	
MoMu0,1,2e)have written statements or approvals in accordance with a), or b) or c) and d) above for all significant repairs or modifications to the hull, deck, coach roof, keel or appendages, on board, exceptMoMu0,1,2f)that a race organizer or class rules may accept, when that described in a), b), c.), d) or e) above is not available, the signed statement by a naval architect or other person familiar with the standards listed above that the boat fulfilis these requirementsMo0,1,23.04.1Stability - MonohullsMo33.04.1Able to demonstrate compliance with ISO 12217-2* design category A or higher, either by EC Recreational Craft Directive certification having obtained the CE mark or the designer's declarationMo33.04.1Able to demonstrate compliance with ISO 12217-2* design category B or higher, either by EC Recreational Craft Directive certification having obtained the CE mark or the designer's declarationMo0,1,2,33.04.2Where compliance in accordance with 3.04.1 cannot be demonstrated, able to demonstrate either:Mo0,1,2a) ia STIX value not less than 32; and Mo0,1,2Mo0,1,2iia minimum righting energy m*AGZ>172000 (where AGZ is the positive area under the righting lever curve in the minimum operating condition, expressed in kg metre degrees from upright to AVS); orMo3a) ia STIX value not less than 23; and ii AVS not less than 130 - 0.002*m, but always >= 95°, (where "m" is the mass of the boat in the minimum operating condition as defined by ISO 12217-2); andMo3iia STIX value not less than 23; and ii AVS not less than 130 - 0.005*m, but always >= 95°, (where "m" is the mass of the boat in the minimum			
MoMu0,1,2f)keel or appendages, on board, except that a race organizer or class rules may accept, when that described in a), b), c), d) or e) above is not available, the signed statement by a naval architect or other person familiar with the standards listed above that the boat fulfils these requirementsMo0,1,23.04.1Able to demonstrate compliance with ISO 12217-2* design category A or higher, either by EC Recreational Craft Directive certification having obtained the CE mark or the designer's declarationMo33.04.1Able to demonstrate compliance with ISO 12217-2* design category B or higher, either by EC Recreational Craft Directive certification having obtained the CE mark or the designer's declarationMo0,1,2,3* The latest effective version of ISO 12217-2* should be used unless the boat was already designed to a previous versionMo0,1,2,33.04.2Where compliance in accordance with 3.04.1 cannot be demonstrated, able to demonstrate either:Mo0,1,2a) ia STIX value not less than 32; and ii AVS not less than 130 - 0.002*m, but always >= 100°, (where "m" is the mass of the boat in the minimum operating condition as defined by ISO 12217-2); andMo3a) ia STIX value not less than 23; and ii AVS not less than 130 - 0.005*m, but always >= 95°, (where "m" is the mass of the boat in the minimum operating condition, expressed in kg metre degrees from upright to AVS); orMo3a) ia STIX value not less than 23; and ii AVS not less than 130 - 0.005*m, but always >= 95°, (where "m" is the mass of the boat in the minimum operating condition, expressed in kg metre degrees from upright to AVS); orMo3a) ia STIX value not less than 23; and iii <b< td=""><td>MoMu0,1,2</td><td>e)</td><td>•</td></b<>	MoMu0,1,2	e)	•
MoMu0,1,2f)that a race organizer or class rules may accept, when that described in a), b), c), d) or e) above is not available, the signed statement by a naval architect or other person familiar with the standards listed above that the boat fulfils these requirementsMo0,1,23.04Stability - MonohullsMo33.04.1Able to demonstrate compliance with ISO 12217-2* design category A or higher, either by EC Recreational Craft Directive certification having obtained the CE mark or the designer's declarationMo33.04.1Able to demonstrate compliance with ISO 12217-2* design category B or higher, either by EC Recreational Craft Directive certification having obtained the CE mark or the designer's declaration * The latest effective version of ISO 12217-2 should be used unless the boat was already designed to a previous versionMo0,1,2,33.04.2Where compliance in accordance with 3.04.1 cannot be demonstrated, able to demonstrate either:Mo0,1,2a) ia STIX value not less than 32; and iiMo0,1,2iiAVS not less than 130 - 0.002*m, but always >= 100°, (where "m" is the mass of the boat in the minimum operating condition as defined by ISO 12217-2); andMo3a) ia STIX value not less than 23; and iiiMo3iia STIX value not less than 23; and iiiMo3iiia minimum righting energy m*AGZ>172000 (where AGZ is the positive area under the righting lever curve in the minimum operating condition, expressed in kg metre degrees from upright to AVS); orMo3iiia minimum righting energy not less than m*AGZ>57000 (where AGZ is the positive area under the righting lever curve in the minimum operating condi			above for all significant repairs or modifications to the hull, deck, coach roof,
<ul> <li>C), d) or e) above is not available, the signed statement by a naval architect or other person familiar with the standards listed above that the boat fulfils these requirements</li> <li><b>3.04 Stability - Monohulls</b></li> <li>Mo0,1,2</li> <li>3.04.1 Able to demonstrate compliance with ISO 12217-2* design category A or higher, either by EC Recreational Craft Directive certification having obtained the CE mark or the designer's declaration</li> <li>Mo3</li> <li>3.04.1 Able to demonstrate compliance with ISO 12217-2* design category B or higher, either by EC Recreational Craft Directive certification having obtained the CE mark or the designer's declaration</li> <li>Mo0,1,2,3</li> <li>Mo0,1,2,3</li> <li>3.04.2 Where compliance with 3.04.1 cannot be used unless the boat was already designed to a previous version</li> <li>Mo0,1,2</li> <li>a) i</li> <li>a STIX value not less than 32; and</li> <li>Mo0,1,2</li> <li>ii AVS not less than 130 - 0.002*m, but always &gt;= 100°, (where "m" is the mass of the boat in the minimum operating condition as defined by ISO 12217-2); and</li> <li>mo0,1,2</li> <li>iii a STIX value not less than 23; and</li> <li>Mo3</li> <li>a) i</li> <li>a STIX value not less than 23; and</li> <li>iii AVS not less than 130 - 0.005*m, but always &gt;= 95°, (where "m" is the mass of the boat in the minimum operating condition, expressed in kg metre degrees from upright to AVS); or</li> <li>Mo3</li> <li>a) i</li> <li>a STIX value not less than 23; and</li> <li>iii AVS not less than 130 - 0.005*m, but always &gt;= 95°, (where "m" is the mass of the boat in the minimum operating condition as defined by ISO 12217-2); and</li> <li>a minimum righting energy not less than m*AGZ&gt;57000 (where AGZ is the positive area under the righting lever curve in the minimum operating condition, expressed in kg metre degrees from upright to AVS); or</li> <li>Mo3</li> <li>b) Stability Index in ORC Rating System of not l</li></ul>			keel or appendages, on board, except
Mo0,1,2Stability - MonohulsMo0,1,23.04.1Stability - MonohulsMo33.04.1Able to demonstrate compliance with ISO 12217-2* design category A or higher, either by EC Recreational Craft Directive certification having obtained the CE mark or the designer's declarationMo33.04.1Able to demonstrate compliance with ISO 12217-2* design category B or higher, either by EC Recreational Craft Directive certification having obtained the CE mark or the designer's declarationMo33.04.1Able to demonstrate compliance with ISO 12217-2* design category B or higher, either by EC Recreational Craft Directive certification having obtained the CE mark or the designer's declaration * The latest effective version of ISO 12217-2 should be used unless the boat was already designed to a previous versionMo0,1,2,33.04.2Where compliance in accordance with 3.04.1 cannot be demonstrated, able to demonstrate either:Mo0,1,2a) ia STIX value not less than 32; and ii AVS not less than 130 - 0.002*m, but always >= 100°, (where "m" is the mass of the boat in the minimum operating condition as defined by ISO 12217-2); andMo3a) ia STIX value not less than 23; and iii a a minimum righting energy m*AGZ>172000 (where AGZ is the positive area under the righting lever curve in the minimum operating condition, expressed in the means of the boat in the minimum operating condition as defined by ISO 12217-2); andMo3a) ia STIX value not less than 23; and iii AVS not less than 130 - 0.005*m, but always >= 95°, (where "m" is the mass of the boat in the minimum operating condition as defined by ISO 12217-2); andMo3iiia minimum righting energy not less th	MoMu0,1,2	f)	
requirements3.04Stability - Monohulls3.04.1Able to demonstrate compliance with ISO 12217-2* design category A or higher, either by EC Recreational Craft Directive certification having obtained the CE mark or the designer's declarationMo33.04.1Able to demonstrate compliance with ISO 12217-2* design category B or higher, either by EC Recreational Craft Directive certification having obtained the CE mark or the designer's declarationMo0,1,2,33.04.1Able to demonstrate compliance with ISO 12217-2* design category B or higher, either by EC Recreational Craft Directive certification having obtained the CE mark or the designer's declarationMo0,1,2,33.04.2Where compliance in accordance with 3.04.1 cannot be demonstrated, able to demonstrate either:Mo0,1,2a) ia STIX value not less than 32; andMo0,1,2iiAVS not less than 130 - 0.002*m, but always >= 100°, (where "m" is the mass of the boat in the minimum operating condition as defined by ISO 12217-2); andMo0,1,2iiia minimum righting energy m*AGZ>172000 (where AGZ is the positive area under the righting lever curve in the minimum operating condition, expressed in kg metre degrees from upright to AVS); orMo3a) ia STIX value not less than 23; andMo3iiiAVS not less than 130 - 0.005*m, but always >= 95°, (where "m" is the mass of the boat in the minimum operating condition as defined by ISO 12217-2); andMo3iiia minimum righting energy not less than m*AGZ>57000 (where AGZ is the positive area under the righting lever curve in the minimum operating condition, expressed in kg metre degrees from upright to AVS); orMo3<			
3.04Stability - MonohullsMo0,1,23.04.1Able to demonstrate compliance with ISO 12217-2* design category A or higher, either by EC Recreational Craft Directive certification having obtained the CE mark or the designer's declarationMo33.04.1Able to demonstrate compliance with ISO 12217-2* design category B or higher, either by EC Recreational Craft Directive certification having obtained the CE mark or the designer's declarationMo0,1,2,33.04.1Able to demonstrate compliance with ISO 12217-2* design category B or higher, either by EC Recreational Craft Directive certification having obtained the CE mark or the designer's declaration * The latest effective version of ISO 12217-2 should be used unless the boat was already designed to a previous versionMo0,1,2,33.04.2Where compliance in accordance with 3.04.1 cannot be demonstrated, able to demonstrate either:Mo0,1,2a) ia STIX value not less than 32; and AVS not less than 130 - 0.002*m, but always >= 100°, (where "m" is the mass of the boat in the minimum operating condition as defined by ISO 12217-2); andMo3a) ia STIX value not less than 23; andMo3a) ia STIX value not less than 23; andMo3,1,2iiia minimum righting energy m*AGZ>172000 (where AGZ is the positive area under the righting lever curve in the minimum operating condition, expressed in kg metre degrees from upright to AVS); orMo3a) ia STIX value not less than 23; andMo3iiAVS not less than 130 - 0.005*m, but always >= 95°, (where "m" is the mass of the boat in the minimum operating condition as defined by ISO 12217-2); andMo3iiia minimu			•
<ul> <li>Mo0,1,2</li> <li>3.04.1 Able to demonstrate compliance with ISO 12217-2* design category A or higher, either by EC Recreational Craft Directive certification having obtained the CE mark or the designer's declaration</li> <li>Mo3</li> <li>3.04.1 Able to demonstrate compliance with ISO 12217-2* design category B or higher, either by EC Recreational Craft Directive certification having obtained the CE mark or the designer's declaration</li> <li>Mo0,1,2,3</li> <li>Mo0,1,2,3</li> <li>3.04.2 Where compliance in accordance with 3.04.1 cannot be demonstrated, able to demonstrate either:</li> <li>Mo0,1,2</li> <li>a) i a STIX value not less than 32; and</li> <li>Mo0,1,2</li> <li>ii AVS not less than 130 - 0.002*m, but always &gt;= 100°, (where "m" is the mass of the boat in the minimum operating condition as defined by ISO 12217-2); and</li> <li>mo0,1,2</li> <li>iii a minimum righting energy m*AGZ&gt;172000 (where AGZ is the positive area under the righting lever curve in the minimum operating condition, expressed in kg metre degrees from upright to AVS); or</li> <li>Mo3</li> <li>iii a minimum righting energy not less than m*AGZ&gt;57000 (where AGZ is the positive area under the righting lever curve in the minimum operating condition as defined by ISO 12217-2); and</li> <li>Mo3</li> <li>iii a minimum righting energy not less than m*AGZ&gt;57000 (where AGZ is the positive area under the righting lever curve in the minimum operating condition, expressed in kg metre degrees from upright to AVS); or</li> <li>Mo3</li> <li>iii a minimum righting energy not less than m*AGZ&gt;57000 (where AGZ is the positive area under the righting lever curve in the minimum operating condition, expressed in kg metre degrees from upright to AVS); or</li> <li>Mo3</li> <li>iii a minimum righting energy not less than 120; or</li> <li>Mo4</li> <li>b) Stability Index in ORC Rating System of not less than 120; or</li> </ul>		2.04	•
Mo3higher, either by EC Recreational Craft Directive certification having obtained the CE mark or the designer's declarationMo33.04.1Able to demonstrate compliance with ISO 12217-2* design category B or higher, either by EC Recreational Craft Directive certification having obtained the CE mark or the designer's declarationMo0,1,2,3* The latest effective version of ISO 12217-2 should be used unless the boat was already designed to a previous versionMo0,1,2,33.04.2Where compliance in accordance with 3.04.1 cannot be demonstrated, able to demonstrate either:Mo0,1,2a) ia STIX value not less than 32; and AVS not less than 130 - 0.002*m, but always >= 100°, (where "m" is the mass of the boat in the minimum operating condition as defined by ISO 12217-2); andMo0,1,2iia minimum righting energy m*AGZ>172000 (where AGZ is the positive area under the righting lever curve in the minimum operating condition, expressed in kg metre degrees from upright to AVS); orMo3a) ia STIX value not less than 23; andMo3iia VS not less than 130 - 0.005*m, but always >= 95°, (where "m" is the mass of the boat in the minimum operating condition as defined by ISO 12217-2); andMo3a) ia STIX value not less than 23; andMo3iiia minimum righting energy not less than m*AGZ>57000 (where AGZ is the positive area under the righting lever curve in the minimum operating condition, expressed in kg metre degrees from upright to AVS); orMo3bia STIX value not less than 0.005*m, but always >= 95°, (where "m" is the mass of the boat in the minimum operating condition as defined by ISO 12217-2); andMo3b	Mo() 1 2		•
Mo33.04.1Able to demonstrate compliance with ISO 12217-2* design category B or higher, either by EC Recreational Craft Directive certification having obtained the CE mark or the designer's declarationMo0,1,2,3Mo0,1,2,3Mo0,1,2,33.04.2Mo0,1,2,33.04.2Where compliance in accordance with 3.04.1 cannot be demonstrated, able to demonstrate either:Mo0,1,2a) ia STIX value not less than 32; andMo0,1,2iiAVS not less than 130 - 0.002*m, but always >= 100°, (where "m" is the mass of the boat in the minimum operating condition as defined by ISO 12217-2); andMo0,1,2iiia minimum righting energy m*AGZ>172000 (where AGZ is the positive area under the righting lever curve in the minimum operating condition, expressed in kg metre degrees from upright to AVS); orMo3a) ia STIX value not less than 130 - 0.005*m, but always >= 95°, (where "m" is the mass of the boat in the minimum operating condition as defined by ISO 12217-2); andMo3a) ia STIX value not less than 23; andMo3iiiAVS not less than 130 - 0.005*m, but always >= 95°, (where "m" is the mass of the boat in the minimum operating condition as defined by ISO 12217-2); andMo3iiia minimum righting energy not less than m*AGZ>57000 (where AGZ is the positive area under the righting lever curve in the minimum operating condition, expressed in kg metre degrees from upright to AVS); orMo3iiia STIX value not less than 130 - 0.005*m, but always >= 95°, (where "m" is the mass of the boat in the minimum operating condition as defined by ISO 12217-2);<	1100,1,2	5.0 1.1	
Mo33.04.1Able to demonstrate compliance with ISO 12217-2* design category B or higher, either by EC Recreational Craft Directive certification having obtained the CE mark or the designer's declaration * The latest effective version of ISO 12217-2 should be used unless the boat was already designed to a previous versionMo0,1,2,33.04.2Where compliance in accordance with 3.04.1 cannot be demonstrated, able to demonstrate either:Mo0,1,2a) ia STIX value not less than 32; and Mo0,1,2Mo0,1,2iiAVS not less than 130 - 0.002*m, but always >= 100°, (where "m" is the mass of the boat in the minimum operating condition as defined by ISO 12217-2); andMo0,1,2iiia minimum righting energy m*AGZ>172000 (where AGZ is the positive area under the righting lever curve in the minimum operating condition, expressed in kg metre degrees from upright to AVS); orMo3a) ia STIX value not less than 23; andMo3iiiAVS not less than 130 - 0.005*m, but always >= 95°, (where "m" is the mass of the boat in the minimum operating condition as defined by ISO 12217-2); andMo3a) ia STIX value not less than 23; andMo3iiiAVS not less than 130 - 0.005*m, but always >= 95°, (where "m" is the mass of the boat in the minimum operating condition as defined by ISO 12217-2); andMo3iiia minimum righting energy not less than m*AGZ>57000 (where AGZ is the positive area under the righting lever curve in the minimum operating condition, expressed in kg metre degrees from upright to AVS); orMo3iiia minimum righting energy not less than m*AGZ>57000 (where AGZ is the positive area under the righting lever curve in th			
Mo0,1,2,3the CE mark or the designer's declaration * The latest effective version of ISO 12217-2 should be used unless the boat was already designed to a previous versionMo0,1,2,33.04.2Where compliance in accordance with 3.04.1 cannot be demonstrated, able to demonstrate either:Mo0,1,2a) ia STIX value not less than 32; and AVS not less than 130 - 0.002*m, but always >= 100°, (where "m" is the mass of the boat in the minimum operating condition as defined by ISO 12217-2); andMo0,1,2iia minimum righting energy m*AGZ>172000 (where AGZ is the positive area under the righting lever curve in the minimum operating condition, expressed in kg metre degrees from upright to AVS); orMo3a) ia STIX value not less than 23; andMo3iiAVS not less than 130 - 0.005*m, but always >= 95°, (where "m" is the mass of the boat in the minimum operating condition, expressed in kg metre degrees from upright to AVS); orMo3iiiAVS not less than 130 - 0.005*m, but always >= 95°, (where "m" is the mass of the boat in the minimum operating condition as defined by ISO 12217-2); andMo3iiia minimum righting energy not less than m*AGZ>57000 (where AGZ is the positive area under the righting lever curve in the minimum operating condition, expressed in kg metre degrees from upright to AVS); orMo3b)Stability Index in ORC Rating System of not less than 120; orMo1b)Stability Index in ORC Rating System of not less than 115; or	Mo3	3.04.1	-
<ul> <li>Mo0,1,2,3</li> <li>* The latest effective version of ISO 12217-2 should be used unless the boat was already designed to a previous version</li> <li>Mo0,1,2,3</li> <li>3.04.2</li> <li>Where compliance in accordance with 3.04.1 cannot be demonstrated, able to demonstrate either:</li> <li>Mo0,1,2</li> <li>a) i a STIX value not less than 32; and</li> <li>Mo0,1,2</li> <li>ii AVS not less than 130 - 0.002*m, but always &gt;= 100°, (where "m" is the mass of the boat in the minimum operating condition as defined by ISO 12217-2); and</li> <li>Mo0,1,2</li> <li>iii a minimum righting energy m*AGZ&gt;172000 (where AGZ is the positive area under the righting lever curve in the minimum operating condition, expressed in kg metre degrees from upright to AVS); or</li> <li>Mo3</li> <li>a) i a STIX value not less than 130 - 0.005*m, but always &gt;= 95°, (where "m" is the mass of the boat in the minimum operating condition as defined by ISO 12217-2); and</li> <li>Mo3</li> <li>ii AVS not less than 130 - 0.005*m, but always &gt;= 95°, (where "m" is the mass of the boat in the minimum operating condition as defined by ISO 12217-2); and</li> <li>Mo3</li> <li>iii a minimum righting energy not less than m*AGZ&gt;57000 (where AGZ is the positive area under the righting lever curve in the minimum operating condition, expressed in kg metre degrees from upright to AVS); or</li> <li>Mo0</li> <li>b) Stability Index in ORC Rating System of not less than 120; or</li> </ul>			higher, either by EC Recreational Craft Directive certification having obtained
Mo0,1,2,33.04.2Where compliance in accordance with 3.04.1 cannot be demonstrated, able to demonstrate either:Mo0,1,2a) ia STIX value not less than 32; andMo0,1,2iiAVS not less than 130 - 0.002*m, but always >= 100°, (where "m" is the mass of the boat in the minimum operating condition as defined by ISO 12217-2); andMo0,1,2iiia minimum righting energy m*AGZ>172000 (where AGZ is the positive area under the righting lever curve in the minimum operating condition, expressed in kg metre degrees from upright to AVS); orMo3a) ia STIX value not less than 23; andMo3iiiAVS not less than 130 - 0.005*m, but always >= 95°, (where "m" is the mass of the boat in the minimum operating condition as defined by ISO 12217-2); andMo3iiia STIX value not less than 23; andMo3iiia STIX value not less than 23; andMo3iiia US not less than 130 - 0.005*m, but always >= 95°, (where "m" is the mass of the boat in the minimum operating condition as defined by ISO 12217-2); andMo3iiia minimum righting energy not less than m*AGZ>57000 (where AGZ is the positive area under the righting lever curve in the minimum operating condition, expressed in kg metre degrees from upright to AVS); orMo0b)Stability Index in ORC Rating System of not less than 120; orMo1b)Stability Index in ORC Rating System of not less than 115; or			5
Mo0,1,2,33.04.2Where compliance in accordance with 3.04.1 cannot be demonstrated, able to demonstrate either:Mo0,1,2a) ia STIX value not less than 32; andMo0,1,2iiAVS not less than 130 - 0.002*m, but always >= 100°, (where "m" is the mass of the boat in the minimum operating condition as defined by ISO 12217-2); andMo0,1,2iiia minimum righting energy m*AGZ>172000 (where AGZ is the positive area under the righting lever curve in the minimum operating condition, expressed in kg metre degrees from upright to AVS); orMo3a) ia STIX value not less than 23; andMo3iiAVS not less than 130 - 0.005*m, but always >= 95°, (where "m" is the mass of the boat in the minimum operating condition as defined by ISO 12217-2); andMo3iia STIX value not less than 23; andMo3iia STIX value not less than 23; andMo3iia STIX value not less than 23; andMo3iiiAVS not less than 130 - 0.005*m, but always >= 95°, (where "m" is the mass of the boat in the minimum operating condition as defined by ISO 12217-2); andMo3iiia minimum righting energy not less than m*AGZ>57000 (where AGZ is the positive area under the righting lever curve in the minimum operating condition, expressed in kg metre degrees from upright to AVS); orMo0b)Stability Index in ORC Rating System of not less than 120; or Stability Index in ORC Rating System of not less than 115; or	Mo0,1,2,3		
Mo0,1,2a) ia STIX value not less than 32; andMo0,1,2iiAVS not less than 130 - 0.002*m, but always >= 100°, (where "m" is the mass of the boat in the minimum operating condition as defined by ISO 12217-2); andMo0,1,2iiia minimum righting energy m*AGZ>172000 (where AGZ is the positive area under the righting lever curve in the minimum operating condition, expressed in kg metre degrees from upright to AVS); orMo3a) ia STIX value not less than 23; andMo3iiAVS not less than 130 - 0.005*m, but always >= 95°, (where "m" is the mass of the boat in the minimum operating condition as defined by ISO 12217-2); andMo3iiAVS not less than 130 - 0.005*m, but always >= 95°, (where "m" is the mass of the boat in the minimum operating condition as defined by ISO 12217-2); andMo3iiia minimum righting energy not less than m*AGZ>57000 (where AGZ is the positive area under the righting lever curve in the minimum operating condition, expressed in kg metre degrees from upright to AVS); orMo0b)Stability Index in ORC Rating System of not less than 120; orMo1b)Stability Index in ORC Rating System of not less than 115; or			
Mo0,1,2a) ia STIX value not less than 32; andMo0,1,2iiAVS not less than 130 - 0.002*m, but always >= 100°, (where "m" is the mass of the boat in the minimum operating condition as defined by ISO 12217-2); andMo0,1,2iiia minimum righting energy m*AGZ>172000 (where AGZ is the positive area under the righting lever curve in the minimum operating condition, expressed in kg metre degrees from upright to AVS); orMo3a) ia STIX value not less than 23; andMo3iiiAVS not less than 130 - 0.005*m, but always >= 95°, (where "m" is the mass of the boat in the minimum operating condition as defined by ISO 12217-2); andMo3iiiAVS not less than 130 - 0.005*m, but always >= 95°, (where "m" is the mass of the boat in the minimum operating condition as defined by ISO 12217-2); andMo3iiia minimum righting energy not less than m*AGZ>57000 (where AGZ is the positive area under the righting lever curve in the minimum operating condition, expressed in kg metre degrees from upright to AVS); orMo0b)Stability Index in ORC Rating System of not less than 120; orMo1b)Stability Index in ORC Rating System of not less than 115; or	Mo0,1,2,3	3.04.2	Where compliance in accordance with 3.04.1 cannot be demonstrated, able to
Mo0,1,2iiAVS not less than 130 - 0.002*m, but always >= 100°, (where "m" is the mass of the boat in the minimum operating condition as defined by ISO 12217-2); andMo0,1,2iiia minimum righting energy m*AGZ>172000 (where AGZ is the positive area under the righting lever curve in the minimum operating condition, expressed in kg metre degrees from upright to AVS); orMo3a) ia STIX value not less than 23; andMo3iiAVS not less than 130 - 0.005*m, but always >= 95°, (where "m" is the mass of the boat in the minimum operating condition as defined by ISO 12217-2); andMo3iiAVS not less than 130 - 0.005*m, but always >= 95°, (where "m" is the mass of the boat in the minimum operating condition as defined by ISO 12217-2); andMo3iiia minimum righting energy not less than m*AGZ>57000 (where AGZ is the positive area under the righting lever curve in the minimum operating condition, expressed in kg metre degrees from upright to AVS); orMo0b)Stability Index in ORC Rating System of not less than 120; orMo1b)Stability Index in ORC Rating System of not less than 115; or			domonstrate sithery
Mo0,1,2iiiof the boat in the minimum operating condition as defined by ISO 12217-2); andMo0,1,2iiia minimum righting energy m*AGZ>172000 (where AGZ is the positive area under the righting lever curve in the minimum operating condition, expressed in kg metre degrees from upright to AVS); orMo3a) ia STIX value not less than 23; andMo3iiAVS not less than 130 - 0.005*m, but always >= 95°, (where "m" is the mass of the boat in the minimum operating condition as defined by ISO 12217-2); andMo3iiia minimum righting energy not less than m*AGZ>57000 (where AGZ is the positive area under the righting lever curve in the minimum operating condition, expressed in kg metre degrees from upright to AVS); orMo0b)Stability Index in ORC Rating System of not less than 120; or Mo1Mo1b)Stability Index in ORC Rating System of not less than 115; or	Mo() 1 2	a) i	
andMo0,1,2iiia minimum righting energy m*AGZ>172000 (where AGZ is the positive area under the righting lever curve in the minimum operating condition, expressed in kg metre degrees from upright to AVS); orMo3a) ia STIX value not less than 23; andMo3iiAVS not less than 130 - 0.005*m, but always >= 95°, (where "m" is the mass of the boat in the minimum operating condition as defined by ISO 12217-2); andMo3iiia minimum righting energy not less than m*AGZ>57000 (where AGZ is the positive area under the righting lever curve in the minimum operating condition, expressed in kg metre degrees from upright to AVS); orMo0b)Stability Index in ORC Rating System of not less than 120; orMo1b)Stability Index in ORC Rating System of not less than 115; or			a STIX value not less than 32; and
Mo3a) i iia STIX value not less than 23; and AVS not less than 130 - 0.005*m, but always >= 95°, (where "m" is the mass of the boat in the minimum operating condition as defined by ISO 12217-2); andMo3iiia minimum righting energy not less than m*AGZ>57000 (where AGZ is the positive area under the righting lever curve in the minimum operating condition, expressed in kg metre degrees from upright to AVS); orMo0b)Stability Index in ORC Rating System of not less than 120; or Stability Index in ORC Rating System of not less than 115; or			a STIX value not less than 32; and AVS not less than 130 - $0.002$ *m, but always >= $100^{\circ}$ , (where "m" is the mass
Mo3a) iin kg metre degrees from upright to AVS); orMo3a) ia STIX value not less than 23; andMo3iiAVS not less than 130 - 0.005*m, but always >= 95°, (where "m" is the mass of the boat in the minimum operating condition as defined by ISO 12217-2); andMo3iiia minimum righting energy not less than m*AGZ>57000 (where AGZ is the positive area under the righting lever curve in the minimum operating condition, expressed in kg metre degrees from upright to AVS); orMo0b)Stability Index in ORC Rating System of not less than 120; or b)Mo1b)Stability Index in ORC Rating System of not less than 115; or			a STIX value not less than 32; and AVS not less than 130 - $0.002$ *m, but always >= 100°, (where "m" is the mass of the boat in the minimum operating condition as defined by ISO 12217-2);
Mo3a) ia STIX value not less than 23; andMo3iiAVS not less than 130 - 0.005*m, but always >= 95°, (where "m" is the mass of the boat in the minimum operating condition as defined by ISO 12217-2); andMo3iiia minimum righting energy not less than m*AGZ>57000 (where AGZ is the positive area under the righting lever curve in the minimum operating condition, expressed in kg metre degrees from upright to AVS); orMo0b)Stability Index in ORC Rating System of not less than 120; or b)Mo1b)Stability Index in ORC Rating System of not less than 115; or	Mo0,1,2	ii	a STIX value not less than 32; and AVS not less than 130 - $0.002*m$ , but always >= $100^{\circ}$ , (where "m" is the mass of the boat in the minimum operating condition as defined by ISO 12217-2); and
Mo3iiAVS not less than 130 - 0.005*m, but always >= 95°, (where "m" is the mass of the boat in the minimum operating condition as defined by ISO 12217-2); andMo3iiia minimum righting energy not less than m*AGZ>57000 (where AGZ is the positive area under the righting lever curve in the minimum operating condition, expressed in kg metre degrees from upright to AVS); orMo0b)Stability Index in ORC Rating System of not less than 120; or Stability Index in ORC Rating System of not less than 115; or	Mo0,1,2	ii	a STIX value not less than 32; and AVS not less than 130 - 0.002*m, but always >= 100°, (where "m" is the mass of the boat in the minimum operating condition as defined by ISO 12217-2); and a minimum righting energy m*AGZ>172000 (where AGZ is the positive area under the righting lever curve in the minimum operating condition, expressed
Mo3of the boat in the minimum operating condition as defined by ISO 12217-2); andMo3iiia minimum righting energy not less than m*AGZ>57000 (where AGZ is the positive area under the righting lever curve in the minimum operating condition, expressed in kg metre degrees from upright to AVS); orMo0b)Stability Index in ORC Rating System of not less than 120; orMo1b)Stability Index in ORC Rating System of not less than 115; or	Mo0,1,2 Mo0,1,2	ii	a STIX value not less than 32; and AVS not less than 130 - 0.002*m, but always >= 100°, (where "m" is the mass of the boat in the minimum operating condition as defined by ISO 12217-2); and a minimum righting energy m*AGZ>172000 (where AGZ is the positive area under the righting lever curve in the minimum operating condition, expressed in kg metre degrees from upright to AVS); or
Mo3and a minimum righting energy not less than m*AGZ>57000 (where AGZ is the positive area under the righting lever curve in the minimum operating condition, expressed in kg metre degrees from upright to AVS); orMo0b)Stability Index in ORC Rating System of not less than 120; orMo1b)Stability Index in ORC Rating System of not less than 115; or	Mo0,1,2 Mo0,1,2 Mo3	ii iii a) i	a STIX value not less than 32; and AVS not less than 130 - 0.002*m, but always >= 100°, (where "m" is the mass of the boat in the minimum operating condition as defined by ISO 12217-2); and a minimum righting energy m*AGZ>172000 (where AGZ is the positive area under the righting lever curve in the minimum operating condition, expressed in kg metre degrees from upright to AVS); or a STIX value not less than 23; and
Mo3iiia minimum righting energy not less than m*AGZ>57000 (where AGZ is the positive area under the righting lever curve in the minimum operating condition, expressed in kg metre degrees from upright to AVS); orMo0b)Stability Index in ORC Rating System of not less than 120; orMo1b)Stability Index in ORC Rating System of not less than 115; or	Mo0,1,2 Mo0,1,2 Mo3	ii iii a) i	a STIX value not less than 32; and AVS not less than 130 - 0.002*m, but always >= 100°, (where "m" is the mass of the boat in the minimum operating condition as defined by ISO 12217-2); and a minimum righting energy m*AGZ>172000 (where AGZ is the positive area under the righting lever curve in the minimum operating condition, expressed in kg metre degrees from upright to AVS); or a STIX value not less than 23; and AVS not less than 130 - 0.005*m, but always >= 95°, (where "m" is the mass
positive area under the righting lever curve in the minimum operating condition, expressed in kg metre degrees from upright to AVS); orMo0b)Stability Index in ORC Rating System of not less than 120; orMo1b)Stability Index in ORC Rating System of not less than 115; or	Mo0,1,2 Mo0,1,2 Mo3	ii iii a) i	a STIX value not less than 32; and AVS not less than 130 - 0.002*m, but always >= 100°, (where "m" is the mass of the boat in the minimum operating condition as defined by ISO 12217-2); and a minimum righting energy m*AGZ>172000 (where AGZ is the positive area under the righting lever curve in the minimum operating condition, expressed in kg metre degrees from upright to AVS); or a STIX value not less than 23; and AVS not less than 130 - 0.005*m, but always >= 95°, (where "m" is the mass of the boat in the minimum operating condition as defined by ISO 12217-2);
Mo0b)Stability Index in ORC Rating System of not less than 120; orMo1b)Stability Index in ORC Rating System of not less than 115; or	Mo0,1,2 Mo0,1,2 Mo3 Mo3	ii iii a) i ii	a STIX value not less than 32; and AVS not less than 130 - 0.002*m, but always >= 100°, (where "m" is the mass of the boat in the minimum operating condition as defined by ISO 12217-2); and a minimum righting energy m*AGZ>172000 (where AGZ is the positive area under the righting lever curve in the minimum operating condition, expressed in kg metre degrees from upright to AVS); or a STIX value not less than 23; and AVS not less than 130 - 0.005*m, but always >= 95°, (where "m" is the mass of the boat in the minimum operating condition as defined by ISO 12217-2); and
Mo0b)Stability Index in ORC Rating System of not less than 120; orMo1b)Stability Index in ORC Rating System of not less than 115; or	Mo0,1,2 Mo0,1,2 Mo3 Mo3	ii iii a) i ii	a STIX value not less than 32; and AVS not less than 130 - 0.002*m, but always >= 100°, (where "m" is the mass of the boat in the minimum operating condition as defined by ISO 12217-2); and a minimum righting energy m*AGZ>172000 (where AGZ is the positive area under the righting lever curve in the minimum operating condition, expressed in kg metre degrees from upright to AVS); or a STIX value not less than 23; and AVS not less than 130 - 0.005*m, but always >= 95°, (where "m" is the mass of the boat in the minimum operating condition as defined by ISO 12217-2); and a minimum righting energy not less than m*AGZ>57000 (where AGZ is the
Mo1 b) Stability Index in ORC Rating System of not less than 115; or	Mo0,1,2 Mo0,1,2 Mo3 Mo3	ii iii a) i ii	a STIX value not less than 32; and AVS not less than 130 - 0.002*m, but always >= 100°, (where "m" is the mass of the boat in the minimum operating condition as defined by ISO 12217-2); and a minimum righting energy m*AGZ>172000 (where AGZ is the positive area under the righting lever curve in the minimum operating condition, expressed in kg metre degrees from upright to AVS); or a STIX value not less than 23; and AVS not less than 130 - 0.005*m, but always >= 95°, (where "m" is the mass of the boat in the minimum operating condition as defined by ISO 12217-2); and a minimum righting energy not less than m*AGZ>57000 (where AGZ is the positive area under the righting lever curve in the minimum operating
Mo2 b) Stability Index in ORC Rating System of not less than 110; or	Mo0,1,2 Mo0,1,2 Mo3 Mo3 Mo3	ii iii a) i ii iii	a STIX value not less than 32; and AVS not less than 130 - 0.002*m, but always >= 100°, (where "m" is the mass of the boat in the minimum operating condition as defined by ISO 12217-2); and a minimum righting energy m*AGZ>172000 (where AGZ is the positive area under the righting lever curve in the minimum operating condition, expressed in kg metre degrees from upright to AVS); or a STIX value not less than 23; and AVS not less than 130 - 0.005*m, but always >= 95°, (where "m" is the mass of the boat in the minimum operating condition as defined by ISO 12217-2); and a minimum righting energy not less than m*AGZ>57000 (where AGZ is the positive area under the righting lever curve in the minimum operating condition, expressed in kg metre degrees from upright to AVS); or
	Mo0,1,2 Mo0,1,2 Mo3 Mo3 Mo3 Mo0 Mo1	ii iii a) i ii iii b) b)	a STIX value not less than 32; and AVS not less than 130 - 0.002*m, but always >= 100°, (where "m" is the mass of the boat in the minimum operating condition as defined by ISO 12217-2); and a minimum righting energy m*AGZ>172000 (where AGZ is the positive area under the righting lever curve in the minimum operating condition, expressed in kg metre degrees from upright to AVS); or a STIX value not less than 23; and AVS not less than 130 - 0.005*m, but always >= 95°, (where "m" is the mass of the boat in the minimum operating condition as defined by ISO 12217-2); and a minimum righting energy not less than m*AGZ>57000 (where AGZ is the positive area under the righting lever curve in the minimum operating condition, expressed in kg metre degrees from upright to AVS); or Stability Index in ORC Rating System of not less than 120; or Stability Index in ORC Rating System of not less than 115; or

Mo3	b)	Stability Index in ORC Rating System of not less than 103; or
Mo0,1	c)	IRC SSS Base value of not less than 35
Mo2	c)	IRC SSS Base value of not less than 28
Mo3	c)	IRC SSS Base value of not less than 15
Mo0	3.04.3	Capable of self-righting from an inverted position with or without reasonable
		intervention from the crew and independent of the condition of the rig
	3.05	Stability and Flotation - Multihulls
Mu0,1,2,3,4	3.05.1	Watertight bulkheads and compartments (which may include permanently
		installed flotation material) in each hull, to ensure that the boat is effectively
		unsinkable and capable of floating in a stable position with at least half the
		length of one hull flooded (see OSR 3.13.2)
Mu0,1,2,3,4	3.05.2	Transverse watertight bulkheads at intervals of not more than 4 m (13'-3") in
		every hull without accommodation if with a First Launch after 1998
Mu0,1,2,3,4	3.05.3	Designed and built to resist capsize
	3.06	Exits - Monohulls
Mo0,1,2,3,4	3.06.1	At least two exits if 8.5 m (28') LH and greater and with a Primary Launch after
		1994. One exit shall be located forward of the foremost mast except where
		structural features prevent its installation
Mo0,1,2,3,4	3.06.2	The following minimum clear hatch openings if First Launch after 2013:
Mo0,1,2,3,4	a)	a circular hatch with diameter 450 mm (18"); or
Mo0,1,2,3,4	b)	any other shape with minimum dimension of 380 mm (15") and minimum area of 0.18 m <sup>2</sup> (1.0 ft <sup>2</sup> ) (and figure 1).
Mo0 1 2 2 4		of $0.18 \text{ m}^2$ (1.9 ft <sup>2</sup> ) (see figure 1)
Mo0,1,2,3,4		380 .
	-	/ \
		$+ )   / (+ ) \setminus ((+ ) \wedge + \wedge$
	Eigure 1	- Measurements of Minimum Clear Opening
	Figure 1 3.07	- Measurements of Minimum Clear Opening Exits and Escape Hatches - Multihulls
	-	Exits and Escape Hatches - Multihulls Exits
Mu0,1,2,3	3.07	Exits and Escape Hatches - Multihulls
Mu0,1,2,3 Mu4	3.07	Exits and Escape Hatches - Multihulls Exits
	3.07 3.07.1	Exits and Escape Hatches - Multihulls Exits At least two exits in each hull which contains accommodations At least two exits in each hull which contains accommodations if 8 m (26'-3") LH and greater
Mu4	3.07 3.07.1 3.07.2	<ul> <li>Exits and Escape Hatches - Multihulls</li> <li>Exits</li> <li>At least two exits in each hull which contains accommodations</li> <li>At least two exits in each hull which contains accommodations if 8 m (26'-3")</li> <li>LH and greater</li> <li>Escape Hatches, Underside Clipping Points &amp; Handholds</li> </ul>
Mu4 Mu0,1,2,3,4	3.07 3.07.1	<ul> <li>Exits and Escape Hatches - Multihulls</li> <li>Exits</li> <li>At least two exits in each hull which contains accommodations</li> <li>At least two exits in each hull which contains accommodations if 8 m (26'-3")</li> <li>LH and greater</li> <li>Escape Hatches, Underside Clipping Points &amp; Handholds</li> <li>If 12 m (39'-4") LH and greater each hull which contains accommodation:</li> </ul>
Mu4 Mu0,1,2,3,4 Mu0,1,2,3,4	3.07 3.07.1 3.07.2 a) i	<ul> <li>Exits and Escape Hatches - Multihulls</li> <li>Exits</li> <li>At least two exits in each hull which contains accommodations</li> <li>At least two exits in each hull which contains accommodations if 8 m (26'-3")</li> <li>LH and greater</li> <li>Escape Hatches, Underside Clipping Points &amp; Handholds</li> <li>If 12 m (39'-4") LH and greater each hull which contains accommodation:</li> <li>an escape hatch for access to and from the hull in the event of an inversion;</li> </ul>
Mu4 Mu0,1,2,3,4	3.07 3.07.1 3.07.2	<ul> <li>Exits and Escape Hatches - Multihulls</li> <li>Exits</li> <li>At least two exits in each hull which contains accommodations</li> <li>At least two exits in each hull which contains accommodations if 8 m (26'-3")</li> <li>LH and greater</li> <li>Escape Hatches, Underside Clipping Points &amp; Handholds</li> <li>If 12 m (39'-4") LH and greater each hull which contains accommodation:</li> <li>an escape hatch for access to and from the hull in the event of an inversion;</li> <li>a minimum clearance diameter through each escape hatch of 450 mm (18") or</li> </ul>
Mu4 Mu0,1,2,3,4 Mu0,1,2,3,4	3.07 3.07.1 3.07.2 a) i	<ul> <li>Exits and Escape Hatches - Multihulls</li> <li>Exits</li> <li>At least two exits in each hull which contains accommodations</li> <li>At least two exits in each hull which contains accommodations if 8 m (26'-3")</li> <li>LH and greater</li> <li>Escape Hatches, Underside Clipping Points &amp; Handholds</li> <li>If 12 m (39'-4") LH and greater each hull which contains accommodation:</li> <li>an escape hatch for access to and from the hull in the event of an inversion;</li> <li>a minimum clearance diameter through each escape hatch of 450 mm (18") or when an escape hatch is not circular, sufficient clearance to allow a</li> </ul>
Mu4 Mu0,1,2,3,4 Mu0,1,2,3,4 Mu0,1,2,3,4	3.07 3.07.1 3.07.2 a) i ii	<ul> <li>Exits and Escape Hatches - Multihulls</li> <li>Exits</li> <li>At least two exits in each hull which contains accommodations</li> <li>At least two exits in each hull which contains accommodations if 8 m (26'-3")</li> <li>LH and greater</li> <li>Escape Hatches, Underside Clipping Points &amp; Handholds</li> <li>If 12 m (39'-4") LH and greater each hull which contains accommodation:</li> <li>an escape hatch for access to and from the hull in the event of an inversion;</li> <li>a minimum clearance diameter through each escape hatch of 450 mm (18") or</li> <li>when an escape hatch is not circular, sufficient clearance to allow a crewmember to pass through fully clothed on boats if First Launch after 2002</li> </ul>
Mu4 Mu0,1,2,3,4 Mu0,1,2,3,4 Mu0,1,2,3,4 Mu0,1,2,3,4	3.07 3.07.1 3.07.2 a) i ii	<ul> <li>Exits and Escape Hatches - Multihulls</li> <li>Exits</li> <li>At least two exits in each hull which contains accommodations</li> <li>At least two exits in each hull which contains accommodations if 8 m (26'-3")</li> <li>LH and greater</li> <li>Escape Hatches, Underside Clipping Points &amp; Handholds</li> <li>If 12 m (39'-4") LH and greater each hull which contains accommodation:</li> <li>an escape hatch for access to and from the hull in the event of an inversion;</li> <li>a minimum clearance diameter through each escape hatch of 450 mm (18") or</li> <li>when an escape hatch is not circular, sufficient clearance to allow a</li> <li>crewmember to pass through fully clothed on boats if First Launch after 2002</li> <li>each escape hatch above the waterline when the boat is inverted;</li> </ul>
Mu4 Mu0,1,2,3,4 Mu0,1,2,3,4 Mu0,1,2,3,4 Mu0,1,2,3,4	3.07 3.07.1 3.07.2 a) i ii iii	<ul> <li>Exits and Escape Hatches - Multihulls</li> <li>Exits</li> <li>At least two exits in each hull which contains accommodations</li> <li>At least two exits in each hull which contains accommodations if 8 m (26'-3")</li> <li>LH and greater</li> <li>Escape Hatches, Underside Clipping Points &amp; Handholds</li> <li>If 12 m (39'-4") LH and greater each hull which contains accommodation:</li> <li>an escape hatch for access to and from the hull in the event of an inversion;</li> <li>a minimum clearance diameter through each escape hatch of 450 mm (18") or</li> <li>when an escape hatch is not circular, sufficient clearance to allow a</li> <li>crewmember to pass through fully clothed on boats if First Launch after 2002</li> <li>each escape hatch at or near the midships station if First Launch after 2000</li> </ul>
Mu4 Mu0,1,2,3,4 Mu0,1,2,3,4 Mu0,1,2,3,4 Mu0,1,2,3,4	3.07 3.07.1 3.07.2 a) i ii	<ul> <li>Exits and Escape Hatches - Multihulls</li> <li>Exits</li> <li>At least two exits in each hull which contains accommodations</li> <li>At least two exits in each hull which contains accommodations if 8 m (26'-3")</li> <li>LH and greater</li> <li>Escape Hatches, Underside Clipping Points &amp; Handholds</li> <li>If 12 m (39'-4") LH and greater each hull which contains accommodation:</li> <li>an escape hatch for access to and from the hull in the event of an inversion;</li> <li>a minimum clearance diameter through each escape hatch of 450 mm (18") or</li> <li>when an escape hatch is not circular, sufficient clearance to allow a</li> <li>crewmember to pass through fully clothed on boats if First Launch after 2002</li> <li>each escape hatch at or near the midships station if First Launch after 2000</li> <li>each escape hatch on the side nearest the vessel's central axis for a catamaran</li> </ul>
Mu4 Mu0,1,2,3,4 Mu0,1,2,3,4 Mu0,1,2,3,4 Mu0,1,2,3,4 Mu0,1,2,3,4	3.07 3.07.1 3.07.2 a) i ii iii v v	<ul> <li>Exits and Escape Hatches - Multihulls</li> <li>Exits</li> <li>At least two exits in each hull which contains accommodations</li> <li>At least two exits in each hull which contains accommodations if 8 m (26'-3")</li> <li>LH and greater</li> <li>Escape Hatches, Underside Clipping Points &amp; Handholds</li> <li>If 12 m (39'-4") LH and greater each hull which contains accommodation:</li> <li>an escape hatch for access to and from the hull in the event of an inversion;</li> <li>a minimum clearance diameter through each escape hatch of 450 mm (18") or</li> <li>when an escape hatch is not circular, sufficient clearance to allow a</li> <li>crewmember to pass through fully clothed on boats if First Launch after 2002</li> <li>each escape hatch at or near the midships station if First Launch after 2000</li> <li>each escape hatch on the side nearest the vessel's central axis for a catamaran</li> <li>if First Launch after 2002</li> </ul>
Mu4 Mu0,1,2,3,4 Mu0,1,2,3,4 Mu0,1,2,3,4 Mu0,1,2,3,4	3.07 3.07.1 3.07.2 a) i ii iii	<ul> <li>Exits and Escape Hatches - Multihulls</li> <li>Exits</li> <li>At least two exits in each hull which contains accommodations</li> <li>At least two exits in each hull which contains accommodations if 8 m (26'-3")</li> <li>LH and greater</li> <li>Escape Hatches, Underside Clipping Points &amp; Handholds</li> <li>If 12 m (39'-4") LH and greater each hull which contains accommodation:</li> <li>an escape hatch for access to and from the hull in the event of an inversion;</li> <li>a minimum clearance diameter through each escape hatch of 450 mm (18") or</li> <li>when an escape hatch is not circular, sufficient clearance to allow a</li> <li>crewmember to pass through fully clothed on boats if First Launch after 2002</li> <li>each escape hatch at or near the midships station if First Launch after 2000</li> <li>each escape hatch on the side nearest the vessel's central axis for a catamaran</li> <li>if First Launch after 2002</li> <li>if a trimaran at least two escape hatches in compliance with the dimensions in</li> </ul>
Mu4 Mu0,1,2,3,4 Mu0,1,2,3,4 Mu0,1,2,3,4 Mu0,1,2,3,4 Mu0,1,2,3,4	3.07 3.07.1 3.07.2 a) i ii ii v v b)	<ul> <li>Exits and Escape Hatches - Multihulls</li> <li>Exits</li> <li>At least two exits in each hull which contains accommodations</li> <li>At least two exits in each hull which contains accommodations if 8 m (26'-3")</li> <li>LH and greater</li> <li>Escape Hatches, Underside Clipping Points &amp; Handholds</li> <li>If 12 m (39'-4") LH and greater each hull which contains accommodation:</li> <li>an escape hatch for access to and from the hull in the event of an inversion;</li> <li>a minimum clearance diameter through each escape hatch of 450 mm (18") or</li> <li>when an escape hatch is not circular, sufficient clearance to allow a</li> <li>crewmember to pass through fully clothed on boats if First Launch after 2002</li> <li>each escape hatch at or near the midships station if First Launch after 2000</li> <li>each escape hatch on the side nearest the vessel's central axis for a catamaran</li> <li>if First Launch after 2002</li> </ul>
Mu4 Mu0,1,2,3,4 Mu0,1,2,3,4 Mu0,1,2,3,4 Mu0,1,2,3,4 Mu0,1,2,3,4 Mu0,1,2,3,4	3.07 3.07.1 3.07.2 a) i ii iii v v	<ul> <li>Exits and Escape Hatches - Multihulls</li> <li>Exits</li> <li>At least two exits in each hull which contains accommodations</li> <li>At least two exits in each hull which contains accommodations if 8 m (26'-3")</li> <li>LH and greater</li> <li>Escape Hatches, Underside Clipping Points &amp; Handholds</li> <li>If 12 m (39'-4") LH and greater each hull which contains accommodation:</li> <li>an escape hatch for access to and from the hull in the event of an inversion;</li> <li>a minimum clearance diameter through each escape hatch of 450 mm (18") or</li> <li>when an escape hatch is not circular, sufficient clearance to allow a</li> <li>crewmember to pass through fully clothed on boats if First Launch after 2002</li> <li>each escape hatch at or near the midships station if First Launch after 2000</li> <li>each escape hatch on the side nearest the vessel's central axis for a catamaran</li> <li>if First Launch after 2002</li> <li>if a trimaran at least two escape hatches in compliance with the dimensions in</li> <li>OSR 3.07.2 a) ii if 12 m (39'-4") LH and greater if First Launch after 2002</li> </ul>
Mu4 Mu0,1,2,3,4 Mu0,1,2,3,4 Mu0,1,2,3,4 Mu0,1,2,3,4 Mu0,1,2,3,4 Mu0,1,2,3,4	3.07 3.07.1 3.07.2 a) i ii ii v v b)	<ul> <li>Exits and Escape Hatches - Multihulls</li> <li>Exits</li> <li>At least two exits in each hull which contains accommodations</li> <li>At least two exits in each hull which contains accommodations if 8 m (26'-3")</li> <li>LH and greater</li> <li>Escape Hatches, Underside Clipping Points &amp; Handholds</li> <li>If 12 m (39'-4") LH and greater each hull which contains accommodation:</li> <li>an escape hatch for access to and from the hull in the event of an inversion;</li> <li>a minimum clearance diameter through each escape hatch of 450 mm (18") or</li> <li>when an escape hatch is not circular, sufficient clearance to allow a</li> <li>crewmember to pass through fully clothed on boats if First Launch after 2002</li> <li>each escape hatch at or near the midships station if First Launch after 2000</li> <li>each escape hatch on the side nearest the vessel's central axis for a catamaran</li> <li>if First Launch after 2002</li> <li>if a trimaran at least two escape hatch in compliance with the dimensions in</li> <li>OSR 3.07.2 a) ii if 12 m (39'-4") LH and greater if First Launch after 2002</li> </ul>
Mu4 Mu0,1,2,3,4 Mu0,1,2,3,4 Mu0,1,2,3,4 Mu0,1,2,3,4 Mu0,1,2,3,4 Mu0,1,2,3,4 Mu0,1,2,3,4 Mu0,1 Mu0,1	3.07 3.07.1 3.07.2 a) i ii ii iv v b) c) d)	Exits and Escape Hatches - Multihulls Exits At least two exits in each hull which contains accommodations At least two exits in each hull which contains accommodations if 8 m (26'-3") LH and greater Escape Hatches, Underside Clipping Points & Handholds If 12 m (39'-4") LH and greater each hull which contains accommodation: an escape hatch for access to and from the hull in the event of an inversion; a minimum clearance diameter through each escape hatch of 450 mm (18") or when an escape hatch is not circular, sufficient clearance to allow a crewmember to pass through fully clothed on boats if First Launch after 2002 each escape hatch at or near the midships station if First Launch after 2000 each escape hatch on the side nearest the vessel's central axis for a catamaran if First Launch after 2002 if a trimaran at least two escape hatch in compliance with the dimensions in OSR 3.07.2 a) ii if 12 m (39'-4") LH and greater if First Launch after 2002 each escape hatch shall have been opened both from inside and outside within 6 months prior to the race
Mu4 Mu0,1,2,3,4 Mu0,1,2,3,4 Mu0,1,2,3,4 Mu0,1,2,3,4 Mu0,1,2,3,4 Mu0,1,2,3,4 Mu0,1,2,3,4	3.07 3.07.1 3.07.1 a) i ii iii v v b) c)	Exits and Escape Hatches - Multihulls Exits At least two exits in each hull which contains accommodations At least two exits in each hull which contains accommodations if 8 m (26'-3") LH and greater Escape Hatches, Underside Clipping Points & Handholds If 12 m (39'-4") LH and greater each hull which contains accommodation: an escape hatch for access to and from the hull in the event of an inversion; a minimum clearance diameter through each escape hatch of 450 mm (18") or when an escape hatch is not circular, sufficient clearance to allow a crewmember to pass through fully clothed on boats if First Launch after 2002 each escape hatch at or near the midships station if First Launch after 2000 each escape hatch on the side nearest the vessel's central axis for a catamaran if First Launch after 2002 if a trimaran at least two escape hatches in compliance with the dimensions in OSR 3.07.2 a) ii if 12 m (39'-4") LH and greater if First Launch after 2002 if a trimaran at least one escape hatch in compliance with the dimensions in OSR 3.07.2 a) ii fless than 12 m (39'-4") LH if First Launch after 2002 each escape hatch shall have been opened both from inside and outside within 6 months prior to the race appropriate handholds/clipping points on the underside sufficient for all crew
Mu4 Mu0,1,2,3,4 Mu0,1,2,3,4 Mu0,1,2,3,4 Mu0,1,2,3,4 Mu0,1,2,3,4 Mu0,1,2,3,4 Mu0,1,2,3,4 Mu0,1 Mu0,1,2,3,4	3.07 3.07.1 3.07.1 a) i ii iii iv v b) c) d) e)	Exits and Escape Hatches - Multihulls Exits At least two exits in each hull which contains accommodations At least two exits in each hull which contains accommodations if 8 m (26'-3") LH and greater Escape Hatches, Underside Clipping Points & Handholds If 12 m (39'-4") LH and greater each hull which contains accommodation: an escape hatch for access to and from the hull in the event of an inversion; a minimum clearance diameter through each escape hatch of 450 mm (18") or when an escape hatch is not circular, sufficient clearance to allow a crewmember to pass through fully clothed on boats if First Launch after 2002 each escape hatch at or near the midships station if First Launch after 2000 each escape hatch on the side nearest the vessel's central axis for a catamaran if First Launch after 2002 if a trimaran at least two escape hatchs in compliance with the dimensions in OSR 3.07.2 a) ii if 12 m (39'-4") LH and greater if First Launch after 2002 if a trimaran at least one escape hatch in compliance with the dimensions in OSR 3.07.2 a) ii if less than 12 m (39'-4") LH if First Launch after 2002 each escape hatch shall have been opened both from inside and outside within 6 months prior to the race appropriate handholds/clipping points on the underside sufficient for all crew (on a trimaran these shall be around the central hull)
Mu4 Mu0,1,2,3,4 Mu0,1,2,3,4 Mu0,1,2,3,4 Mu0,1,2,3,4 Mu0,1,2,3,4 Mu0,1,2,3,4 Mu0,1,2,3,4 Mu0,1 Mu0,1	3.07 3.07.1 3.07.2 a) i ii ii iv v b) c) d)	Exits and Escape Hatches - Multihulls Exits At least two exits in each hull which contains accommodations At least two exits in each hull which contains accommodations if 8 m (26'-3") LH and greater Escape Hatches, Underside Clipping Points & Handholds If 12 m (39'-4") LH and greater each hull which contains accommodation: an escape hatch for access to and from the hull in the event of an inversion; a minimum clearance diameter through each escape hatch of 450 mm (18") or when an escape hatch is not circular, sufficient clearance to allow a crewmember to pass through fully clothed on boats if First Launch after 2002 each escape hatch above the waterline when the boat is inverted; each escape hatch on the side nearest the vessel's central axis for a catamaran if First Launch after 2002 if a trimaran at least two escape hatches in compliance with the dimensions in OSR 3.07.2 a) ii if 12 m (39'-4") LH and greater if First Launch after 2002 each escape hatch shall have been opened both from inside and outside within 6 months prior to the race appropriate handholds/clipping points on the underside sufficient for all crew (on a trimaran these shall be around the central hull) a catamaran with a central nacelle first launched after 2002 shall have on the
Mu4 Mu0,1,2,3,4 Mu0,1,2,3,4 Mu0,1,2,3,4 Mu0,1,2,3,4 Mu0,1,2,3,4 Mu0,1,2,3,4 Mu0,1,2,3,4 Mu0,1 Mu0,1,2,3,4	3.07 3.07.1 3.07.1 a) i ii iii iv v b) c) d) e)	Exits and Escape Hatches - Multihulls Exits At least two exits in each hull which contains accommodations At least two exits in each hull which contains accommodations if 8 m (26'-3") LH and greater Escape Hatches, Underside Clipping Points & Handholds If 12 m (39'-4") LH and greater each hull which contains accommodation: an escape hatch for access to and from the hull in the event of an inversion; a minimum clearance diameter through each escape hatch of 450 mm (18") or when an escape hatch is not circular, sufficient clearance to allow a crewmember to pass through fully clothed on boats if First Launch after 2002 each escape hatch at or near the midships station if First Launch after 2000 each escape hatch on the side nearest the vessel's central axis for a catamaran if First Launch after 2002 if a trimaran at least two escape hatchs in compliance with the dimensions in OSR 3.07.2 a) ii if 12 m (39'-4") LH and greater if First Launch after 2002 if a trimaran at least one escape hatch in compliance with the dimensions in OSR 3.07.2 a) ii if less than 12 m (39'-4") LH if First Launch after 2002 each escape hatch shall have been opened both from inside and outside within 6 months prior to the race appropriate handholds/clipping points on the underside sufficient for all crew (on a trimaran these shall be around the central hull)

Mu2,3,4	3.07.3	if less than 12 m (39'-4") LH either escape hatches in compliance with OSR
1102,3,1	5.07.5	3.07.2 a), b) and c) or:
Mu2,3,4	a)	in each hull which contains accommodation, a station where an emergency hatch may be cut. The cutting line shall be clearly marked both inside and
Mu2,3,4	b)	outside with an outline and the words "ESCAPE CUT HERE", and tools suitable for cutting the emergency hatch, ready for instant use, adjacent
Muz,J,T	<b>3.08</b>	to the cutting site. Each tool shall be secured to the vessel by a lanyard.
**	3.08.1	Hatches & Companionways Hatch covers forward of the maximum beam station shall not open toward the
	0.0011	interior of the boat, except hatches in the side of a coachroof or ports having an area of less than $0.071 \text{ m}^2$ (110 in <sup>2</sup> )
**	3.08.2	A hatch, including a hatch over a locker shall be:
**	a)	permanently attached and capable of being firmly shut immediately and remaining firmly shut in a 180° capsize
Mo0,1,2,3,4	b)	above the water when the boat is heeled 90°
Mo0,1,2,3,4		A boat may have a maximum of two hatches on each side of centerline that do not conform to the requirement in b), provided that the opening of each is less than 0.071 <sup>2</sup> m (110 in <sup>2</sup> )
**	3.08.3	Hatches not conforming with 3.08.1 and 3.08.2 shall be clearly labelled and
		used in accordance with the following instruction "NOT TO BE OPENED AT SEA"
**	3.08.4	Companionway hatches:
**	a)	fitted with a strong securing arrangement which shall be operable from the exterior and interior even when the boat is inverted
**	b)	blocking devices:
**	ii	capable of being retained in position with the hatch open or shut secured to the boat (e.g. by lanyard) for the duration of the race
**	iii	permit exit in the event of inversion
Mo0,1,2,3,4	3.08.5	if a monohull with Open Cockpit(s):
Mo0,1,2,3,4	a)	a companionway sill that does not extend below the local sheerline; or
Mo0,1,2,3,4	b)	a companionway in full compliance with ISO 11812 category A
Mo0,1,2,3,4	3.08.6	if a monohull with Contained Cockpit(s) where the companionway extends below the local sheerline, panels capable of blocking the companionway up to the level of the local sheerline whilst giving access to the interior.
Mu0,1,2,3,4	3.08.7	if a multihull with a companionway hatch extending below the local sheerline either:
Mu0,1,2,3,4	a)	have a minimum sill height of 300 mm (12") and be capable of being blocked off up to the level of the local sheerline whilst giving access to the interior with the blocking device(s) in place; or
Mu0,1,2,3	b)	be in compliance with ISO 11812 to design category A
Mu4	b)	be in compliance with ISO 11812 to design category B
	3.09	Cockpits
**	3.09.1	Cockpits that self-drain quickly by gravity at all angles of heel and are permanently incorporated as an integral part of the boat
**	3.09.2	A cockpit sole at least 2% LWL above the waterline (or in IMS boats with First Launch before 2003, at least 2% L above the waterline)
**	3.09.3 <b>3.09.4</b>	A bow, lateral, central or stern well is a cockpit for the purposes of OSR 3.09 Cockpit Volume
**		The maximum combined volume below lowest coamings of all contained cockpits shall be:
MoMu0,1	a)	primary launch before April 1992: 6% (LWL x maximum beam x freeboard abreast the cockpit)
MoMu2,3,4	a)	primary launch before April 1992: 9% (LWL x maximum beam x freeboard abreast the cockpit)
**	b)	primary launch after March 1992 as above for the appropriate category except that "lowest coamings" shall not include any aft of the FA station and no extension of a cockpit aft of the working deck shall be included in calculation of
		פאנפוזאטון טו מ נטנגעוג מוג טו נוופ אטו גוווץ עפנג אומוו עפ ווונועעפע ווו נמונעומנוטון טו

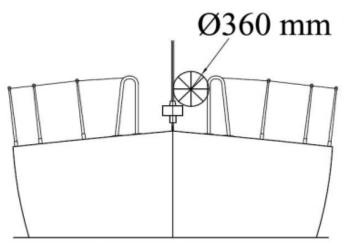
	3.09.5	cockpit volume
**	3.09.5	Cockpit Drains
		Cockpit drain cross section area of unobstructed openings (after allowance for screens if fitted) shall be at least that of:
**	a)	$2 \times 25 \text{ mm} (1'')$ diameter or equivalent for a boat less than 8.5 m (28') LH
**	b)	$4 \times 20 \text{ mm} (3/4'')$ diameter or equivalent for a boat less than 0.5 m (28') LH or greater
	<b>3.10</b>	Sea Cocks or Valves
**	5.10	Permanently installed sea cocks or valves on all through-hull openings below
		the waterline except for integral deck scuppers and instrument through-hulls
	3.11	Sheet Winches
**		Sheet winches mounted in such a way that an operator is not required to be
		substantially below deck
	3.12	Mast Step
**		The heel of a keel stepped mast securely fastened to the mast step or
		adjoining structure
	3.13	Watertight Bulkheads
Mo0Mu0,1,2,3,	3.13.1	Either a watertight "crash" bulkhead within 15% of LH from the bow and abaft
4		the forward end of LWL, or permanently installed closed-cell foam buoyancy
		effectively filling the forward 30% LH of the hull
Mo0Mu0,1,2,3,	3.13.2	Any required watertight bulkhead to be strongly built to take a full head of
4		water pressure without allowing any leakage into the adjacent compartment
Mo0	3.13.3	At least two watertight transverse main bulkheads in addition to any bulkheads
	2 4 2 4	positioned within the forward and aft 15% of LH
Mo0	3.13.4	Outside deck access for inspection and pumping shall be provided to every
		watertight compartment terminated by a hull section bulkhead, except that
Mo0	3.13.5	deck access to extreme end "crash" compartments is not required
MOU	3.13.5	An access hatch in every required watertight bulkhead (except a "crash" bulkhead). The access hatch shall have means of watertight closure
		permanently attached to the main panel, or lid, or cover of the hatch. The
		closure shall not require tools to operate
	3.14	Pulpits, Stanchions, Lifelines
**	3.14.1	The perimeter of the deck surrounded by system of lifelines and pulpits as
		follows:
**	a)	Continuous lifelines fixed only at (or near) the bow and stern. However a gate
	ŕ	on each side of a boat is permitted. Except at its end fittings and at gates, the
		movement of a lifeline in a fore-and-aft direction shall not be constrained.
		Temporary sleeving shall not modify tension in the lifeline.
**	b)	Minimum heights of lifelines and pulpit rails above the working deck and
		vertical openings:
**	i	upper: 600 mm (24")
**	ii	intermediate: 230 mm (9")
**	iii	vertical opening: no greater than 380 mm (15") except that on a boat with a
MoMu2 4	i. /	Primary Launch before 1993 where it shall be no greater than 560 mm (22")
MoMu3,4	iv	a boat less than 8.5 m (28') LH may use a single lifeline system with a height between 450 mm (18'') and 560 mm (22'')
**	c)	Lifelines permanently supported at intervals of not more than 2.2 m (7'-2 1/2")
	C)	and shall not pass outboard of supporting stanchions
**	d)	Pulpit and stanchion bases permanently installed with pulpits and stanchions
	u)	mechanically retained in their bases
**	e)	The outside of pulpit and stanchion base tubes no further inboard from the
	-,	edge of the working deck than 5% of maximum beam or 150 mm (6"),
		whichever is greater, nor further outboard than the edge of the working deck
**	f)	Stanchions straight and vertical except that:
**	í	within the first 50 mm (2") from the deck, stanchions shall not be displaced
		horizontally from the point at which they emerge from the deck or stanchion
		base by more than 10 mm (3/8")
**	ii	stanchions may be angled to not more than 10° from vertical at any point

\*\*

\*\*

g)

above 50 mm (2") from the deck A bow pulpit may be open provided the opening between the pulpit and any part of the boat does not exceed 360 mm (14")



**		Figure 2 - Diagram Showing Pulpit Opening Lifelines may terminate at or pass through adequately braced stanchions set			
	in	inside and overlapping the bow pulpit			
**	i) W	When a deflecting force of 4 kg (8.8 #) is applied to a lifeline at the mid-point			
	of	of the longest span between supports that are aft of the mast, the deflection			
	sh	shall not exceed:			
**	i 50	) mm (2") for an upp	er or single lifeline		
**	ii 12	20 mm (4 ¾") for an	intermediate lifeline		
	3.14.2 S	pecial Requiremen	ts for Pulpits, Stanchions	s, Lifelines on Multihulls	
Mu0,1,2,3,4	a) W	hen on a boat it is in	npractical to precisely follow	OSR regarding pulpits,	
	st	anchions, lifelines, th	ne regulations for monohulls	shall be followed as closely	
	as	possible			
		oare number			
		oare number			
		oare number			
	3.14.6 Li	feline Specificatio	ns		
Mo0,1,2,3	a) Li	felines of stranded st	ainless steel wire		
Mo4Mu**	a) Li	felines of either:			
Mo4Mu**	i	stranded stainless	s steel wire		
Mo4Mu**	ii	HMPE			
**		The minimum diameter is specified in table 8 below			
**	,	Stainless steel lifelines shall be uncoated and used without close-fitting			
		<b>-</b>	nporary sleeving may be fitte	ed provided it is regularly	
		moved for inspectior			
**			rope may be used to secure		
			1 100 mm (4"). This lanyard	• •	
**		-	lifeline enclosure system sha	all have a breaking strength	
		b less than the lifeline	-	с. н. н. н. н.	
Mo4Mu**				fe and spliced in accordance	
	W	ith the manufacturer	's recommended procedures		
**	T-	able 8			
	1				
	LH	Wire Min.	HMPE rope (Single	HMPE Core (Braid on	
		lifeline diameter	braid) min. lifeline	braid) min. lifeline	
			diameter	diameter	
	under	3mm (1/8")	4mm (5/32")	4mm (5/32")	
	8.5m (28')				
	8.5m -	4mm (5/32")	5mm (3/16")	5mm (3/16")	
	12	-	i i i i i i i i i i i i i i i i i i i		

8.5m -13m

	over 13 (42' 8"		(3/16")	5mm (3/16")	5mm (3/16")	
	3.15	Multihull	Nets or '	Trampolines		
Mu0,1,2,3,4	3.15.1	The words	"net" and	d "trampoline" are intere	changeable. A net shall be:	
Mu0,1,2,3,4	a)	essentially horizontal				
Mu0,1,2,3,4	b)	made from	n durable v	woven webbing, water	permeable fabric, or mesh with	
			d to avoid	chafe. The junction bet	limension. Attachment points shall ween a net and a boat shall present	
Mu0,1,2,3,4	c)	solidly fixe	d at regul	5	se and longitudinal support lines	
Mu0,1,2,3,4	d)		•	weight of the crew eith size when the boat is in	ner in normal working conditions at nverted.	
	3.15.2			ouble Crossbeams ble crossbeams shall ha	ve nets on each side covering:	
Mu0,1,2,3,4	a)			the crossbeams, centra	5	
Mu0,1,2,3,4	b)		•		entral pulpit, the mid-point of each	
	,				the crossbeam and the central hull	
Mu0,1,2,3,4	c)	the triangl	es formed	by the aftermost part of	of the cockpit or steering position	
		(whicheve	r is furthe	st aft), the mid-point of	each after crossbeam, and the	
		intersectio	n of the c	rossbeam and the centr	al hull; except that:-	
Mu0,1,2,3,4	d)	OSR 3.15.	2(c) is not	a requirement when co	ockpit coamings and/or lifelines are	
		•	•	-	eight requirements in OSR 3.14	
	3.15.3			ngle Crossbeams		
Mu0,1,2,3,4				-	ve nets between the central hull	
					wo straight lines from the	
					gger, respectively to the aft end of	
				-	ermost point of the cockpit or	
	2.46			the central hull (whiche	ever is furthest aft)	
M.O. 1 2 2 4	<b>3.16</b>	Catamara		every water according the e	ver defined.	
Mu0,1,2,3,4	3.16.1			ave nets covering the a	rea defined:	
Mu0,1,2,3,4	3.16.1 a)	laterally by		, anu		
Mu0,1,2,3,4	3.16.2	lonaitudina	ally by trai	nsverse stations throug	h the forestay base, and the	
	b)	aftermost central nac	point of the celle (non-	ne boom lying fore and -immersed) may satisfy	aft. However, a catamaran with a the regulations for a trimaran	
	3.17	Toe Rail		-		
Mo0,1,2,3	3.17.1		•		eight 25 mm (1"), located as close nd the foredeck from abreast the	
Mo0,1,2,3	3.17.2		nal lifeline	of between 25-50 mm	(1-2") high is permitted in lieu of a	
				th Primary Launch befo		
	3.18	Toilet		,		
MoMu0,1,2	3.18.1	Permanent	tly installe	d toilet		
MoMu3,4	3.18.2		•	d toilet or fitted bucket		
	3.19	Bunks				
MoMu0	3.19.1		•	d bunk for each crewm	ember	
MoMu1,2,3,4	3.19.2	Permanen				
	3.20	Cooking				
MoMu0,1,2,3		Permanent with fuel s	•	<b>.</b>	le of being operated safely at sea,	
	3.21			anks & Drinking Wate	er	
	3.21.1	Drinking		-		
MoMu0	a)	Permanen	tly installe		ater tanks dividing the water supply	
MoMu1	a)	Permanen	tly installe	d delivery pump and wa	ater tanks dividing the water supply	
		into at leas	SU LWO CON	npartments		
				Dago 12		

3.21.2       Drinking Water         a)       Equipment (Which may include watermakers and tanks containing water) permanently installed to provide at least 31 (0.8 US Gal) of drinking water per person per day for the likely duration of the voyage         3.21.3       Emergency Drinking Water         MoMu0       a)       At least 91 (2.4 US Gal) of drinking water for emergency use in a dedicated and sealed container or container(s)         MoMu0       b)       in the absence of a power driven watermaker, at least 10 (0.26 US Gal) per person per day in at least two separate containers shall be provided for the expected duration of the voyage         MoMu0       c)       when a power-driven watermaker is on board, at least 500 ml (0.13 US Gal) per person per day in at least two separate containers shall be provided for the expected duration of the voyage         #**       3.22       Hand Holds         ***       3.23       Bilge Pumps and Buckets         **       3.23.1       two strong buckets, each with a lanyard and of at least 91 (2.4 US Gal) al capacity         MoMu0,1,2       3.23.1       two permanently installed manual bilge pumps, one operable from above, the other from below deck         Mo3Mu0,1,2       3.23.1       provision to pump out all watertight compartments (except those filled with impermeable buoyancy).         **       3.23.2       a) If required permeanently installed bilge pumps shall be operable with all cockpit seats, hatches and companionways shut and with permanently installed discharep pipe	MoMu2,3	a)	Permanently installed delivery pump and water tank(s)
moMu1,2,3         a)		3.21.2	Drinking Water
3.21.3       Emergency Drinking Water         MoMU1,2,3       a)       At least 91 (2.4 US Ga) of drinking water for emergency use in a dedicated and sealed container or container(s)         MoMU0       b)       In the absence of a power driven watermaker, at least 11 (0.26 US Ga) per person per day in at least two separate containers shall be provided for the expected duration of the voyage         MoMu0       c)       when a power-driven watermaker is on board, at least 500 ml (0.13 US Ga) per person per day in at least two separate containers shall be provided for the expected duration of the voyage         MoMu0       d)       facilities shall be provided to collect rainwater for drinking purposes including when dismasted         MoMu0       d)       facilities shall be provided to collect rainwater for drinking purposes including when dismasted         ***       3.22       Hand Holds         ***       3.23.1       two strong buckets, each with a lanyard and of at least 91 (2.4 US Ga)) capacity         Mo3Mu0,1,2       3.23.1       one permanently installed manual bilge pump, one operable from above, the other from below deck         Mo3Mu0,1,2,3,4       d)       a.23.1       provision to pump out all watertight compartments (except those filled with impermanently installed manual bilge pump shall be operable with all cockpit seats, hatches and companionways shut and with permanently installed discharge pipe(s) of sufficient capacity         ***       3.23.1       provision to pump out all watertight compartments (except those	MoMu0	a)	permanently installed to provide at least 3 I (0.8 US Gal) of drinking water per
MoMu1,2,3       a)       At least 91 (2,4 US Ga <sup>T</sup> ) of drinking water for emergency use in a dedicated and sealed container or container(s)         MoMu0       b)       in the absence of a power driven watermaker, at least 11 (0.26 US Gal) per person per day in a tleast two separate containers shall be provided for the expected duration of the voyage         MoMu0       c)       when a power-driven watermaker is on board, at least 500 ml (0.13 US Gal) per person per day in at least two separate containers shall be provided for the expected duration of the voyage         MoMu0       d)       facilities shall be provided to colect rainwater for drinking purposes including when dismasted         ***       3.23       Bilge Pumps and Buckets         ***       3.23.1       two strong buckets, each with a lanyard and of at least 9 l (2.4 US Gal) capacity         Mo3Mu0,1,2       3.23.1       two strong buckets, each with a lanyard and of at least 9 l (2.4 US Gal) capacity         Mo4       3.23.1       one permanently installed manual bilge pumps, one operable from above, the other from below deck         Mo3Mu0,1,2       3.23.1       one permanently installed manual bilge pump         Mo4       3.23.1       provision to pump out all watertight compartments (except those filled with impermeable buoyancy).         **       3.23.3       Bilge pumps shall be readily accessible for maintenance and for clearing out discharge pipe(s) of sufficient capacity         **       3.23.3       Bilge pumps sha		2 21 2	
MoMu0       b)       and sealed container or container(s)         MoMu0       b)       in the absence of a power driven watermaker, at least 11 (0.26 US Gal) per person per day in at least two separate containers shall be provided for the expected duration of the voyage         MoMu0       c)       when a power-driven watermaker is on board, at least 500 ml (0.13 US Gal) per person per day in at least two separate containers shall be provided for the expected duration of the voyage         MoMu0       d)       facilities shall be provided to collect rainwater for drinking purposes including when dismasted         ***       3.22       Hand Holds         Adequate hand holds fitted below deck       3.23         Bilge Pumps and Buckets       active two strong buckets, each with a lanyard and of at least 9 I (2.4 US Gal) capacity         Mo3Mu0,1,2       3.23.1       two strong buckets, each with a lanyard and of at least 9 I (2.4 US Gal) capacity         Mo4       3.23.1       one permanently installed manual bilge pump         Mo4       3.23.1       one permanently installed bilge pumps shall be operable with all cockpit seats, hatches and companionways shut and with permanently installed bilge pumps shall be operable with all cockpit seats, hatches and companionways shut and with permanently installed bilge pumps shall be capacity         ***       3.23.2       All removable bilge pump handles retained by a lanyard         Gompass       All removable bilge pump handles retained by a lanyard	MoMu1 2 2		
MoMu0       b)       in the absence of a power driven watermaker, at least 11 (1.0.2 US Gal) per person per day in at least two separate containers shall be provided for the expected duration of the voyage         MoMu0       c)       when a power-driven watermaker is on board, at least 500 ml (0.13 US Gal) per person per day in at least two separate containers shall be provided for the expected duration of the voyage         MoMu0       d)       facilities shall be provided to collect rainwater for drinking purposes including when dismasted         **       3.23       Bilge Pumps and Buckets         **       3.23.1       two storog buckets, each with a lanyard and of at least 91 (2.4 US Gal) capacity         Mo3Mu0,1,2       3.23.1       two storog buckets, each with a lanyard and of at least 91 (2.4 US Gal) capacity         Mo3Mu0,1,2       3.23.1       two storog buckets, each with a lanyard and of at least 91 (2.4 US Gal) capacity         Mo4       3.23.1       one permanently installed manual bilge pumps, one operable from above, the other from below deck         Mo3Mu0,1,2       3.23.1       one manual bilge pump         Mo4       3.23.1       one manual bilge pump         Mu0,1,2,3,4       3.23.1       provision to pump out all watertight compartments (except those filled with impermenently installed bilge pumps shall not be connected to cockpit drains and shall not discharge into a Closed Cockpit         **       3.23.2       All required permanently installed bilge pumps shall to	1101101,2,5	a)	
MoMu0     c)     person per day in at least two separate containers shall be provided for the expected duration of the voyage       MoMu0     c)     when a power-driven watermaker is on board, at least 500 ml (0.13 US Gal) per person per day in at least two separate containers shall be provided for the expected duration of the voyage       MoMu0     d)     facilities shall be provided to collect rainwater for drinking purposes including when dismasted       ***     3.22     Hand Holds       ***     3.23     Bilge Pumps and Buckets       ***     3.23.1     two strong buckets, each with a lanyard and of at least 9 I (2.4 US Gal) capacity       Mo3/u0,1,2     3.23.1     two strong buckets, each with a lanyard and of at least 9 I (2.4 US Gal) capacity       Mo3/u0,1,2     3.23.1     one permanently installed manual bilge pump       Mo4     3.23.1     one permanently installed manual bilge pump       Mo4     3.23.1     one permanently installed manual bilge pump       Mu0,1,2,3,4     3.23.1     one permanently installed bilge pumps shall be operable with all cockpit seats, hatches and companionways shut and with permanently installed discharge pipe(s) of sufficient capacity       ***     3.23.2     All required permanently installed bilge pumps shall be operable with all cockpit destarge pipe(s) of sufficient capacity       ***     3.23.5     All required permanently installed bilge pumps shall be operable with all cockpit destarge pipe(s) of sufficient capacity       ***     3.23	ΜοΜμθ	h)	
MoMu0       c)       when a power-driven watermäker is on board, at least 500 ml (0.13 US Ga) per person per day in at least two separate containers shall be provided for the expected duration of the voyage         MoMu0       d)       facilities shall be provided to collect rainwater for drinking purposes including when dismasted         ***       3.22       Hand Holds Adequate hand holds fitted below deck         3.23.1       two strong buckets, each with a lanyard and of at least 9 I (2.4 US Gal) capacity         Mo0,1,2       3.23.1       two strong buckets, each with a lanyard and of at least 9 I (2.4 US Gal) capacity         Mo3Mu0,1,2       3.23.1       one permanently installed manual bilge pumps, one operable from above, the other from below deck         Mo3Mu0,1,2,3,4       3.23.1       one manual bilge pump         b)       one manual bilge pump         b)       one manual bilge pump         Mu0,1,2,3,4       3.23.1         a)       capacity         ***       3.23.2         All required permanently installed bilge pumps shall be operable with all cockpit seats, hatches and companionways shut and with permanently installed discharge pipe(s) of styrificiant capacity         ***       3.23.3       Bilge pumps shall be readily accessible for maintenance and for clearing out desiris         ***       3.23.4       Bilge pump shall be readily accessible for being used as a steering compass: ***         <		5)	person per day in at least two separate containers shall be provided for the
MoMu0       d)       per person per day in at least two separate containers shall be provided for the expected duration of the voyage         MoMu0       d)       facilities shall be provided to collect rainwater for drinking purposes including when dismasted         *** <b>3.22</b> Hand Holds         *** <b>3.23 Bilge Pumps and Buckets</b> ** <b>3.23</b> .       two strong buckets, each with a lanyard and of at least 91 (2.4 US Gal) capacity         Mo0,1,2 <b>3.23.1</b> two permanently installed manual bilge pumps, one operable from above, the other from below deck         Mo3Mu0,1,2, <b>3.23.1</b> one permanently installed manual bilge pump         Mo4 <b>3.23.1</b> one manual bilge pump         b)       provision to pump out all watertight compartments (except those filled with impermeable buoyancy).         *** <b>3.23.4</b> All required permanently installed bilge pumps shall be operable with all cockpit seats, hatches and companionways shut and with permanently installed discharge pipe(s) of sufficient capacity         *** <b>3.23.4</b> Bilge pumps shall be cockpit drains and shall not discharge into a Closed Cockpit         *** <b>3.23.4</b> Compass       All requires compass capable of being used as a stering compass:         *** <b>3.24</b> All requires a person tog aloft in order to lower a sail on each mast         MoMu0,1,2,3	MoMu0	c)	
MoMu0       d)       facilities shall be provided to collect rainwater for drinking purposes including when dismasted         ***       3.22       Hand Holds       Adequate hand holds fitted below deck         ***       3.23       Bilge Pumps and Buckets         ***       3.23.1       two strong buckets, each with a lanyard and of at least 91 (2.4 US Gal) capacity         Mo0,1,2       3.23.1       two permanently installed manual bilge pumps, one operable from above, the other from below deck         Mo3Mu0,1,2       3.23.1       one manual bilge pump         b)       one manual bilge pump         b)       provision to pump out all watertight compartments (except those filled with impermeable buoyancy).         ***       3.23.1       provision to pump out all watertight compartments (except those filled with impermeable buoyancy).         ***       3.23.4       Bilge pumps shall be connected to cockpit drains and shall not discharge inito a Closed Cockpit         ***       3.23.5       All removable bilge pump handles retained by a lanyard         MoMu0,1,2,3       a       Marine magnetic compass capable of being used as a steering compass:         ***       3.23.5       All removable bilge pump handles retained by a lanyard         Compass       Marine magnetic compass capable of being used as a steering compass:         ***       3.24       Compass		-,	per person per day in at least two separate containers shall be provided for the
<ul> <li>Adequate hand holds fitted below deck</li> <li>3.23 Bilge Pumps and Buckets</li> <li>3.23.1 two strong buckets, each with a lanyard and of at least 91 (2.4 US Gal) capacity</li> <li>Mo0,1,2</li> <li>3.23.1 two permanently installed manual bilge pumps, one operable from above, the other from below deck</li> <li>Mo3Mu0,1,2</li> <li>3.23.1 one manual bilge pump</li> <li>Mo4</li> <li>3.23.1 provision to pump out all watertight compartments (except those filled with impermeable buoyancy).</li> <li>**</li> <li>3.23.2 All required permanently installed bilge pumps shall be operable with all cockpit seats, hatches and companionways shut and with permanently installed discharge pipe(s) of sufficient capacity</li> <li>**</li> <li>3.23.3 Bilge pumps shall not be connected to cockpit drains and shall not discharge into a Closed Cockpit</li> <li>***</li> <li>3.23.4 Bilge pumps shall be readily accessible for maintenance and for clearing out debris</li> <li>**</li> <li>3.23.5 All removable bilge pump handles retained by a lanyard</li> <li>3.24 Compass</li> <li>MoMu0,1,2,3</li> <li>a) Marine magnetic compass capable of being used as a steering compass: ndependent of any power supply, correctly adjusted with deviation card</li> <li>a second compass which may be hand-held and/or electronic</li> <li>Halyards.</li> <li>**</li> <li>a) A minimum of two halyards, each capable of hoisting a sail, on each mast No halyard shall be locked, lashed or otherwise secured to the mast in a way that requires a person to go aloft in order to lower a sail in a controlled manner, except for a headsail in use with a furling device.</li> <li>Bow Fairlead</li> <li>Bow Fairlead</li> <li>Bow Fairlead</li> <li>S.27.1 Navigation Lights</li> <li>3.27.2 mounted above sheerline and so that they will not be masked by sails or the heeling of the boat</li> </ul>	MoMu0	d)	facilities shall be provided to collect rainwater for drinking purposes including
3.23       Bilge Pumps and Buckets         ***       3.23.1       two strong buckets, each with a lanyard and of at least 91 (2.4 US Gal) capacity         Mo0,1,2       3.23.1       two permanently installed manual bilge pumps, one operable from above, the other from below deck         Mo3Mu0,1,2       3.23.1       one permanently installed manual bilge pump         Mo4       3.23.1       one manual bilge pump         Mo4       3.23.1       one manual bilge pump         Mu0,1,2,3,4       3.23.1       provision to pump out all watertight compartments (except those filled with impermaently installed bilge pumps shall be operable with all cockpit seats, hatches and companionways shut and with permanently installed discharge pipe(s) of sufficient capacity         ***       3.23.5       All required permanently installed bilge pumps shall be operable with all cockpit seats, hatches and companionways shut and with permanently installed discharge pipe(s) of sufficient capacity         ***       3.23.4       Bilge pumps shall not be connected to cockpit drains and shall not discharge into a Closed Cockpit         ***       3.23.5       All removable bilge pump handles retained by a lanyard         ***       3.23.5       All removable bilge pump handles retained by a lanyard         ***       3.24       Compass         MoMu0,1,2,3       a)       Marine magnetic scenring compass; independent of any power supply, correctly adjusted with deviation card <td></td> <td>3.22</td> <td>Hand Holds</td>		3.22	Hand Holds
<ul> <li>** 3.23.1 two strong buckets, each with a lanyard and of at least 9 l (2.4 US Gal) capacity capacity</li> <li>Mo0,1,2</li> <li>3.23.1 two permanently installed manual bilge pumps, one operable from above, the other from below deck one permanently installed manual bilge pump</li> <li>Mo4</li> <li>3.23.1 one permanently installed manual bilge pump</li> <li>Mu0,1,2,3,4</li> <li>3.23.1 provision to pump out all watertight compartments (except those filled with impermeable buoyancy).</li> <li>**</li> <li>3.23.2 All required permanently installed bilge pumps shall be operable with all cockpit seats, hatches and companionways shut and with permanently installed discharge pipe(s) of sufficient capacity</li> <li>**</li> <li>3.23.3 Bilge pumps shall not be connected to cockpit drains and shall not discharge into a Closed Cockpit</li> <li>**</li> <li>3.23.5 All renovable bilge pump handles retained by a lanyard</li> <li>Compass</li> <li>MoMu0,1,2,3</li> <li>a) Marine magnetic compass capable of being used as a steering compass:</li> <li>Permanently installed marine magnetic steering compass, independent of any power supply, correctly adjusted with deviation card</li> <li>a a second compass which may be hand-held and/or electronic</li> <li>3.25</li> <li>Halyards.</li> <li>A minimum of two halyards, each capable of hoisting a sail, on each mast No halyard shall be locked, lashed or otherwise secured to the mast in a way that requires a person to go aloft in order to lower a sail in a controlled manner, except for a headsail in use with a furling device.</li> <li>3.26</li> <li>Bow Fairlead Bow fairlead Al code or closable and a cleat or securing arrangement, suitable for towing, permanently installed</li> <li>3.27.1 that conform to the International Regulations for Preventing Collisions at Sea (Part C and Technical Annex I) and shall be exhibited as required by those regulations.</li> <li>***</li> <li>3.27.2 mount</li></ul>	**		Adequate hand holds fitted below deck
a)       capacity         Mo0,1,2       3.23.1         two permanently installed manual bilge pumps, one operable from above, the other from below deck         Mo3Mu0,1,2       3.23.1         one permanently installed manual bilge pump         Mo4       3.23.1         one manual bilge pump         b)       provision to pump out all watertight compartments (except those filled with impermeable buoyancy).         **       3.23.2         All required permanently installed bilge pumps shall be operable with all cockpit seats, hatches and companionways shut and with permanently installed discharge pipe(s) of sufficient capacity         **       3.23.3         Bilge pumps shall not be connected to cockpit drains and shall not discharge into a Closed Cockpit         ***       3.23.5         All removable bilge pump handles retained by a lanyard         3.24       Compass         MoMu0,1,2,3       a)         Marine magnetic compass capable of being used as a steering compass:         b)       Permanently installed marine magnetic steering compass, independent of any power supply, correctly adjusted with deviation card         a       a second compass which may be hand-held and/or electronic         3.25       Halyards.         **       a)         MoMu0,1,2,3       b)         b)       A			
Mo0,1,2       3.23.1       two permanently installed manual bilge pumps, one operable from above, the other from below deck         Mo3Mu0,1,2       3.23.1       one permanently installed manual bilge pump         Mo4       3.23.1       one manual bilge pump         Mo4       3.23.1       one manual bilge pump         Mo4       3.23.1       provision to pump out all watertight compartments (except those filled with impermeable buoyancy).         ***       3.23.2       All required permanently installed bilge pumps shall be operable with all cockpit seats, hatches and companionways shut and with permanently installed discharge pipe(s) of sufficient capacity         ***       3.23.5       All required permanently installed bilge pumps shall be ockpit drains and shall not discharge into a Closed Cockpit         ***       3.23.5       All removable bilge pump handles retained by a lanyard         3.24       Compass         MoMu0,1,2,3       a)       Marine magnetic compass capable of being used as a steering compass:         **       b)       Permanently installed marine magnetic steering compass, independent of any power supply, correctly adjusted with deviation card         a)       A minimum of two halyards, each capable of hoisting a sail, on each mast         MoMu0,1,2,3       b)       No halyard shall be locked, lashed or otherwise secured to the mast in a way that requires a person to go aloft in order to lower a sail in a controlled manner, except for a heads	**		
b)       other from below deck         Mo3Mu0,1,2       3.23.1         Mo4       3.23.1         Mo4       3.23.1         Mu0,1,2,3,4       3.23.1         yrovision to pump out all watertight compartments (except those filled with impermeable buoyancy).         ***       3.23.2         All required permanently installed bilge pumps shall be operable with all cockpit seats, hatches and companiomways shut and with permanently installed discharge pipe(s) of sufficient capacity         ***       3.23.5         Bilge pumps shall not be connected to cockpit drains and shall not discharge into a Closed Cockpit         ***       3.23.5         All removable bilge pump handles retained by a lanyard         Compass         MoMu0,1,2,3         a)       A minimum of two halyards, each capable of being used as a steering compass: Permanently installed marine magnetic steering compass, independent of any power supply, correctly adjusted with deviation card         a       A minimum of two halyards, each capable of holisting a sail, on each mast in a way that requires a person to go aloft in order to lower a sail in a controlled manner, except for a headsail in use with a furling device.         Mo0       3.27         Mo1       Bow Fairlead Bow fairlead, closed or closable and a cleat or securing arrangement, suitable for towing, permanently installed         Mo4       3.27.1       that conform to the Internationa		-	
Mo3Mu0,1,2       3.23.1       one permanently installed manual bilge pump         Mo4       3.23.1       one manual bilge pump         Mu0,1,2,3,4       3.23.1       provision to pump out all watertight compartments (except those filled with impermeable buoyancy).         ***       3.23.2       All required permanently installed bilge pumps shall be operable with all cockpit seats, hatches and companionways shut and with permanently installed discharge pipe(5) of sufficient capacity         ***       3.23.3       Bilge pumps shall not be connected to cockpit drains and shall not discharge into a Closed Cockpit         ***       3.23.4       Bilge pumps shall be readily accessible for maintenance and for clearing out debris         ***       3.23.5       All removable bilge pump handles retained by a lanyard         3.24       Compass         MoMu0,1,2,3       a)       Marine magnetic compass capable of being used as a steering compass: Permanently installed marine magnetic steering compass, independent of any power supply, correctly adjusted with deviation card         MoMu0,1,2,3       c)       a second compass which may be hand-held and/or electronic         ***       a.26       Bow Fairlead         MoMu0,1,2,3       b)       No halyard shall be locked, lashed or otherwise secured to the mast in a way that requires a person to go aloft in order to lower a sail in a controlled manner, except for a headsail in use with a furling device.         8.26       Bow Fai	Mo0,1,2		
Mo4       3.23.1       one manual bilge pump         Mu0,1,2,3,4       3.23.1       provision to pump out all watertight compartments (except those filled with impermeable buoyancy).         ***       3.23.2       All required permanently installed bilge pumps shall be operable with all cockpit seats, hatches and companionways shut and with permanently installed discharge pipe(s) of sufficient capacity         ***       3.23.3       Bilge pumps shall not be connected to cockpit drains and shall not discharge into a Closed Cockpit         ***       3.23.5       All removable bilge pump handles retained by a lanyard         3.23.4       Bilge pumps shall be readily accessible for maintenance and for clearing out debris         ***       3.23.5       All removable bilge pump handles retained by a lanyard         3.24       Compass       Marine magnetic compass capable of being used as a steering compass; independent of any power supply, correctly adjusted with deviation card         MoMu0,1,2,3       a)       A minimum of two halyards, each capable of hoisting a sail, on each mast         MoMu0,1,2,3       b)       No halyard shall be locked, lashed or otherwise secured to the mast in a way that requires a person to go aloft in order to lower a sail in a controlled manner, except for a headsail in use with a furling device.         3.26       Bow Fairlead       Bow fairlead, closed or closable and a cleat or securing arrangement, suitable for towing, permanently installed         Mo00       3.27.1	M-2M-0 1 2		
b)       3.23.1       provision to pump out all watertight compartments (except those filled with impermeable buoyancy).         ***       3.23.2       All required permanently installed bilge pumps shall be operable with all cockpit seats, hatches and companionways shut and with permanently installed discharge pipe(s) of sufficient capacity         ***       3.23.3       Bilge pumps shall not be connected to cockpit drains and shall not discharge into a Closed Cockpit         ***       3.23.4       Bilge pumps shall not be connected to cockpit drains and shall not discharge into a Closed Cockpit         ***       3.23.5       All removable bilge pump handles retained by a lanyard         3.23.4       Bilge pumps shall be readily accessible for maintenance and for clearing out debris         ***       3.23.5       All removable bilge pump handles retained by a lanyard         3.24       Compass       Marine magnetic compass capable of being used as a steering compass: Permanently installed marine magnetic steering compass, independent of any power supply, correctly adjusted with deviation card         ***       a)       A minimum of two halyards, each capable of hoisting a sail, on each mast No halyard shall be locked, lashed or otherwise secured to the mast in a way that requires a person to go aloft in order to lower a sail in a controlled manner, except for a headsail in use with a furling device.         ***       3.27.1       that conform to the International Regulations for Preventing Collisions at Sea (Part C and Technical Annex I) and shall be exhibited as required by those r		b)	
Mu0,1,2,3,4       3.23.1       provision to pump out all watertight compartments (except those filled with impermeable buoyancy).         ***       3.23.2       All required permanently installed bilge pumps shall be operable with all cockpit seats, hatches and companionways shut and with permanently installed discharge pipe(s) of sufficient capacity         ***       3.23.3       Bilge pumps shall not be connected to cockpit drains and shall not discharge into a Closed Cockpit         ***       3.23.5       All removable bilge pump handles retained by a lanyard         ***       3.23.5       All removable bilge pump handles retained by a lanyard         ***       3.23.5       All removable bilge pump handles retained by a lanyard         ***       3.23.6       Ompass         MoMu0,1,2,3       a)       Marine magnetic compass capable of being used as a steering compass: Permanently installed marine magnetic steering compass, independent of any power supply, correctly adjusted with deviation card         **       a)       c)       a second compass which may be hand-held and/or electronic         ***       a)       A minimum of two halyards, each capable of hoisting a sail, on each mast         MoMu0,1,2,3       b)       No halyard shall be locked, lashed or otherwise secured to the mast in a way that requires a person to go aloft in order to lower a sail in a controlled manner, except for a headsail in use with a furling device.         **       a)       Surgetinead, closed or clo	M04		one manual bilge pump
<ul> <li>impermeable buoyancy).</li> <li>3.23.2 All required permanently installed bilge pumps shall be operable with all cockpit seats, hatches and companionways shut and with permanently installed discharge pipe(s) of sufficient capacity</li> <li>3.23.3 Bilge pumps shall not be connected to cockpit drains and shall not discharge into a Closed Cockpit</li> <li>3.23.4 Bilge pumps shall be readily accessible for maintenance and for clearing out debris</li> <li>3.23.5 All removable bilge pump handles retained by a lanyard</li> <li>3.24 Compass</li> <li>MoMu0,1,2,3         <ul> <li>a) Marine magnetic compass capable of being used as a steering compass; independent of any power supply, correctly adjusted with deviation card</li> <li>a second compass which may be hand-held and/or electronic</li> </ul> </li> <li>MoMu0,1,2,3         <ul> <li>b) Permanently installed bilge to compass which may be hand-held and/or telectronic</li> <li>3.25 Halyards.</li> <li>a) A minimum of two halyards, each capable of hoisting a sail, on each mast No halyard shall be locked, lashed or otherwise secured to the mast in a way that requires a person to go aloft in order to lower a sail in a controlled manner, except for a headsail in use with a furling device.</li> </ul> </li> <li>MoO</li> <li>MoO</li> <li>a.27 Navigation Lights         <ul> <li>a.27.1 that conform to the International Regulations for Preventing Collisions at Sea (Part C and Technical Annex I) and shall be exhibited as required by those regulations.</li> </ul> </li> </ul>	ΜμΩ 1 2 3 4		provision to pump out all watertight compartments (except those filled with
<ul> <li>**</li> <li>3.23.2 All required permanently installed bilge pumps shall be operable with all cockpit seats, hatches and companionways shut and with permanently installed discharge pipe(s) of sufficient capacity</li> <li>**</li> <li>3.23.3 Bilge pumps shall not be connected to cockpit drains and shall not discharge into a Closed Cockpit</li> <li>**</li> <li>3.23.4 Bilge pumps shall be readily accessible for maintenance and for clearing out debris</li> <li>3.23.5 All removable bilge pump handles retained by a lanyard</li> <li>3.24 Compass</li> <li>MoMu0,1,2,3</li> <li>a) Marine magnetic compass capable of being used as a steering compass:</li> <li>Permanently installed marine magnetic steering compass, independent of any power supply, correctly adjusted with deviation card</li> <li>a second compass which may be hand-held and/or electronic</li> <li>3.25 Halyards.</li> <li>a) A minimum of two halyards, each capable of hoisting a sail, on each mast</li> <li>No halyard shall be locked, lashed or otherwise secured to the mast in a way that requires a person to go aloft in order to lower a sail in a controlled manner, except for a headsail in use with a furling device.</li> <li>Bow Fairlead</li> <li>Bow Fairlead</li> <li>Bow Fairlead</li> <li>S.27.1 that conform to the International Regulations for Preventing Collisions at Sea (Part C and Technical Annex I) and shall be exhibited as required by those regulations.</li> <li>**</li> </ul>	Mu0,1,2,3,7		
<ul> <li>seats, hatches and companionways shut and with permanently installed discharge pipe(s) of sufficient capacity</li> <li>3.23.3 Bilge pumps shall not be connected to cockpit drains and shall not discharge into a Closed Cockpit</li> <li>3.23.4 Bilge pumps shall be readily accessible for maintenance and for clearing out debris</li> <li>3.23.5 All removable bilge pump handles retained by a lanyard</li> <li>3.24 Compass</li> <li>MoMu0,1,2,3</li> <li>a) Marine magnetic compass capable of being used as a steering compass:</li> <li>Permanently installed marine magnetic steering compass, independent of any power supply, correctly adjusted with deviation card</li> <li>MoMu0,1,2,3</li> <li>c) a second compass which may be hand-held and/or electronic</li> <li>3.25 Halyards.</li> <li>a) A minimum of two halyards, each capable of hoisting a sail, on each mast</li> <li>No halyard shall be locked, lashed or otherwise secured to the mast in a way that requires a person to go aloft in order to lower a sail in a controlled manner, except for a headsail in use with a furling device.</li> <li>3.26 Bow Fairlead</li> <li>Bow fairlead, closed or closable and a cleat or securing arrangement, suitable for towing, permanently installed</li> <li>3.27 Navigation Lights</li> <li>3.27.1 that conform to the International Regulations for Preventing Collisions at Sea (Part C and Technical Annex 1) and shall be exhibited as required by those regulations.</li> <li>**</li> </ul>	**		
<ul> <li>Bilge pumps shall not be connected to cockpit drains and shall not discharge into a Closed Cockpit</li> <li>3.23.4 Bilge pumps shall be readily accessible for maintenance and for clearing out debris</li> <li>3.23.5 All removable bilge pump handles retained by a lanyard</li> <li>3.24 Compass</li> <li>MoMu0,1,2,3</li> <li>a) Marine magnetic compass capable of being used as a steering compass: Permanently installed marine magnetic steering compass, independent of any power supply, correctly adjusted with deviation card</li> <li>a second compass which may be hand-held and/or electronic</li> <li>3.25 Halyards.</li> <li>a) MoMu0,1,2,3</li> <li>b) No halyard shall be locked, lashed or otherwise secured to the mast in a way that requires a person to go aloft in order to lower a sail in a controlled manner, except for a headsail in use with a furling device.</li> <li>3.26 Bow Fairlead</li> <li>Bow Fairlead, closed or closable and a cleat or securing arrangement, suitable for towing, permanently installed</li> <li>3.27.1 that conform to the International Regulations for Preventing Collisions at Sea (Part C and Technical Annex I) and shall be exhibited as required by those regulations.</li> <li>***</li> <li>3.27.2</li> </ul>			seats, hatches and companionways shut and with permanently installed
**       3.23.4       Bilge pumps shall be readily accessible for maintenance and for clearing out debris         **       3.23.5       All removable bilge pump handles retained by a lanyard         3.24       Compass         MoMu0,1,2,3       a)       Marine magnetic compass capable of being used as a steering compass:         Permanently installed marine magnetic steering compass, independent of any power supply, correctly adjusted with deviation card         MoMu0,1,2,3       c)       a second compass which may be hand-held and/or electronic         3.25       Halyards.         **       a)       A minimum of two halyards, each capable of hoisting a sail, on each mast         MoMu0,1,2,3       b)       No halyard shall be locked, lashed or otherwise secured to the mast in a way that requires a person to go aloft in order to lower a sail in a controlled manner, except for a headsail in use with a furling device.         8.26       Bow Fairlead       Bow fairlead, closed or closable and a cleat or securing arrangement, suitable for towing, permanently installed         8.27       Navigation Lights       3.27.1       that conform to the International Regulations for Preventing Collisions at Sea (Part C and Technical Annex I) and shall be exhibited as required by those regulations.         ***       3.27.2       mounted above sheerline and so that they will not be masked by sails or the heeling of the boat	**	3.23.3	
**       3.23.5       All removable bilge pump handles retained by a lanyard         3.24       Compass         MoMu0,1,2,3       a)       Marine magnetic compass capable of being used as a steering compass:         b)       Permanently installed marine magnetic steering compass, independent of any power supply, correctly adjusted with deviation card         MoMu0,1,2,3       c)       a second compass which may be hand-held and/or electronic         **       a)       A minimum of two halyards, each capable of hoisting a sail, on each mast         MoMu0,1,2,3       b)       No halyard shall be locked, lashed or otherwise secured to the mast in a way that requires a person to go aloft in order to lower a sail in a controlled manner, except for a headsail in use with a furling device.         MoO <b>3.26 Bow Fairlead</b> Bow fairlead, closed or closable and a cleat or securing arrangement, suitable for towing, permanently installed <b>3.27 Navigation Lights</b> 3.27.1         **       3.27.2       mounted above sheerline and so that they will not be masked by sails or the heeling of the boat			
3.24CompassMoMu0,1,2,3 **a)Marine magnetic compass capable of being used as a steering compass: Permanently installed marine magnetic steering compass, independent of any power supply, correctly adjusted with deviation cardMoMu0,1,2,3c)a second compass which may be hand-held and/or electronic3.25Halyards.**a)A minimum of two halyards, each capable of hoisting a sail, on each mast b)MoMu0,1,2,3b)No halyard shall be locked, lashed or otherwise secured to the mast in a way that requires a person to go aloft in order to lower a sail in a controlled manner, except for a headsail in use with a furling device.Mo03.26Bow Fairlead Bow fairlead, closed or closable and a cleat or securing arrangement, suitable for towing, permanently installed3.27Navigation Lights 3.27.1that conform to the International Regulations for Preventing Collisions at Sea (Part C and Technical Annex I) and shall be exhibited as required by those regulations.**3.27.2mounted above sheerline and so that they will not be masked by sails or the heeling of the boat	**	3.23.4	
MoMu0,1,2,3 **a) b)Marine magnetic compass capable of being used as a steering compass: Permanently installed marine magnetic steering compass, independent of any 	**	3.23.5	All removable bilge pump handles retained by a lanyard
<ul> <li>**</li> <li>b) Permanently installed marine magnetic steering compass, independent of any power supply, correctly adjusted with deviation card         <ul> <li>a second compass which may be hand-held and/or electronic</li> <li>3.25</li> <li>Halyards.</li> <li>a) A minimum of two halyards, each capable of hoisting a sail, on each mast</li> <li>b) No halyard shall be locked, lashed or otherwise secured to the mast in a way that requires a person to go aloft in order to lower a sail in a controlled manner, except for a headsail in use with a furling device.</li> </ul> </li> <li>Mo0</li> <li>Mo0</li> <li>3.26 Bow Fairlead Bow fairlead, closed or closable and a cleat or securing arrangement, suitable for towing, permanently installed</li> <li>3.27 Navigation Lights</li> <li>3.27.1 that conform to the International Regulations for Preventing Collisions at Sea (Part C and Technical Annex I) and shall be exhibited as required by those regulations.</li> <li>**</li> <li>3.27.2 mounted above sheerline and so that they will not be masked by sails or the heeling of the boat</li> </ul>		3.24	Compass
MoMu0,1,2,3c)a second compass which may be hand-held and/or electronic3.25Halyards.**a)A minimum of two halyards, each capable of hoisting a sail, on each mast No halyard shall be locked, lashed or otherwise secured to the mast in a way that requires a person to go aloft in order to lower a sail in a controlled manner, except for a headsail in use with a furling device.Mo03.26Bow Fairlead Bow fairlead, closed or closable and a cleat or securing arrangement, suitable for towing, permanently installedMo13.27Navigation Lights 3.27.1**3.27.2mounted above sheerline and so that they will not be masked by sails or the heeling of the boat			
MoMu0,1,2,3c)a second compass which may be hand-held and/or electronic3.25Halyards.**a)A minimum of two halyards, each capable of hoisting a sail, on each mastMoMu0,1,2,3b)No halyard shall be locked, lashed or otherwise secured to the mast in a way that requires a person to go aloft in order to lower a sail in a controlled manner, except for a headsail in use with a furling device.Mo03.26Bow Fairlead Bow fairlead, closed or closable and a cleat or securing arrangement, suitable for towing, permanently installedMo13.27Navigation Lights 3.27.1**3.27.2mounted above sheerline and so that they will not be masked by sails or the heeling of the boat	**	b)	
**       3.25       Halyards.         **       a)       A minimum of two halyards, each capable of hoisting a sail, on each mast         MoMu0,1,2,3       b)       No halyard shall be locked, lashed or otherwise secured to the mast in a way that requires a person to go aloft in order to lower a sail in a controlled manner, except for a headsail in use with a furling device.         MoO       3.26       Bow Fairlead         Bow fairlead, closed or closable and a cleat or securing arrangement, suitable for towing, permanently installed         3.27       Navigation Lights         3.27.1       that conform to the International Regulations for Preventing Collisions at Sea (Part C and Technical Annex I) and shall be exhibited as required by those regulations.         **       3.27.2       mounted above sheerline and so that they will not be masked by sails or the heeling of the boat	MaMuO 1 2 2		
<ul> <li>** a) A minimum of two halyards, each capable of hoisting a sail, on each mast No halyard shall be locked, lashed or otherwise secured to the mast in a way that requires a person to go aloft in order to lower a sail in a controlled manner, except for a headsail in use with a furling device.</li> <li>3.26 Bow Fairlead Bow fairlead, closed or closable and a cleat or securing arrangement, suitable for towing, permanently installed</li> <li>3.27 Navigation Lights</li> <li>3.27.1 that conform to the International Regulations for Preventing Collisions at Sea (Part C and Technical Annex I) and shall be exhibited as required by those regulations.</li> <li>** 3.27.2 mounted above sheerline and so that they will not be masked by sails or the heeling of the boat</li> </ul>	MOMU0,1,2,3	-	
MoMu0,1,2,3b)No halyard shall be locked, lashed or otherwise secured to the mast in a way that requires a person to go aloft in order to lower a sail in a controlled manner, except for a headsail in use with a furling device.Mo0 <b>3.26Bow Fairlead</b> Bow fairlead, closed or closable and a cleat or securing arrangement, suitable for towing, permanently installedMo1 <b>3.27Navigation Lights</b> (Part C and Technical Annex I) and shall be exhibited as required by those regulations.**3.27.2mounted above sheerline and so that they will not be masked by sails or the heeling of the boat	**		•
<ul> <li>Mo0</li> <li>Mo0</li> <li><b>3.26</b> Bow Fairlead Bow fairlead, closed or closable and a cleat or securing arrangement, suitable for towing, permanently installed</li> <li><b>3.27</b> Navigation Lights</li> <li>3.27.1 that conform to the International Regulations for Preventing Collisions at Sea (Part C and Technical Annex I) and shall be exhibited as required by those regulations.</li> <li>**</li> <li>3.27.2 mounted above sheerline and so that they will not be masked by sails or the heeling of the boat</li> </ul>			
Mo0       3.26       Bow Fairlead Bow fairlead, closed or closable and a cleat or securing arrangement, suitable for towing, permanently installed         3.27       Navigation Lights         3.27.1       that conform to the International Regulations for Preventing Collisions at Sea (Part C and Technical Annex I) and shall be exhibited as required by those regulations.         **       3.27.2         mounted above sheerline and so that they will not be masked by sails or the heeling of the boat	1101100717275	5)	that requires a person to go aloft in order to lower a sail in a controlled
Mo0Bow fairlead, closed or closable and a cleat or securing arrangement, suitable for towing, permanently installed3.27Navigation Lights that conform to the International Regulations for Preventing Collisions at Sea (Part C and Technical Annex I) and shall be exhibited as required by those regulations.**3.27.2mounted above sheerline and so that they will not be masked by sails or the heeling of the boat			
<ul> <li>for towing, permanently installed</li> <li>3.27</li> <li>3.27.1</li> <li>that conform to the International Regulations for Preventing Collisions at Sea (Part C and Technical Annex I) and shall be exhibited as required by those regulations.</li> <li>**</li> <li>3.27.2</li> <li>mounted above sheerline and so that they will not be masked by sails or the heeling of the boat</li> </ul>	Ma	3.26	
3.27       Navigation Lights         3.27.1       that conform to the International Regulations for Preventing Collisions at Sea (Part C and Technical Annex I) and shall be exhibited as required by those regulations.         **       3.27.2         mounted above sheerline and so that they will not be masked by sails or the heeling of the boat	MOU		
<ul> <li>** 3.27.1 that conform to the International Regulations for Preventing Collisions at Sea (Part C and Technical Annex I) and shall be exhibited as required by those regulations.</li> <li>** 3.27.2 mounted above sheerline and so that they will not be masked by sails or the heeling of the boat</li> </ul>		3 27	
<ul> <li>(Part C and Technical Annex I) and shall be exhibited as required by those regulations.</li> <li>3.27.2 mounted above sheerline and so that they will not be masked by sails or the heeling of the boat</li> </ul>			
<ul> <li>** 3.27.2 regulations.</li> <li>** and so that they will not be masked by sails or the heeling of the boat</li> </ul>		5.27.1	
** 3.27.2 mounted above sheerline and so that they will not be masked by sails or the heeling of the boat			, , , , , , , , , , , , , , , , , , , ,
heeling of the boat	**	3.27.2	
MoMu0,1,2,3 3.27.3 reserve lights having the same specifications as above, and that can be			heeling of the boat
	MoMu0,1,2,3	3.27.3	reserve lights having the same specifications as above, and that can be

		powered independently
**	3.27.4	spare bulbs (not required for LED)
	3.28	Engines, Generators, Fuel
**	3.28.1	Propulsion Engines
	a)	engines and associated systems installed in accordance with their manufacturers' guidelines and suitable for the size and intended use of the
		boat
MoMu0,1,2,3	b)	an engine which provides a minimum speed in knots of (1.8 x $\sqrt{LWL}$ in
M 0 4 214 0	· · ·	metres) or ( $\sqrt{LWL}$ in feet)
Mo0,1,2Mu0	c)	inboard engine
Mu1,2,3	c)	inboard engine, however if less than 12.0 m (39'-4") LH either an inboard engine, or an outboard engine together with permanently installed power supply systems.
Mo3	c)	supply systems either an inboard or outboard engine, with associated power supply systems,
1105	0	all securely fastened
**	d)	an inboard combustion engine shall have a permanently installed exhaust,
		cooling system, fuel supply, fuel tank(s) and shall have adequate heavy
		weather protection
**	e)	an inboard electrical engine, when fitted, shall be provided with a permanently
		installed power supply, adequate heavy weather protection and have an engine
		control system.
**	3.28.2	Generator
		If an optional generator separate from the propulsion engine is carried, it shall be installed in accordance with the manufacturer's guidelines
	3.28.3	Liquid Fuel Systems
MoMu0,1,2,3	a)	All fuel tanks for storage of liquid fuels shall be rigid (but may have
		permanently installed flexible linings) and shall have a shutoff valve
MoMu0,1,2,3	b)	At the start a boat with a combustion engine shall carry sufficient fuel to meet
		charging requirements for the duration of the race and to motor at the above
		minimum speed for at least 5 hours
	3.28.4	Battery Systems
MoMu0,1,2,3	a)	a dedicated engine/generator starting battery when an electric starter is the
**	b)	only method for starting the engine and/or separate generator batteries installed after 2011 shall be of the sealed type from which liquid
	b)	electrolyte cannot escape
**	c)	At the start a boat with an electric engine shall carry sufficient capacity to meet
	0)	electrical requirements for the duration of the race and to motor at the above
		minimum speed for at least 5 hours
	3.29	Communications Equipment, GPS, Radar, AIS
MoMu0,1,2,3	3.29.1	a marine radio transceiver with an emergency antenna when the regular
		antenna depends upon the mast
MoMu0,1,2,3	3.29.2	if the marine radio transceiver is a VHF:
MoMu0,1,2,3	a)	a minimum rated output power of 25 W
MoMu0,1,2	b)	a masthead antenna not less than 38 cm (15") in length and co-axial feeder cable with not more than 40% power loss
MoMu3	b)	a masthead antenna and co-axial feeder cable with not more than 40% power
	5)	loss
MoMu1,2,3	c)	be DSC capable if installed after 2015
MoMu1,2,3	d)	DSC capable VHF transceivers shall be programmed with an assigned MMSI
		(unique to the boat), be connected to a GPS receiver and be capable of making
		distress alert calls as well as sending and receiving a DSC position report with
MaNA O		another DSC equipped station
MoMu0	e)	a marine VHF DSC radio covering all international and US marine channels and
MoMu0	3.29.3	meeting ITU class D at least two hand-held satellite telephones, watertight or with waterproof
nondo	a)	covers and internal batteries. When not in use each to be stowed in a grab bag
	~)	(see OSR 4.21)
	-	

	MoMu1	3.29.3 b)	One hand-held satellite telephone, watertight or with waterproof cover and internal battery.
	MoMu0	3.29.4	at least two hand-held marine VHF transceivers each with min 5 W output
			power, watertight or with waterproof covers. When not in use to be stowed in
	MoMu1,2,3,4	3.29.5	a grab bag (see OSR 4.21) a hand-held marine VHF transceiver, watertight or with a waterproof cover.
		012010	When not in use to be stowed in a grab bag or emergency container (see OSR
	**	3.29.6	4.21) a second radio receiver, which may be the handheld VHF in 3.29.5 above,
		5.29.0	capable of receiving weather bulletins
	MoMu0	3.29.7	a direction-finding radio receiver operating on 121.5 MHz to take a bearing on
			a PLB or EPIRB, or an alternative device for crew overboard location when each crew member has an appropriate personal unit (see OSR 4.22.1);
_	MoMu3	3.29.8	a GPS
	MoMu0	3.29.9	a satellite device able to send and receive data and a tracking device shall be
			permanently installed and permanently powered up for the duration of the race and for which the race committee shall have polling authority.
-	MoMu0	3.29.10	an MF/HF marine SSB transceiver (GMDSS/DSC) with at least 125 W
			transmitter power and frequency range from at least 1.6 to 29.9 MHz with permanently installed antenna and earth.
	MoMu0	3.29.11	an active radar set permanently installed either:
	MoMu0	a)	a pulse (magnetron) unit with not less than 4 kW PEP and an antenna unit with
	MoMu0	b)	a maximum dimension not less than 533 mm; or a frequency modulated continuous wave (FMCW) Broadband Radar™ unit. The
		2)	radar antenna unit shall remain essentially horizontal when the boat is heeled
			and at least 7 m (23') above the water. Installations in place before January
	Mu0	3.29.12	2006 shall comply as closely as possible with OSR 3.29.11 a). a class A AIS Transponder which either:
	Mo0,1,2,3Mu1,	3.29.13	an AIS Transponder which either:
	2,3 MoMu0,1,2,3	a)	shares the masthead VHF antenna via a low loss AIS antenna splitter; or
	MoMu0,1,2,3	b)	has a dedicated AIS antenna not less than 38 cm (15") in length mounted with
			its base not less than 3 m (10') above the Waterline and co-axial feeder cable with not more than 40% power loss
			with hot more than 40% power loss
			SECTION 4 - PORTABLE EQUIPMENT A boat shall have:
		4.01	Sail Letters & Numbers
	**	4.01.1	Identification on sails which complies with RRS 77 and RRS Appendix G
	MoMu0,1,2,3	4.01.2	An alternative means of displaying identification as required under RRS Appendix G for a mainsail, to be displayed when none of the numbered sails
			are set
	MoMu0	<b>4.02</b> 4.02.1	<b>Search and Rescue Visibility</b> A 4 m <sup>2</sup> (43 ft <sup>2</sup> ) area of highly-visible pink, orange or yellow on the coachroof
	Momuo	4.02.1	and/or deck
	Mo1Mu1,2	4.02.1	A 1 m <sup>2</sup> (11 ft <sup>2</sup> ) solid area of highly-visible pink, orange or yellow capable of
	Mu0,1,2,3,4	4.02.2	being displayed on the coachroof and/or deck. A 1 m <sup>2</sup> (11 ft <sup>2</sup> ) area of highly-visible pink, orange or yellow showing when the
			boat is inverted
	**	4.03	Soft Wood Plugs A tapered soft wood plug stowed adjacent to every through-hull opening
		4.04	Jackstays and Clipping Points
	MoMu0,1,2,3	4.04.1	Permanently Installed fittings for jackstay ends and clipping points
	MoMu0,1,2,3 MoMu0,1,2,3	4.04.2 a)	Jackstays which shall: be independent on each side of the deck
	MoMu0,1,2,3	b)	enable a crewmember to move readily between the working areas on deck and
			the cockpit(s) with the minimum of clipping and unclipping operations

	MoMu0,1,2,3	c)	have a breaking strength of 2040 kg (4500#) and be uncoated and non-
			sleeved stainless steel 1 x 19 wire of minimum diameter 5 mm $(3/16'')$ ,
			webbing or HMPE rope
	MoMu0,1,2,3	4.04.3	Clipping points which shall:
	MoMu0,1,2,3	a)	be adjacent to stations such as the helm, sheet winches and masts, where
			crewmembers work
	MoMu0,1,2,3	b)	enable a crewmember to clip on before coming on deck and unclip after going
			below
	MoMu0,1,2,3	c)	enable two-thirds of the crew to be simultaneously clipped on without
			depending on jackstays
	Mu0,1,2,3	d)	on a trimaran with a rudder on the outrigger, permit a crewmember to repair
		,	the steering mechanism whilst attached to a clipping point
		4.05	Fire Fighting Equipment
1	**	4.05.1	A fire blanket adjacent to every cooking device
	MoMu0	4.05.2	3 fire extinguishers, each with 2 kg of dry powder or equivalent, in different
		110512	parts of the boat, one system of which is to deal with fire in a machinery space
	MoMu1,2,3	4.05.2	2 fire extinguishers, each with 2 kg of dry powder or equivalent, in different
	1101101,2,5	7.05.2	parts of the boat
	MoMu4	4.05.2	2 fire extinguishers in different parts of the boat
	MOMUH	4.05.2 <b>4.06</b>	Anchors
	MaMuo		
	MoMu0	4.06.1	Anchors, chain and rope which comply with relevant class rules or the rules of
		4.06.2	a recognised Classification Society (e.g. Lloyd's, DNV, etc.)
	MoMu1,2,3	4.06.2	2 un-modified anchors that meet the anchor manufacturer's recommendation
			based on the boat's dimensions with suitable combination of chain and rope,
			ready for immediate assembly, and ready for deployment within 5 minutes
			except that for a boat less than 8.5 m (28') LH there shall be 1 anchor meeting
			the same criteria.
	MoMu4	4.06.2	1 un-modified anchor that meets the anchor manufacturer's recommendation
			based on the boat's dimensions with suitable combination of chain and rope,
			ready for immediate assembly, and ready for deployment within 5 minutes.
		4.07	Flashlights and Searchlights
	**		Watertight lights with spare batteries and bulbs as follows:
	MoMu0,1,2,3	a)	a searchlight, suitable for searching for a person overboard at night and for
			collision avoidance
	MoMu0,1,2,3	b)	a flashlight in addition to 4.07 a)
	Mu3,4	c)	the watertight flashlight in OSR 4.07 b) shall be stowed in the grab bag or
	,	,	emergency container
	MoMu0	d)	a high-intensity heavy duty searchlight powered by the boat's batteries,
		,	instantly available for use on deck and in the cockpit
		4.08	First Aid Manual and First Aid Kit
	**		A First Aid Manual and First Aid Kit. The contents and storage of the First Aid
			Kit shall reflect the likely conditions and duration of the passage, and the
			number of crew
		4.09	Foghorn
	**	105	A foghorn
		4.10	Radar Reflector
	**	4.10.1	A passive radar reflector with:
	**		•
	**	a)	octahedral circular plates of minimum diameter 30 cm (12"), or octahedral rectangular plates of minimum diagonal dimension 40 cm (16"), or
	**	b)	
		c)	a non-octahedral reflector with a documented Root Mean Square minimum
			Radar Cross Section (RCS) area of 2 m <sup>2</sup> (22 ft <sup>2</sup> ) from 0-360° of azimuth and
	MaMiro	4 10 2	±20° of heel
	MoMu0	4.10.2	A Radar Target Enhancer (RTE) which complies with ISO 8729-2:2009 or
			equivalent
		4.11	Navigation Equipment
	MoMu0,1,2,3	4.11.1	Navigational charts (not solely electronic), light list and chart plotting
			equipment

MoMu4	4.11.2	Navigational charts, light list and chart plotting ogginment. If electronic only
14014	4.11.2	Navigational charts, light list and chart plotting equipment. If electronic-only, an independent alternative shall be on board.
	4.12	Safety Equipment Location Chart
**		A safety equipment location diagram in durable waterproof material, clearly
		displayed in the main accommodation, marked with the location of principal
		items of safety equipment
	4.13	Depth, Speed and Distance Instruments
MoMu0,1,2,3	4.13.1	A knotmeter or distance measuring instrument (log)
MoMu,1,2,3,4	4.13.2	A depth sounder
MoMu0	4.13.2	Two independent depth sounders
	4.14	Spare Number
	4.15	Emergency Steering
MoMu0,1,2,3	4.15.1	An emergency tiller capable of being fitted to the rudder stock except when
MoMu0,1,2,3	a)	the principal method of steering is by means of an unbreakable metal tiller
MoMu0,1,2,3	b)	there are two methods (e.g. tillers, wheels) of controlling a rudder, neither of which shares components with the other except for the rudder stock.
MoMu0,1,2,3	4.15.2	A proven method of emergency steering with the rudder disabled
1101100,1,2,5	4.16	Tools and Spare Parts
**	4.16.1	Tools and spare parts, suitable for the duration and nature of the passage
**	4.16.2	An effective means to quickly disconnect or sever the standing rigging from the
		boat
	4.17	Boat's name
**		The boat's name on miscellaneous buoyant equipment, such as lifejackets,
		cushions, lifebuoys, recovery slings, grab bags etc.
. de de	4.18	Retro-reflective material
**		Marine grade retro-reflective material on lifebuoys, recovery slings, liferafts and
	4.19	lifejackets
MoMu0	<b>4.19</b> 4.19.1	<b>EPIRBs</b> Two water and manually activated 406 MHz EPIRBs
MoMu1,2	4.19.1	A water and manually activated 406 MHz EPIRB
MoMu0,1,2	4.19.2	A 406 MHz EPIRB registered after 2015 shall include an internal GPS
MoMu0,1,2	4.19.3	All EPIRBs registered with the appropriate authority associated with the country
		code in the hexadecimal identification (15 Hex ID) of the beacon. A beacon can
		be registered online with the Cospas-Sarsat IBRD if the country does not
		provide a registration facility and the country has allowed direct registration in
		the IBRD
	4.20	Liferafts
M-M 1 2	4.20.1	Liferaft Construction
MoMu1,2	a)	One or more inflatable liferafts with a total capacity to accommodate at least
MoMu1,2	i	the total number of people on board which complies with: SOLAS LSA Code 1997 Chapter IV or later version; or
MoMu1,2	ii	ISO 9650-1:2005, Type 1, Group A - Small Craft - Inflatable; or
MoMu1,2	iii	ISAF liferafts manufactured before 2016 until replacement is due at end of
		service life; or
MoMu1,2	iv	ORC liferafts manufactured before 2003 until replacement is due at end of
,		service life
MoMu0	b)	A sufficient number of liferafts so that in the event of any one liferaft being lost
		or rendered unserviceable, sufficient aggregate capacity remains for all
		crewmembers
MoMu0	c)	Liferafts shall comply with SOLAS LSA code 1997 Chapter IV or later version
MaN4:0 1 2	4.20.2	Minimum Liferaft Equipment
MoMu0,1,2	a)	A SOLAS liferaft shall contain as a minimum a SOLAS A pack;
MoMu1	b)	An ISO 9650 liferaft shall contain as a minimum Pack 1 (greater than 24 hour pack);
MoMu2	c)	An ISO 9650 liferaft shall contain as a minimum Pack 2 (less than 24 hour
	~)	pack);
MoMu1,2	d)	The minimum contents of the ISO liferaft equipment packs are listed below.

Not all items are necessarily packed within the liferaft. Some items are permitted to be carried within an accompanying waterproof grab bag which shall be in a readily accessible location:

Equipment	Pack 1 > 24h	Pack 2 < 24h	In liferaft	In liferaft or in grab bag
Portable buoyant baler easily operable by hand	1	1	Х	
Sponge	2	2	X	
Pair of buoyant paddles with handles (not mitts) tied into raft adjacent to an entrance	1	1	X	
First-Aid Kit including at least 2 tubes of sunscreen. All dressings must be capable of being effectively used in wet conditions. The first aid kit shall be clearly marked and shall be re-sealable.	1	0		X
Whistle	1	1	Х	
Waterproof torch with 6 h duration and separate battery and bulb or complementary torch	2	1	Х	
Signalling mirror	1	1	Х	
Anti-seasickness pills, per person	6	6		X
Seasickness bag with simple effective closure system, per person	1	1		Х
Red hand flares in accordance with SOLAS LSA Code Chapter III, 3.2	6	3	3 min	Х
Red parachute flares in accordance with SOLAS LSA Code Chapter III, 3.1	2	2	1 min	Х
Thermal protective aids in accordance with SOLAS LSA Code Chapter III, 2.5	2	0		Х
Repair outfit to enable survivors to repair leaks in any or all of the inflatable compartments. Repair systems must work when wet and be capable of being applied during violent motion.	1	1	X	
Air pump or bellows which shall be simple, robust and complete, with all necessary connections (loose parts shall be captive to the main apparatus) ready for instant use to enable air to be pumped into any or all of the inflatable compartments. The air pump or bellows shall be designed and built specifically for easy operation by hand	1	1	X	
Drinking water per person, in containers of each not more than 500mL	1.5 L	0	X 0.5 L	Xa
Food per person	10 000 kJ	0		X
<sup>a</sup> Drinking water in the grab bag (if any) may be replaced with a desalinator device				

#### **0.3 Liferaft Packing and Stowage**

MoMu0,1,2 MoMu0,1,2

a)

i

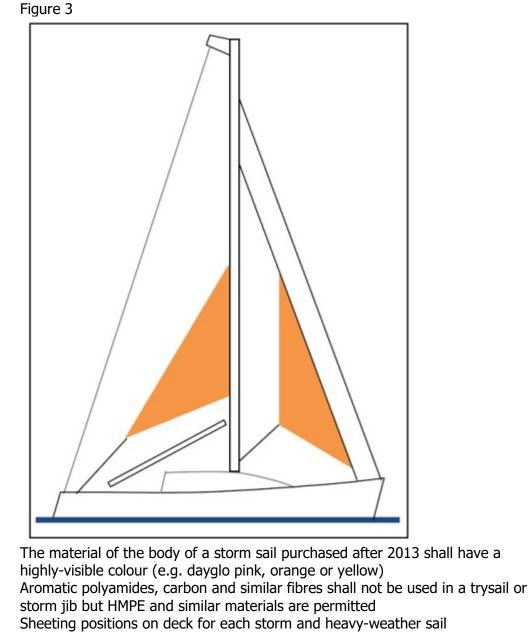
- Each liferaft shall be packed either in:
- a rigid container securely stowed on the working deck, in the cockpit or in an open space; or:

MoMu0,1,2	ii	a rigid container or valise securely stowed in a dedicated weather tight locker containing liferaft and abandon ship equipment only which is readily accessible
MoMu1,2	b)	and opens onto the cockpit or working deck, or transom In a boat with primary launch before June 2001, a liferaft may be packed in a valise not exceeding 40 kg securely stowed below deck adjacent to a
MoMu0,1,2	c)	companionway On a multihull or on a monohull with moveable ballast the liferaft shall be readily deployable whether or not the boat is inverted
MoMu0,1,2	d)	The end of each liferaft painter should be securely fastened to the boat
MoMu0,1,2	e)	Each raft shall be capable of being got to the lifelines or launched within 15
		seconds
	4.20.4	Spare Number
	4.20.5	Liferaft Servicing
MoMu0,1,2	a)	A liferaft shall be serviced at a manufacturer authorized service station at the following maximum intervals:
MoMu0,1,2	i	SOLAS liferafts annually
MoMu0,1,2	ii	ISO 9650 canister packed liferafts every 3 years
MoMu0,1,2	iii	ISO 9650 valise packed liferafts every 3 years except that hired liferafts shall be serviced annually
MoMu0,1,2	iv	ISAF liferafts annually
MoMu0,1,2	V	ORC liferafts annually
MoMu0,1,2	b)	Servicing certificates (original or a copy) on board
	4.21	Grab Bags
Mo3Mu3,4		Either a watertight compartment or a grab bag, readily accessible whether or
		not the boat is inverted, with the following minimum contents:
Mo3Mu3,4	a)	a watertight hand-held marine VHF transceiver with spare batteries
Mo3Mu3,4	b)	a watertight flashlight with spare batteries and bulb
Mo3Mu3,4	c)	3 red hand flares
Mo3Mu3,4	d)	a watertight strobe light with spare batteries
Mo3Mu3,4 **	e)	a knife
-11-	f)	If a grab bag is provided it shall have inherent flotation, at least 0.1 m <sup>2</sup> (1 ft <sup>2</sup> )
		area of fluorescent orange colour on the outside, shall be marked with the name of the boat, and shall have a lanyard and clip
	4.22	Crew Overboard Identification and Recovery
	4.22.1	Locator Beacons
MoMu0	a)	A PLB (Personal Locator Beacon) equipped with 406Mhz and 121.5Mhz for each
	/	crew member
MoMu0,1,2	b)	An AIS personal crew overboard beacon for each crew member
MoMu0	c)	A personal unit in addition to the PLB in OSR 4.22.1 b) if the location device
		carried by the boat in accordance with OSR 3.29.07 requires it;
MoMu0,1,2	d)	Where possible every PLB shall be registered with the appropriate authority
		associated with the country code in the hexadecimal identification (15 Hex ID)
		of the beacon. A beacon can be registered online with the Cospas-Sarsat IBRD
		if the country does not provide a registration facility and the country has
		allowed direct registration in the IBRD.
MaMuo	4.22.2	GPS Crew Overboard Position
MoMu0	a)	A GPS capable of recording a crew overboard position, within 10 seconds, and
MoMu0	b)	monitoring that position, and connected to an emergency button immediately accessible to a helmsman
MOMUO	D)	which will sound an audible alarm in the accommodation and simultaneously
		send an appropriate signal to the GPS
MoMu1,2	c)	A GPS capable of recording a crew overboard position, within 10 seconds, and
	<i>c</i> )	monitoring that position
MoMu3,4	4.22.3	a lifebuoy with a self-igniting light, a whistle and a drogue within reach of the
		helmsman and ready for immediate use
MoMu0,1,2	4.22.3	a lifebuoy with a self-igniting light, a whistle and a drogue
MoMu0,1,2	4.22.4	In addition to 4.22.3 above, within reach of the helmsman and ready for
	_	· · · · · · · · · · · · · · · · · · ·

MoMu0,1,2 MoMu0,1,2	a) b)					
MoMu0 MoMu0,1,2 **	c) 4.22.5 4.22.6	Each lifebuoy shall be equipped with a sachet of fluorescein dye At least one lifebuoy shall depend entirely on permanent buoyancy (e.g. foam) Each inflatable lifebuoy and any automatic device shall be tested and serviced				
**	4.22.7	A heavin	at intervals in accordance with its manufacturer's instructions A heaving line, no less than 6 mm (1/4") diameter, 15 - 25 m (50 - 75') long, readily accessible to cockpit			
MoMu0,1,2,3	4.22.8	A recove	ry sling which includes a:			
MoMu0,1,2,3	a)	buoyant	line of length no less than the sh	orter of 4 times LH or 36m (120')		
MoMu0,1,2,3	b)		y section (horseshoe) with no les			
MoMu0,1,2,3	c)	minimun	n strength capable to hoist a crew	vmember aboard		
	4.23	-	hnic and Light Signals			
**				forming to SOLAS LSA Code Chapter		
				stamped expiry date (if any) or if no		
		expiry d	ate stamped, not older than 4 yea	ars.		
	Race C	ategory	Red Hand Flares LSA III 3.2	Orange Smoke Flares LSA III 3.3		
	MoMu(	),1,2,3	4	2		
	MoMu <sub>2</sub>	ł		2		
	4.24	Spare N				
	4.25	Cockpit				
**			, sharp knife, sheathed and secur ccessible from the deck or a cock			
	4.26	Storm 8	& Heavy Weather Sail Invento	ory		
**			wing storm & heavy weather sails			
MoMu0	4.26.1		trysail (or rotating wing mast if s	,		
MoMu1,2	4.26.1	either a storm trysail or mainsail reefing to reduce the luff by at least 50% (or rotating wing mast if suitable)				
MoMu3	4.26.1	rotating	wing mast if suitable)	o reduce the luff by at least 40% (or		
MoMu4	4.26.1			by 12.5% or a heavy-weather jib (or eather sail in a boat with no forestay)		
MoMu0,1,2,3	4.26.2	heavy w	eather jib			
MoMu0,1,2	4.26.3	storm jit	)			

#### 4.27 Storm & Heavy Weather Sail Specifications





- c) Sheeting positions on deck for each storm and heavy-weatd) Sheeting positions for the trysail independent of the boom
  - e) The maximum area of storm and heavy weather sails shall be lesser of the areas below or as specified by the boat designer or sailmaker
    f) For sails made after 2011: Storm and heavy weather jib areas calculated as: (0.255 x luff length x (luff perpendicular + 2 x half width))

MoMu0,1,2 MoMu0,1,2

\*\*

\*\*

\*\*

\*\*

\*\*

\*\*

\*\*

\*\*

# **4.27.2** A storm trysail with:

- a) area not greater than 17.5% mainsail hoist (P) x mainsail foot length (E)
- b) For sails made after 2011: The storm trysail area calculated as (0.5 x leech length x shortest distance between tack point and leech)
- MoMu0,1,2 c) no headboard
- MoMu0,1,2 d) no battens

a)

b)

- MoMu0,1,2 e) sail number and letters on both sides, as large as practicable
- MoMu0,1,2 f) in the case of a boat with an in-mast furling mainsail, the storm trysail shall be capable of being set while the mainsail is furled

# 4.27.3 A heavy-weather jib (or heavy-weather sail in a boat with no forestay) with:

- a) area of 13.5% height of the foretriangle squared
- b) readily available means, independent of a luff groove, to attach to the stay

	M-M 0 1 2	4.27.4	A storm jib with:
	MoMu0,1,2	a)	area of 5% (height of the foretriangle) squared
	MoMu0,1,2	b)	maximum luff length 65% of height of foretriangle
	MoMu0,1,2	c)	permanently attached means, independent of a luff groove, to attach to the
1			stay
1		4.28	Drogue, Sea Anchor
	MoMu0		A drogue for deployment over the stern, or a sea anchor or parachute anchor
			for deployment at the bow, complete with all necessary gear (see Appendix K)
		4.29	Deck Bags
	Mo0	4.29.1	If permitted by the Notice of Race, Sailing Instructions or Class Rules, bags for
			storing sails on deck shall be:
	Mo0	a)	so constructed to ensure rapid draining of water
	Mo0	b)	securely fastened in such a way that the integrity of deck fittings e.g.
			stanchions and lifelines, is not compromised
		4.30	Emergency Pumps
	Mo0,1,2	4.30.1	either fixed or portable pump to remove ingress water from any compartment.
	Mo0,1,2	a)	This pump shall:
	Mo0,1,2	b)	have a minimum rated capacity of 200 l/min
	Mo0,1,2	c)	be operated by battery, main engine power or a separate engine
	Mo0,1,2	d)	if portable electric-powered, power cables to be terminated with alligator clips
	Mo0,1,2	e)	have sufficient hose to discharge directly overboard or into the cockpit.
	Mo0,1,2	f)	A combination of permanently installed and portable pumps may be combined
			to meet the above requirement.
			SECTION 5 - PERSONAL EQUIPMENT
			Each crew member shall have:
		5.01	Lifejacket
	**	5.01.1	A lifejacket which shall:
	**	a) i	if manufactured before 2012 comply with ISO 12402 - 3 (Level 150) or
		<b>u</b> ) !	equivalent, including EN 396 or UL 1180 and:
	**	•	if inflatable have a gas inflation system
	**	•	have crotch/thigh straps (ride up prevention system (RUPS))
	MoMu0,1,2	•	have an integral safety harness in compliance with OSR 5.02
	**	ii	if manufactured after 2011 comply with ISO 12402-3 (Level 150) and be fitted
			with a whistle, lifting loop, reflective material automatic/manual gas inflation
			system
	**	•	crotch/thigh straps (ride up prevention system (RUPS))
	MoMu0,1,2	•	an integral safety harness in compliance with OSR 5.02
	MoMu0,1,2,3	b)	have an emergency position indicating light in accordance with either ISO
			12402-8 or SOLAS LSA code 2.2.3
	**	c)	be clearly marked with the boat's or wearer's name
	MoMu0,1,2,3	d)	have a sprayhood in accordance with ISO 12402-8
	MoMu0	e)	have a PLB unit (as with other types of EPIRB, should be properly registered
			with the appropriate authority)
	**	f)	if inflatable, regularly checked for air retention
	MoMu0,1,2,3	5.01.2	A boat shall carry at least one gas inflatable lifejacket spare cylinder and, if
			appropriate, spare activation head for each type of lifejacket on board.
	MoMu0,1,2	5.01.3	A boat shall carry at least one spare lifejacket as required in OSR 5.01.1, (a
			spare PLB described in 5.01.1(e) is not required)
	**	5.01.4	The person in charge shall personally check each lifejacket at least once
			annually.
		5.02	Safety Harness and Tethers
	MoMu0,1,2,3	5.02.1	A harness that complies with ISO 12401 or equivalent
	MoMu0,1,2,3	5.02.2	A tether that shall:
	MoMu0,1,2,3	a)	comply with ISO 12401 or equivalent
	MoMu0,1,2,3	b)	not exceed 2 m (6'-6") including the length of the hooks
	MoMu0,1,2,3	c)	have self-closing hooks

MoMu0,1,2,3	d)	have overload indicator flag embedded in the stitching			
MoMu0,1,2,3	e)	be manufactured after 2000			
MoMu0,1,2,3	5.02.3	All of the crew shall have either:			
MoMu0,1,2,3	a)	a tether not exceeding $1m (3'3'')$ including the length of the hooks, or			
MoMu0,1,2,3	b)	an intermediate self-closing hook on a 2 m (6'-6") tether			
MoMu0	5.02.4	a boat shall carry spare harnesses and tethers as required in OSR 5.02 above			
		sufficient for at least 10% of the crewmembers (minimum one unit)			
MoMu0,1,2,3	5.02.5	A tether which has been overloaded shall be replaced			
	5.03	Personal Location Lights			
MoMu0		Two packs of miniflares or two personal location lights (either SOLAS or			
		strobe): one to be attached to, or carried on, the person when on deck at night			
	5.04	Foul Weather Suits			
MoMu0	0.0.	A foul weather suit with hood			
	5.05	Knife			
MoMu0	5.05	A knife, to be worn on the person at all times			
MOMUU	F 06	· · ·			
	5.06	Flashlight			
MoMu0		A buoyant watertight flashlight			
	5.07	Survival Equipment			
MoMu0		an immersion suit (attention is drawn to EN ISO 15027-1 constant wear suits,			
		and EN ISO 15027-2 abandonment suits and the LSA Code Chapter II, 2,3);			
	5.08	Diving Equipment			
MoMu0		The boat shall have at least two diving suits each to cover the entire body and			
		including gloves, fins and portable air supplies			
		555			
		SECTION 6 - TRAINING			
MoMu0	6.01.1	Every member of a crew including the Person in Charge shall have undertaken			
	010111	training within the five years before the start of the race in OSR 6.02 Training			
		Topics			
MoMu1,2	6.01.2	At least 30% but not fewer than two members of a crew, including the Person			
MOMUL,Z	0.01.2				
		in Charge shall have undertaken training within the five years before the start			
		of the race in OSR 6.02 Training Topics			
MoMu3	6.01.3	When there are only two crewmembers, at least one shall have undertaken			
		training within the five years before the start of the race in OSR 6.02 Training			
		Topics			
MoMu0,1,2	6.01.4	Except as otherwise provided in the Notice of Race, an in-date certificate			
		gained at a World Sailing approved Offshore Personal Survival Training course			
		shall be accepted by a race organizing authority as evidence of compliance with			
		Special Regulation 6.01. See Appendix G - Model Training Course, for further			
		details.			
	6.02	Training Topics			
	6.02.1	Giving Assistance to Other Craft			
	6.02.2	Personal Safety Gear, theory and practice			
	6.02.3	Care and Maintenance of Safety Gear			
	6.02.4	Fire Precautions and Firefighting, theory and practical			
	6.02.5	Crew Overboard Identification and Recovery			
	6.02.6	Hypothermia, Cold Shock and Drowning			
	6.02.7	Crew Health			
	6.02.8	Marine Weather			
	6.02.9	Heavy Weather			
	6.02.10	Storm Sails			
	6.02.11	Damage Control			
	6.02.12	Search and Rescue Organization			
	6.02.13	Pyrotechnics and Signalling Gear, theory and practical			
	6.02.14	Emergency Communications, theory and practical			
	6.02.15	Liferafts and Abandon Ship, theory and practical			
	6.03	Spare Number			
	0.00	opure mamber			

	6.04	Routine Training On-Board
**		At least annually the crews shall practice the drills for:
**	a)	Crew-Overboard Recovery
**	b)	Abandonment of vessel
	6.05	Medical Training
MoMu0	6.05.1	At least one crewmember shall have a valid STCW A-VI/4-2 (Proficiency In Medical Care) certificate or equivalent
MoMu0	6.05.2	In addition to 6.05.1 another crewmember shall have a valid first aid certificate completed within the last five years meeting:
MoMu1	6.05.2	At least two crewmembers shall have a valid first aid certificate completed within the last five years meeting:
MoMu2	6.05.2	At least one crewmember shall have a valid first aid certificate completed within the last five years meeting:
MoMu0,1,2	a)	A certificate listed on the World Sailing website www.sailing.org/specialregs or www.sailing.org/classesandequipment/offshore/osr recognized first aid qualifications.php of MNA recognised courses
MoMu0,1,2	b)	STCW First Aid Training complying with A-VI/1-3 - Elementary First Aid or higher STCW level
MoMu3,4	6.05.3	At least one member of the crew shall be familiar with First Aid procedures, hypothermia, drowning, cardio-pulmonary resuscitation and relevant communications systems
MoMu0	<b>6.06</b> 6.06.1	<b>Diving Training</b> At least 30% of the crew shall have received appropriate diving training to enable them to carry out basic repairs underwater and to provide assistance if necessary in recovery of a crew overboard
		APPENDICES TO SPECIAL REGULATIONS Appendix A - Moveable and Variable Ballast Appendix B - For Inshore Racing Appendix C - For Inshore Dinghy Racing Appendix D - A guide to ISO and other Standards Appendix E - World Sailing Code for the Organisation of Oceanic Races Appendix F - Standard Inspection Card Appendix G - Model Training Course Appendix H - Model First Aid Training Course Appendix J - Hypothermia Appendix K - Drogues and Sea Anchors
		Appendix L - Model Keel and Rudder Inspection Procedure

Wed 08 Dec 21 4:28:10 PMb

# **APPENDIX A** Moveable and Variable Ballast

Notwithstanding the maximum length limit of 24m in the standard, this Appendix invokes International Standard ISO 12217-2, Small craft – Stability and buoyancy assessment and categorization – Part 2: Sailing boats of hull length greater than or equal to 6m. The functions KFR (Knockdown Recovery Factor) and FIR (Inversion Recovery Factor) are defined in ISO 12217-2, except as modified by this Appendix.

This Appendix applies to Monohull boats only. Unless specifically stated, a requirement applies to Special Regulations Categories 0, 1, 2, 3 and 4. This Appendix does not apply to boats racing under the Category for Inshore Racing.

#### 1 Stability

#### 1.1 Boat Condition

In the calculation of stability data:

- (a) Deck and other enclosed volume above the sheerline and cockpit volume shall be taken into account.
- (b) Mass shall be taken as Minimum Operating Mass as defined by ISO 12217-2, paragraph 3.5.3.

#### 1.2 General Standards

In the assessment of ISO category for boats fitted with moveable and/or variable ballast, ISO 12217-2, paragraph 6.1.4 b) shall not apply. Boats shall comply with paragraphs 6.2.3, 6.3.1 and 6.4. Calculations shall be for the ballast condition that results in the most adverse result when considering each individual stability requirement. ISO 12217-2 Annex C, paragraph C.3.3, first sentence, the word 'may' is replaced with 'shall'. ISO 12217-2 Annex C, paragraph C.3.4 shall not be used in the calculation of righting lever.

#### 1.3 Knockdown Recovery

Boats with moveable/variable ballast shall comply with the following minimum values of Knockdown Recovery Factor (FKR) calculated in accordance with ISO 12217-2 paragraph 6.4.4 with the modification that the reference to ISO 8666 paragraph 5.5.2 changed to incorporate actual mainsail area and centre of effort. The lesser of FKR<sub>90</sub> and FKR<sub>-90</sub> shall be used:

SR Category	0	1, 2	3	4
FKR	1.0	0.9	0.8	0.7

Boats with age date prior to 11/04 may seek dispensation from this section 1.3 by application to World Sailing.

#### 1.4 Capsize Recovery

For boats racing under Special Regulations Category 0, Regulation 3.04.1 is modified to read:

Either with, or without, reasonable intervention from the 3.04.1 crew, a boat shall be capable of self-righting from an inverted position. Self righting shall be achievable **Boats** with whether or not the riq is intact. moveable/variable ballast shall comply with this requirement in flat water using manual power only and shall demonstrate that any equipment to be used in rerighting the boat is ready for use at all times and will function and is useable by the crew with the boat inverted. Re-righting the boat shall not require flooding any part of the boat.

Boats with moveable/variable ballast shall comply with the following minimum values of Inversion Recovery Factor (FIR) calculated in accordance with ISO 12217-2:

SR Category 0 FIR 0.9

Boats with age date prior to 11/04 may seek dispensation from this section 1.4 by application to World Sailing.

# APPENDIX B SPECIAL REGULATIONS for inshore racing

Special Regulations for inshore racing are intended for use in short races, close to shore in relatively warm and protected waters where adequate shelter and/or effective rescue is available all along the course, held in daylight only.

#### Part A Basic

Regulation	Item	
1.02	Responsibility of Person in Charge	
1.02.1	Under RRS 3 the responsibility for a boat's decision to participate in a race or continue racing is hers alone. The safety of a boat and her crew is the sole and inescapable responsibility of the Person in Charge who shall do his best to ensure that the boat is fully found, thoroughly seaworthy and manned by an experienced and appropriately trained crew who are physically fit to face bad weather. The person in charge shall also assign a person to take over his responsibilities in the event of his incapacitation.	
2.04.1	All equipment required by OSR shall:	
a)	function properly	
b)	be regularly checked, cleaned and serviced	
c)	if it has an expiry date, it will not have exceeded its expiry date whilst racing	
d)	when not in use be stowed in conditions in which deterioration is minimised	
e)	be readily accessible	
f)	be of a type, size and capacity suitable and adequate for the intended use and size of the boat.	

3.02	Watertight and Structural Integrity of a Boat A boat shall be essentially watertight and all
	openings shall be capable of being
	immediately secured. Centreboard,
	daggerboard trunks and the like shall not
	open into the interior of a hull except via a
	watertight maintenance hatch with the
	opening entirely above the Waterline

# Part B Portable Equipment A boat shall have:

Regulation	Item	
3.23	one strong bucket with a lanyard and of at least 9	
	litres (2.4 US Gal) capacity	
3.24	one compass (a hand-held is acceptable)	
4.05	one fire extinguisher required if electrical system,	
	engine or stove on board	
4.06	one anchor	
4.22.3	a lifebuoy with a drogue	
4.22.7	A heaving line, no less than 6 mm (1/4") diameter, 15	
	- 25 m (50 - 75') long, readily accessible to cockpit	
4.25	A strong, sharp knife, sheathed and securely	
	restrained shall be provided readily accessible from	
	the deck or a cockpit.	

# Each *crewmember* shall have:

5.01.1 A per equip (b) cl (c) if Unles class devic arran face wate
---

#### APPENDIX C SPECIAL REGULATIONS for inshore dinghy racing

Special Regulations for inshore dinghy racing are intended for use in races where:-

- participating boats may not be self-sufficient
- the races are short in duration and close to a single manned shore base, in relatively warm and protected waters, in daylight and good visibility
- participating boats can be observed by race organisers at all times
- safety/rescue boats are available all along the course sufficient to enable any competitor to be returned to the shore base in a timely manner
- safety/rescue boats are of a suitable design and properly equipped and are manned by adequately trained and competent personnel including, for each race, at least one skilled in first aid

That the Requirements for Special Regulations for inshore dinghy racing are:-

Unless otherwise prescribed in Notice of Race and/or Sailing Instructions, where class rules include items of safety such rules shall override the corresponding part of these Regulation.

All equipment required by Special Regulations for inshore dinghy racing shall:-

- function properly
- be regularly checked, cleaned and serviced
- when not in use be stowed in conditions in which deterioration is minimised
- be readily accessible
- be of a type, size and capacity suitable and adequate for the intended use and size of the boat.

All boats sailing under Special Regulations for inshore dinghy racing shall be fitted with:-

• A strong point for the attachment of a tow and/or anchor line.

All boats sailing under Special Regulations for inshore dinghy racing shall carry:-

- A personal flotation device (PFD) for each person aboard to ISO 12402-5 -Level 50 or equivalent
- A knife
- If the hull is not self-draining or is able to carry more than 150 litres of free water, a bucket or bailer of not less than 1 litre capacity
- If a trapeze harness is carried it shall be to ISO 10862
- A paddle or means of propelling the boat when not under sail

### APPENDIX D A Guide to ISO and other standards

#### **Application and Development Policy**

Whenever possible a relevant ISO Standard, CEN Norm, SOLAS regulation or other internationally-recognised standard is called up by OSR. Changes and developments in international standards are reviewed by the Special Regulations Sub-committee and may replace part of Special Regulations. Significant changes will when possible affect new boats and/or new equipment only.

#### ISO

ISO, the International Organization for Standardization is a world-wide federation of national standards bodies (ISO member bodies). The work of preparing International Standards is normally carried out through ISO Technical Committees. Each member body interested in a subject for which a Technical Committee has been established has the right to be represented on that committee. International organisations governmental and non-governmental, including eg World Sailing, take part in the work. Copies of International Standards may be obtained from a national standards body.

The following International Standards (or Draft Standards) are mentioned in Special Regulations:-

ISO	Subject	Special
standard		Regulation
8729-1	marine radar reflectors	4.10
8729-2	marine radar reflectors	4.10
9650	liferafts	4.20
11812	watertight & quick draining cockpits	3.09
12401	deck safety harness	5.02
	(also published as EN 1095)	
12402	Personal Flotation Devices	5.01
12215	hull construction standards	3.03
12217-2	assessment of stability and buoyancy	3.04.4, 3.05
15085	guardlines (lifelines) trampolines, nets,	3.14, 3.15
	stanchions, hooking points	
17339	sea anchors	4.27

#### CEN

CEN standards (Norms) are developed in Europe by CEN (European Committee for Standardization – Committée Européen de Normalisation) which publishes ENs (European Norms) and which works closely with ISO. In OSR the following are mentioned:-

EN standard	Subject	Special
		Special Regulation
394,399	lifejacket accessories	5.01
396	lifejackets	5.01
1095	deck safety harness	5.02
	(also published as ISO 12401)	
1913-1-3	immersion suits	5.07

#### ABS

ABS Guide for Building and Classing Offshore Yachts. This Guide to scantlings (construction standards) was originally published by ABS (American Bureau of Shipping) in co-operation with the Offshore Racing Council.

#### RCD

The RCD (Recreational Craft Directive) is published with the authority of the EC under which "notified bodies" may approve construction standards of boats which may then be entitled to display a CE mark permitting sale in the EC (see OSR 3.03).

#### SOLAS

The SOLAS (Safety of Life At Sea) Convention is published by IMO (International Maritime Organisation) at which World Sailing has Consultative Status. SOLAS Chapter III, Regulation 3, 10 refers to the LSA (Life Saving Appliances) Code (published as a separate booklet) to which OSR makes the following references:-

LSA Code	Subject	Special Regulation
Chapter III, 3.1, 3.2,	Flares (pyrotechnics)	4.23
3.3		
Chapter II, 2.2.3	Lifejacket lights	5.01
Chapter IV, 4	Liferafts	4.20
Chapter II, 2.3	Immersion suits	5.07.1
Chapter II, 2.5	Thermal protective	4.20
-	aids	

#### Addresses

CEN Central Secretariat, rue de Stassart 36, B-1050 Brussels, Belgium tel +32 2 550 08 11 fax +32 2 550 08 19 www.cenorm.be

ISO Central Secretariat, 1 rue de Varembé, Case Postale 56, CH-1211 Genéve 20, Switzerland email: central@isocs.iso.ch tel +41 22 749 01 11 fax + 41 22 733 34 30 www.iso.org

IMO International Maritime Organization, 4 Albert Embankment, London EC1 7SR, Great Britain email: <u>info@imo.org</u> tel +44 207 735 7611 fax +44 207 587 3210 www.imo.org

# APPENDIX E

# World Sailing Code for the Organisation of Oceanic Races

An Oceanic Race is defined as any Offshore race over 800 miles.

- 1. Organisers of Oceanic Races should consult with the **SAR (Search and Rescue) authorities** through whose areas a race is proposed to pass. Topics to be considered should among others be;
  - Mutual responsibilities
  - Resources
  - Satellite communications coverage
  - Position reporting systems
  - Safety equipment on board
  - Lessons learned from recent events
  - Exchange of communication addresses, phone numbers etc
- 2. A **Risk Analysis** should be made, covering topics like;
  - Meteorological conditions (icebergs, major currents, fogbanks, eddies etc)
  - Commercial traffic, separation zones etc
  - Stability requirements
  - SAR assets and coverage
  - Piracy and other security matters etc

3. **Environmental aspects** as wild life protective zones should be considered.

4. A **Notice to Mariners** about the race should be produced, usually in cooperation with the organizers national authorities.

5. An **Organization Chart** shall be established with key appointments like the Race Director (when applicable), Chairman of the Race Committee, Principal Race Officer, Safety Officers, Medical Officer, media personnel etc.

6. The Race Organizer should from the participating boats require;

- Crew lists with names, nationalities, contact details, PLB data and telephone numbers to next of kin
- For all boats all data that is registered for radio and data communications like call signs, Maritime Mobile Service Identity(MMSI), EPIRBs etc
- Boat details and descriptions (including electronic pictures)
- Owners/Helmsman declaration regarding liability

7. A **Race Control Centre** should be organized with Duty Officer 24/7. The watch roster should include relevant means to reinforce the working capacity. It may be appropriate to arrange a training course for the duty officers before the race, including potential incident scenarios. A visit for skippers and navigators to the Race Control Centre may be arranged before the start of major long races, if possible also to appropriate Maritime Rescue Co-Ordination Centres (MRCC).

At the Race Control Centre a Log Book should be maintained. A format for daily situation reports (sitreps) should be developed. A Voice recorder should be available to record radio communications and crisis management.

8. A **Safety Information Package** about the race, boat descriptions and details (including electronic pictures), safety equipment, radio communication and medical resources, key personnel at the Race Control etc should be distributed to participating boats as well as the appropriate MRCC's.

9. A **Crisis Management Group** should be organized with the Chairman of the Race Committee, the Safety officer, Medical officer and others as relevant. The team should include media and legal representatives from the organizing body.

10. A **Crisis Support Group** with psychologists, medical and clerical personnel should be available for major incidents, both for immediate support to crews and dependants as well as for crew debriefings at later stages. This may be arranged by the Race Committee or the authorities controlling the area.

11. There may occur incidents that are significant, but still not that serious that MRCC and SAR units will get engaged. For such incidents the Race Organizer should consider to maintain a network of contacts and resources across the racing area to be able to support with towing, transport of equipment etc.

12. The organizer shall produce a **Safety Contingency Plan**, including typical series of actions at accidents as derived from the Risk Analysis. One topic to be covered is when and how to contact dependants, sponsors etc at various stages of lost contact, requests for assistance or emergency calls.

13. All boats shall be equipped to standards which at least comply with the relevant level of Special Regulations as adopted by World Sailing. Additional requirements may be prescribed, like additional radio and medical equipment.

14. In accordance with Special Regulations, an adequate number of crew members on each boat shall have **Survival Training**. Apart from the basic requirements for World Sailing Personal Survival Course as stipulated in Special Regulations Appendix G, the Race organizer can also prescribe :

- What level of sailing together in the actual boat that may be required
- Which practical training sequences that shall be required to by the crew to be performed, like MOB drills, helicopter evacuations etc.

15. A **Safety Check** should be performed before the start, it should include;

- Safety equipment
- Appropriate certificates for radio and satellite communication equipment
- Check of individual and collective training

- Endurance capacity and redundancy of capabilities characteristic for oceanic races like water provision, medical training etc

The full responsibility for safety however always remains with the Person in Charge.

16. A **Positioning Reporting system** should be available, linked to the official race webpage.

17. **Meteorological services** may be allowed to be downloaded from public meteorological centres or may be centrally provided from the Race Organizer to reduce satcom costs.

18. Races shall be conducted in compliance with the World Sailing Racing Rules of Sailing and the COLREGS, whenever it is appropriate for these rules and regulations to be applied. Special attention should be given to traffic separation zones and to give way to commercial traffic.

19. A race organizer when appropriate should, in addition to supplying the relevant SAR authorities of the event, also supply;

- a **Telemedical Service Assistance Service (TMAS)** or inform a TMAS that the organizers have available on demand the following;

- for each boat:

- a list of medicines and medical equipment
- details of any TMAS or private medical service arranged by the boat
- for each crew member:

- name and contact details of physician who certified the crew members fit for entry (when applicable)
- name and contact details of the crew members home physician
- methods for gaining quick access to medical records if necessary
- details of first aid and medical training received

# 20. The Notice of Race may include ;

- Insurance requirements
- Which individual and collective training that is required
- What meteorological data and forecasts that will be allowed
- Other matters as appropriate
- 21. The **Sailing Instructions** may include instructions;
  - To continuously monitor VHF Channel 16
  - To have the AIS active at all times or to activate the AIS in reduced visibility and passages with extensive commercial traffic
  - For any other safety matters as appropriate
- 22 A **Lessons Learned meeting** about safety issues should be arranged after the race.

# APPENDIX F Standard Inspection Cards

Standard inspection cards for each category can be found on the World Sailing website.

http://www.sailing.org/documents/offshorespecialregs/index.php

#### TRAINING Model Training Course Offshore Personal Safety

With acknowledgements to IMO (International Maritime Organisation), Australian Sailing, RYA (Royal Yachting Association) and US Sailing whose publications have been consulted in the preparation of Appendix G. A possible model course follows.

#### INTRODUCTION

**1 Purpose of the model course**: to provide an example of training under World Sailing Offshore Special Regulation Section 6. The model course is not the only means of providing such training. Other courses satisfying the needs of Section 6 may apply to the appropriate MNA for World Sailing Approval (see Introduction paragraph 6). The MNA is vested with the authority to decide which courses meet the requirements and which do not.

**2 Use of the model course**. The course should be adjusted to address the experience and knowledge of the trainees. In addition to offshore sailing experience, trainees should be familiar with the topics in OSR Special Regulations 6.02. A trainee with particular, suitably documented skills may be excused from that part of the course, e.g. professional medical knowledge.

**3 Presentation.** Particular presentations may need repeating until the instructor is satisfied that the trainees understand each topic.

**4 Evaluation.** The final activities on each day are exercises/exams to test the attendees' knowledge. A score of 70% in each of the marked units, plus the instructors' continuous assessments, will provide an overall evaluation.

#### 5 Structure of the model course:

**Part A** describes the course framework, including suggestions for teaching facilities and equipment.

**Part B** provides a sample outline of lectures and hands-on sessions with suggested timetable, which should be adjusted to ensure trainees achieve proficiency in the required skills.

**Part C** describes a possible syllabus, including learning objectives. For more detail on a suggested model course, see the website link shown above.

# 6 World Sailing Approved Training Courses and Trainee Certification.

6.1.1 The status of "World Sailing Approved" together with authority to use the World Sailing logo may only be awarded to a training course by a World Sailing MNA (Member National Authority), which must be satisfied that the course delivers training as required by OSR Special Regulation Section 6.01 and 6.02.

6.1.2 A grant of approved status requires the MNA to ensure the course provider delivers appropriate training and the MNA must remove such approved status if and when it judges this necessary.

6.2.1 It is not necessary for a training course to follow the Appendix G Model Training Course in order to be approved as in 6.1 above, but the course must deliver the training required by Special Regulation 6.02.

6.2.2 An MNA which lacks experience in offshore training or which, for other reasons, needs or desires advice should contact the World Sailing Secretariat – Offshore and Technical Department.

6.3 A sailor holding an in-date "pass" certificate (each has a validity of 5 years) from an World Sailing Approved Offshore Personal Survival Course shall be accepted by a race organiser as having complied with the requirements of World Sailing Offshore Special Regulation 6.01 and 6.02.

6.4 "Pass" certificates issued at a World Sailing Approved course shall carry the statement "World Sailing Approved Offshore Personal Survival Course" and may carry the World Sailing logo.

6.5 Unless otherwise stated in the Notice of Race, it is not mandatory that a training course for compliance with SR 6.01 and 6.02 is "ISAF/World Sailing Approved," however this status is encouraged wherever possible.

#### Part A Framework

**A1 Class Size:** While the class size for the lecture sections of the curriculum may be larger, the maximum recommended group size for hands-on training is twenty (20) with smaller sub-groups as needed for effective communication of specific lessons.

#### A2 Instructors should have:

• wide experience with offshore sailing including in severe weather

- thorough knowledge of the course material and the requirements of the World Sailing Offshore Special Regulations
- a sound understanding of teaching methods
- a current ISAF/World Sailing approved Offshore Personal Survival Course pass certificate
- experience with liferaft and lifejacket use for in-water training

# A3 Facilities and equipment

A 3.1 A classroom with desks or tables and chairs should allow movement of the furniture to create a variety of room arrangements. Ideally, extra rooms will allow the class to split into smaller work groups

A 3.2 The main room should have equipment suitable for all audio-visual presentations positioned appropriately and wired safely.

- A 3.3 Group rooms should include table, chairs, display board and writing materials for instructors and trainees.
- A 3.4 A warm-water swimming pool, deep enough to float everyone, is most suitable for demonstration/training with lifejackets and liferafts and must include all appropriate safety equipment, personnel and facilities.
- A 3.5 An outdoor location with proper safety equipment, personnel and facilities is required for demonstration and training with pyrotechnics and fire extinguishers.

#### A4 Reference and Display Material

To be modified appropriately by course providers for their own geographic areas.

# A 4.1 For the Instructors to understand and have available to trainees in the classroom:

- World Sailing Offshore Special Regulations
- World Sailing RRS (The Racing Rules of Sailing)
- COLREGS (International Regulations for Preventing Collisions at Sea)
- Appropriate Notices to Mariners
- Appropriate World Sailing MNA Training Book, or, if not available, World Sailing's Guide to Offshore Personal Safety or US Sailing's Safety at Sea, Guide to Safety Under Sail and Personal Survival.

# A 4.2 Recommended further study, books on material such as:

- The Offshore Special Regulations Handbook by Alan Green (Adlard Coles)
- The Grab Bag Book (F & M Howorth, Adlard Coles)
- Instant Weather Forecasting (A Watts, Adlard Coles)
- Heavy Weather Sailing (A Coles & P Bruce, Adlard Coles)
- Essentials of Sea Survival (F Golden and M Tipton, Human Kinetics)

## Part C Suggested Course Outline

**Introduction:** Explanation of assessment required for ISAF/World Sailing certificate; OSR overview (structural design requirements, vessel portable safety equipment, personal safety equipment, training both in formal sessions and on-board practice); Responsibility of the person in charge (leadership); Responsibility of each crew member for his/her own safety as well as the safety of the vessel and other crew (situational awareness); Importance of crew briefings and displayed stowage chart; Safety ethos

#### Session 1 - Giving Assistance to Other Craft

Learning Objectives: Laws that cover providing assistance; Moral imperative; Responding to a distress call; Assessing whether you can help; Stages of a typical rescue; Types of assistance you can provide; Maneuvering close to a sinking vessel; Tactics if the other vessel is on fire; Towing and being towed.

#### Session 2 - Personal Safety Gear, Theory and Practice

Learning Objectives: Life jacket performance factors; Life jacket classification systems; Pros and cons of different inflation systems; Maintaining inflatable life jackets; Using harnesses, tethers, and jack lines/stays; Personal signalling devices.

#### Session 3 – Care and Maintenance of Safety Gear

Learning Objectives: Pre-departure and under-way inspections; Vessel systems; Safety gear preparation and maintenance; Crew overboard equipment maintenance.

#### Session 4 – Fire Precautions and Firefighting, theory and practical

Learning Objectives: Common causes of on-board fire; Classes of fires; Fire prevention; LPG (Propane) and alcohol stoves; Extinguisher types and regulations; Firefighting techniques.

#### Session 5 – Crew Overboard Prevention and Recovery

Learning Objectives: Crew overboard (COB) prevention; Challenges of COB rescue; What a Person in the Water (PIW) can do; Maneuvers to return to the PIW; Dangers of the vessel's proximity to the PIW; Getting the

PIW back on board; Using COB beacons to signal for help; Techniques for high-performance, fully-crewed boats.

## Session 6 – Hypothermia, Cold Shock and Drowning

Learning Objectives: Human thermoregulation; Causes of hypothermia; Phases of cold water immersion; Survival in cold water; Classifications of cold exposure; Assessment, care, and treatment; Drowning.

#### Session 7 – Crew Health

Learning Objectives: Crew responsibility; Contagious diseases; Dehydration; Caloric depletion, low blood sugar; Seasickness; Sprains and strains; Wound management, infection; Burns; Sun injury; Head trauma; Heart attack; Shock; Anaphylactic shock.

#### Session 8 – Marine Weather

Learning Objectives: Global weather systems; Weather maps; Lows; Squalls and thunderstorms; Thermals; Storm avoidance; Weather forecast models and sources; Wave Dynamics – Wave development, Significant Wave Height (SWH) definition, Unusual waves, currents, and seamounts, Effects of shoaling and lee shores.

#### Session 9 – Heavy Weather

Learning Objectives: Preparation & evaluation of boat and crew; On-deck safety; Securing the vessel; Preparing the galley; Being a responsible shipmate; Adjusting the plan; Sea state; Heavy weather techniques; Storm tactics; Seeking shelter; After the storm.

#### Session 10 – Storm Sails

Learning Objectives: Depowering the rig; Reducing sail; Mast support; Reefing the main; Rigging and setting storm headsails and storm trysails.

#### Session 11 – Damage Control

Learning Objectives: Priorities of damage control; Question of abandoning the boat; Types of damage and breakdowns; Tools and spares; Short-term fixes; Damage control examples; Grounding hazards and consequences.

#### Session 12 – Search and Rescue Organization

Learning Objectives: When and how to ask for help; Local Rescue Coordination Center (RCC) organization and assets; Commercial ships (AMVER); Transferring to a ship; Helicopter evacuation; Meeting the RCC halfway

#### Session 13 – Pyrotechnics and Signalling Gear, theory & practical

Learning Objectives: Sound signals; Lights; Visual signals; Pyrotechnic pointers; Deploying flares safely.

#### Session 14 – Emergency Communications, theory & practical

Learning Objectives: Emergency procedure words; Marine communication options; Making a Mayday call; VHFs and antennas; Know local VHF channels; Digital Selective Calling (DSC) and AIS; GMDSS and why it is important; Crew overboard alarms; Cellular telephone vs VHF; EPIRBs; Single sideband; Satellite data and voice systems.

#### Session 15 – Liferafts and Abandon Ship, theory & practical

Learning Objectives: Life raft categories; International standards; Valise or canister; Servicing your raft; Emergency packs; Raft storage; Grab or "Ditch" bags; When to launch; Life raft stability; Boarding the raft; Righting after a capsize; Maximizing your chance of survival on-board the raft.

#### End of each day Evaluations/Exams:

Instructor to facilitate small group discussions of challenging scenarios, which require crucial decision-making, with solutions shared among the entire class and/or administer written exam(s) comprising about 15 minutes of multiple choice questions, plus 2 short essays/listings with 5 minutes for marking after swapping the papers amongst the class. Overall assessment for the course will be a combination of the discussions/exams plus the instructor's overall assessment during both theory and practical sessions.

-----

# Part B Outline Timetable (2 pages)

# World Sailing Offshore Special Regulations Appendix G Model Training Course Part B Day 1

Session	SR Topic	Theory	start	stop
	Introduction: OSRs, Safety Ethos,Responsibility of PIV, Leadership	00:30	09:00	09:30
1	6.02.1 Giving Assistance to Other Craft	00:30	09:30	10:00
2	6.02.3 Care and Maintenance of Safety Gear, theory	00:45	10:00	10:45
3	6.02 5 Crew overboard prevention and recovery	00:30	10:45	11:15
4	6.02.6 Hypothermia, Cold Shock & Drowning	00:30	11:15	11:45
5	6.02.7 Crew Health	00:30	11:45	12:15
	Break, with demonstrations	01:00	12:15	13:15
6	6.02.8 Marine Weather	00:30	13:15	13:45
7	6.02.9 Heavy Weather Techniques	00:30	13:45	14:15
8	6.02.10 Storm sails	00:30	14:15	14:45
	Break	00:30	14:45	15:15
9	6.02.11 Damage Control	00:30	15:15	15:45
10	6.02.12 Search and Rescue Organization	00:30	15:45	16:15
	Test Scenarios from Lessons Learned and/or exam	00:45	16:15	17:00
	Day 1 total tuition including breaks	08:00		

# World Sailing Offshore Special Regulations Appendix G Model Training Course Part B Day 2

Session	SR Topic	Theory	Practical	Start Stop
	Introduction to Hands-On Training	00:15		08:30 08:45
11	6.02.3 Care and Maintenance of Safety Gear, practical		00:30	08:45 09:15
12	6.02.2 Personal Safety Gear, theory & practice		00:30	09:15 10:30
13	6.02.15 Life Rafts and Abandon Ship, theory & practice	00:30	00:45	10:30 11:45
	Lunch Break, with demonstrations			11:45 12:30
14	6.02.4 Fire Precautions/Fire Fighting, theory & practice	00:20	00:40	12:30 13:30
15	6.02.14 Emergency Communications, theory & practice	00:20	00:40	14:30 15:30
16	6.02.13 Pyrotechnics & Signalling Gear, theory & practice	00:20	00:40	15:30 16:00
	Exam & Wrap-up	00:30		16:00 16:30
	Day 2, Total Hours including break = 08:00	03:15	04:00	

#### Part D - Guidelines for an Offshore Personal Survival Refresher Course

For sailors whose certificates have expired, a refresher training course of about 8 hours training may be arranged. It should contain these sessions:

<b>Session 1</b> (1 hr)	Update on recent changes in Offshore Special Regulations, national relevant documents or any other changes of importance
Session 2 (1 hr)	Update on new safety equipment
Session 3 (1 hr)	Update on recent lessons learned from fatal accidents and incidents in offshore races
Session 4 (1 hr)	Update on national/regional changes in Maritime Search and Rescue organisations, resources, locations etc as well as in relevant meteorological services
Session 5 (2 hrs)	In water training with life vests, liferafts, lifeslings etc
<b>Session 6</b> (1½ hrs)	Medical and/or fire-fighting training as appropriate regarding national regulations.
Session 7 (½ hr)	Written exam

Detailed contents are to be developed by the appropriate Member National Authority. After the course has been passed with accepted written exam, a new certificate for another five year period may be issued

#### APPENDIX H MEDICAL TRAINING Model Training Course for an "OSR Compliant First Aid Course"

## Part 1 – Introduction

#### 1 General

Below is the framework for an MNA to establish a minimum First Aid training course suitable for offshore racing.

# 2 Target

The target of this course is to provide the Person in Charge of an offshore racing boat with a crew member that is capable of taking care of common injuries and illnesses on board, as well as to take charge of the immediate medical actions at a major incident on board. Furthermore to advise the Person in Charge when a request for outside assistance is needed, as well as to advise when to retire from the race and proceed to nearest harbour.

#### 3 Use of the model course.

Instructors should have a knowledge of the unique situation of offshore sailing in terms of delivering medical care. It is suggested that instructors be suitably trained and ideally a medical doctor, paramedics or nurse.

For an MNA wanting to establish a course without the specialist knowledge to correctly train and administer instructors it is suggested that they approach a suitable training partner. Training partners could be STCW training centres or land based first aid training providers who have personnel with suitable sailing experience but crucially an understanding of the liability issues. Should an MNA require advise please contact the World Sailing Secretariat – Technical and Offshore Department.

**4 Evaluation.** The final activities of the day should be an examination, which should be used together with instructors' continuous assessments to provide an overall evaluation. The pass mark is to be taken as 70% in each of the marked/evaluated units.

**5 Implementation** Detailed requirements are given below. Thorough preparation is the key to successful implementation of the course.

#### 6 Literature

The following books for further study are not endorsed by World Sailing but merely are books suitable for background reading:

• Medical Emergency Afloat

- First Aid at Sea (Douglas Justin and Colin Berry, Adlard Coles Nautical, London) ISBN ISBN 9781408105993
- First Aid Afloat (Dr Robert Haworth) ISBN 9780906754887
- Skipper's Medical Emergency Handbook (Author Dr Spike Briggs, Dr Campbell Mackenzie) ISBN 9780713689372
- Doctor on Board: A Guide To Dealing With Medical Emergencies (Author Jurgen Hauert) ISBN 9781408112724
- MCA Ship Captain Medic book is now available free at <u>http://www.mcga.gov.uk/c4mca/mcga07-</u> <u>home/workingatsea/mcga-medicalcertandadvice/mcgadqs\_st\_shs\_ships\_capt\_medical\_guide.htm</u>
- International Medical Guide for Ships, World Health Organisation, Geneva

General First Aid

 First Aid Manual 9th Edition (Author St John's Ambulance Brigade) ISBN 9781405335379

Non-English Publications

- Pan Pan Medico A Bordo (<u>http://www.panpan.it/</u>)
- Le Guide de la medecine a distance, by Docteur J Y Chauve, published by Distance Assistance BP33 F-La Baule, cedex, France. An English translation is being planned.

# Part 2 - Syllabus

The course is planned for 8 hours and includes following sessions;

# **Session 1 Introduction**

- 1.0 Marine medical environment and characteristics
- 1.1 Literature

# Session 2 First aid kits for the Special Regulations races categories

- 2.0 Cat 4 contents (recommendations)
- 2.1 Cat 2-3 contents (recommendations)
- 2.2 Cat 1-0 (if relevant)

# Session 3 Tele medical communications

- 3.0 Support options (Medical advice services through official bodies)
- 3.1 Radio/Mobile phone options for support
- 3.2 Licences/certificates for VHF/HF radio communications

# Session 4 First Aid – The basics

4.0 Basic anatomy/physiology

- 4.1 L-ABCDE (Scene safety, Airway and cervical spine control, Breathing, Circulation and bleeding, Disability, Expose and protect from the environment)
- 4.2 Stopping of serious external bleeding

## Session 5 Offshore accidents and actions onboard

- 5.0 Typical accidents onboard (wounds, cuts, sprained wrist etc)
- 5.1 General illnesses, fatigue etc
- 5.2 Actions and treatment
- 5.3 Helicopter evacuation
- 5.4 Transfer of casualty to rescue vessel

#### Session 6 Special offshore medical conditions

- 6.0 Seasickness
- 6.1 Hypothermia (Person recovered from sea)
- 6.2 Dehydration
- 6.3 Brain concussion
- 6.4 Keeping the blood sugar level up (what to eat and drink)

#### Session 7 Cardiac and respiratory arrest

- 7.0 Cardiopulmonary resuscitation (CPR)
- 7.1 Artificial respiration
- 7.2 Use of Defibrillator

#### Session 8 Systematic Accident management

- 8.0 Damage and causality evaluation
- 8.1 Decisions and actions when to call for outside assistance, when to retire and proceed to nearest harbour
- 8.2 Observation and treatment of patients

#### Session 9 Psychology Treatment

- 9.0 Human reactions in distress
- 9.1 Treatment of psychological breakdowns
- 9.2 Crisis group management
- 9.3 Debriefing procedures

# Session 10 Practical training

- 10.0 CPR
- 10.1 Patient observations and treatment
- 10.2 Radio medical training
- 10.3 Decision making When to call for assistance, when to retire?

#### Session 11 Examination

11.0 A questionnaire of 25 questions, requirement >70 % correct.

# APPENDIX J Hypothermia

## WHAT IS IT?

A condition in which exposure to cold air and/or water lowers body core temperature. Death can result from too low a brain and heart temperature. **WHY BE CONCERNED?** 

# WHY BE CONCERNED?

Hypothermia, even mild cases, decreases crew efficiency and increases risk of costly accidents. *Proper planning against hypothermia can give a winning competitive edge.* 

#### PREVENTION

- Wear warm clothing and a lifejacket/harness. Have proper foul-weather kit for all crew. Dry suits are excellent. Insulate all areas of the body, especially the high heat-loss areas: head, neck, armpits, sides of chest and groin. Keep warm and dry, but avoid sweating; wear layered clothes.
- Rotate watch frequently.
- Get plenty of rest, prevent fatigue.
- Eat and drink normally, no alcohol.
- Prevent dehydration; watch urine colour (drink more if colour becomes more intense).
- Avoid seasickness.
- Take into account special medical problems of crew members.
- Regularly train crew in Man Overboard recovery.
- Have two or more crew trained in CPR (Cardio-pulmonary Resuscitation).

# SURVIVAL IN COLD WATER (under 75°F, 25°C)

- If boat is in trouble, put on dry or survival suits if carried. Radio for help; give position, number of crew, injuries, boat description. Make visual distress signals. Stay below if possible. Remain aboard until sinking is inevitable.
- **If going overboard**, launch life raft and EPIRB (Emergency Position Indicating Radio Beacon). Take grab bag, visual distress signals and waterproof hand-held VHF. Get into raft, stay out of water as water conducts heat out of the body 20 times faster than air. Remain near boat if practicable.
- If in the water, crew should stay together near the boat. This makes everyone easier to find, helps morale. Enter life raft, keep dry suit or survival suit on if worn.
- If not wearing dry suit or survival suit, make sure you wear a lifejacket, keep clothes and shoes on for some insulation and flotation. Keep hat on to protect head. Get all or as much of body out of water as soon as possible – into raft or swamped boat or onto flotsam. Avoid swimming or treading water, which increases heat loss. Minimise

exposed body surface. A splashguard accessory on the lifejacket greatly improves resistance to swallowing seawater and also accommodates involuntary "gasping" when plunged into cold water.

# WARNING

- First aid for severe and critical hypothermia is to add heat to stabilise temperature only. Rapid re-warming, such as a hot shower or bath, may be fatal; it will, at least, cause complications. Allow body to re-warm itself slowly.
- Body core temperature lags behind skin temperature during re-warming. Keep victim protected for extended period after apparent full recovery or medical help arrives. *Many hours are required for full return to normal temperature even though victim says he has recovered.*
- Always assume hypothermia is present in all man overboard situations in which victim has been exposed for more than 10–15 minutes
- Victims may also be suffering from near drowning, thus needing oxygen. Observe for vomiting.
- In a helicopter rescue, protect victim including the head from rotor blast wind chill

# HYPOTHERMIA FIRST AID

## ALL CASES

- Keep victim horizontal
- Move victim to dry, shelter and warmth
- Allow to urinate from horizontal position
- Handle gently
- Remove wet clothes cut off if necessary
- Apply mild heat (comfortable to your skin) to head, neck, chest and groin

   use hot water bottles, warm moist towels
- Cover with blankets or sleeping bag; insulate from cold including head and neck
- Report to Doctor by radio

#### HYPOTHERMIA FIRST AID MILD CASES

- Primary task is to prevent further heat loss and allow body to rewarm itself
- Give warm, sweet drinks no alcohol no caffeine
- Apply mild heat source to stabilise temperature and/or
- Re-heat to point of perspiring
- Keep victim warm and horizontal for several hours

# MODERATE CASES

- Same as above
- Offer sips of warm liquid only if victim is fully conscious and able to swallow without difficulty – no alcohol – no caffeine
- Have victim checked by doctor

# SEVERE CASES

- Obtain medical advice as soon as possible using your radio
- Assist victim, but avoid jarring him rough handling may cause cardiac arrest or ventricular fibrillation of heart
- No food or drink
- Observe for vomiting and be prepared to clear airway
- Ignore pleas of "Leave me alone, I'm OK" victim is in serious trouble – keep continuous watch over victim
- Lay victim down in bunk, wedge in place, elevate feet, keep immobile; no exercise
- Apply external mild heat to head, neck, chest and groin keep temperature from dropping, but avoid too rapid a temperature rise

# CRITICAL CASES

- Always assume the patient is revivable hypothermic victims may look dead don't give up – pulse very difficult to feel, breathing may have stopped
- Handle with extreme care
- Tilt the head back to open the airway look, listen and feel for breathing and pulse for *one to two full minutes*
- If there is any breathing or pulse, no matter how faint or slow, do not give CPR, but keep a close watch on vital sign changes
- Stabilise temperature with available heat sources, such as naked chest to back warming by other crew member (leave legs alone)
- If no breathing or pulse for one or two minutes, *begin CPR immediately. Do not give up until victim is thoroughly warm alive or dead.*
- Medical help imperative hospitalisation needed

<b>F</b> <sup>°</sup> <sup>99,6°</sup> ₩	C° <sup>37.6°</sup> NORMAL	<ul> <li>RANGES OF HYPOTHERMIA SYMPTOMS MILD CONDITIONS (97-93°F, 36-34°C)</li> <li>Shivering, cold hands and feet</li> <li>Still alert and able to help self</li> <li>Numbness in limbs, loss of dexterity, clumsiness</li> <li>Pain from cold</li> </ul>
97° ↓	36° MILD Condition	<ul> <li>MODERATE CONDITIONS (93-90°F, 34-32°C)</li> <li>Same as above</li> <li>Confusion, loss of time estimation and reasoning power</li> </ul>
93° ↓ 90°	34° MODERATE Condition 32° SEVERE Condition	<ul> <li>SEVERE CONDITIONS (90-82°F, 32-28°C)</li> <li>Shivering decreases or stops</li> <li>Further loss of reasoning and recall, confusion, abnormal behaviour.</li> <li>Victim appears drunk; very clumsy, slurs speech, denies problem and may resist help</li> <li>Unable to help themselves</li> <li>Victim semiconscious to unconscious</li> <li>Muscular rigidity increasing</li> </ul>
82° ↓	28° CRITICAL Condition	<ul> <li>CRITICAL CONDITIONS (82°F, 28°C and below)</li> <li>Unconscious, may look dead</li> <li>Little or no apparent breathing</li> <li>Pulse slow and weak, or no pulse found</li> <li>Skin cold, may be bluish-grey colour</li> <li>Very rigid</li> <li>Note: Most physical symptoms vary with each individual and may be unreliable indicators of core body temperature. Only a low temperature rectal thermometer gives reliable core temperature (the mouth cools too rapidly). In general, as body</li> </ul>
	Body temperature (taken rectally)	temperature fails, symptoms will increase. Reproduced by kind permission of US Sailing, Box 209, Newport, RI 02840, USA and Richard Clifford.

# APPENDIX K

#### Drogues and Sea Anchors

#### TERMINOLOGY

The term "*drogue*" generally means a device dragged from the stern of a vessel which continues to make steerage way through the water but at reduced speed. The term "*sea anchor*" generally means a device streamed from the bows of a vessel practically halted in the water by the action of the sea anchor.

#### LIFERAFTS

Every liferaft has a sea anchor supplied as part of its equipment. A sea anchor is critical to the safe use of a liferaft and dramatically reduces the chance of liferaft capsize. Its secondary function is to limit drift. A spare sea anchor may be carried in a grab bag. Sea anchors in liferafts should comply with ISO 17339 and the opportunity should be taken at service intervals to ensure this.

#### DROGUES ON SAILING BOATS

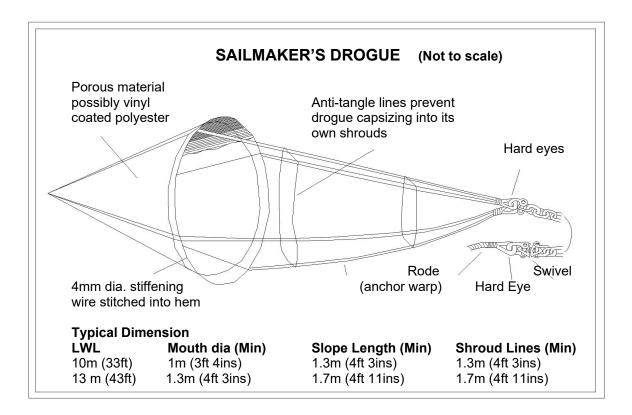
A number of research programmes have been conducted including one for the RORC by the Southampton University Wolfson Unit. In tests drogue deployment repeatedly prevented typical sailing boat forms from being slewed sideways and rolled in heavy breaking seas.

Deployment of a drogue over the stern means that heavy water will break over that part of the sailing boat, so all openings must be properly secured shut.

A "series-drogue" invented by Donald Jordan has the ability to continue to provide drag even if part of the device is "surfing" under a wave crest.

# **SEA ANCHORS ON SAILING BOATS**

The most common form of sea anchor for sailing boats is the "parachute" anchor developed from aviation parachutes. Specialist manufacturers have accumulated much data to demonstrate the effectiveness of the device which can enable a vessel to take seas bows-on, reduce drift to the order of one knot, and resist capsize.



# APPENDIX L Model Keel and Rudder Inspection Procedure

The model form is not the only means of meeting the needs of OSR 3.02.3 Evidence of Periodic Structural Inspection, Organizing Authorities may develop on-line forms.

Structural Inspection of a boat shall be completed by a qualified person both internally (may be in the water) and externally (out of the water). The purpose of this inspection is to identify and report to the Owner the condition of the keel and keel structure observed during this inspection. It is the responsibility of the Owner to undertake any repairs.

Consult the Owners' Manual for the specific boat, steering system and type of keel (e.g. fin, lifting, swinging, full length). Inspect in detail any high-load areas: keel attachment, keel floor, steering systems, rudder(s). Pay special attention to prior repairs, especially following groundings.

Internal Inspection: Check backing plates, bolting arrangements, sump area and keel floors for any signs of cracking, weakening, or de-laminated tabbing. Lead or lead alloy keels may require tightening of bolts to ISO standards due to lead creeping. Inspect keel bolt nuts for corrosion. Check bolt holes for "ovaling." Visually inspect for possible de-bonding of the supporting structure.

External Inspection: Check there are no signs of stress cracks (not gelcoat cracks) around the keel attachments to hull, or movement or opening around the keel/hull interface which may allow water ingress and consequent keel bolt crevice corrosion. If in doubt, sand back bottom paint/gel coat to identify depth of crack. Check keel tip deflection to insure immediate return and no internal concomitant movement in the keel floor. Visually check high stress regions, particularly around the forward and aft hull attachment areas of the keel, for signs of paint or gelcoat cracking or large, deep blisters, which can indicate separation and structural weakness.

Rudder/Steering system: Check bearing area for any damage/stress cracks; check rudder shaft and blade integrity, especially at any shaft joins and at upper connections to hull/deck. Undertake a tip deflection test to identify any excessive movement. If applicable, check rudder straps and gudgeons for corrosion or cracking.

Lifting and swing keels: In addition to above, check there are no significant stress cracks in structure around pins supporting the keel. Check for extensive corrosion on pins, cylinders and supporting metal structure.

# Model Keel and Rudder Inspection Form

Boat Name:		Sail Number:		
Owner Name:		Designer:		
Address:				
Owner email	:		Builder:	
Primary Laur	nch Date:		Hull Identifica	ation Number:
World Sailing	g Plan Revie	w Certificate Number:		
The followin	g checks m	ay be completed with boat i	n the water:	
Item:		Action:		Inspector's Notes:
Keel Bolts		Check for excessive corrosi Torque to manufacturer's s		
Internal Hull	Structure	· · ·		
	-	be conducted externally wi	th boat out of t	the water:
External Hull Check for hull stress cracks around				
Condition leading and trailing edge at point to structure, hull app keel sumps.				
		Inspect keel/hull interface f damage by tip deflection te		
Rudder		Check for cracking of the ru		
		bearing/hull assembly.		
Inspect rudder for integrity by tip deflection test.		by tip		
Declaration of Completed Inspection:				
Location:			Date:	
This visual inspection has been conducted to observe and report on visually noticeable indications that compromise the structural integrality of the vessel's keel and rudder. It does not ensure that the vessel seaworthy or that the Owner has repaired the identified problems.				
		gnature:		
Address:				

# **INDEX** Alphabetical Index

This index is intended to be a quick guide to the Regulations. It is not exhaustive. See also the diagrammatic guide and list of contents.

ITEM	REFERENCE	ITEM RE	FERENCE
121.5MHz	3.29	Category 4	2.01.5
406MHz	4.19	Category – Inshore racing	2.01.6
90 degree heel	3.08.3	Category – Inshore Dinghy Rac	ing 2.01.7
abbreviations	1.03	CEN	1.03.1
ABS Guide	3.03.2	central nacelle	3.07.2, 3.16
accessible, readily	2.03.1	centreboard trunks	3.02
aerial, see antenna	3.29	chain, anchors and	4.06
age date	1.03.1	chart, durable stowage	4.12
AIS	3.29	charts	4.11
anchors and chain	4.06	checked, regularly,	2.03.1
antenna	3.29	class associations	1.01.2
antenna, emergency	3.29	cleaned, regularly	2.03.1
aromatic polyamides	4.26	clipping points	4.04
aviation frequencies	3.29	clipping points (multihull)	3.07.2
ballast, movable & variable	App A, 4.20	clips, safety harness, see	5.02
bases, stanchion	3.14.1	snaphooks	
batteries, sealed	3.28.4	coaming	1.03.1
beacons, distress	5.07	co-axial feeder	3.29
bilge pump discharge, cockpit	3.23	cockpit drain	3.09.5
bilge pumps and buckets	3.23	cockpit knife	4.25
bow fairlead	3.26	cockpit sole	3.09.2
bow pulpit	3.14.1	cockpit volume	3.09.4
bucket, fitted	3.18	cockpit, bilge pump discharge	3.23.3
buckets, bilge pumps and	3.23	cockpits	3.09
bulkheads, watertight	3.13	companionway hatch	3.08.4
bulkheads, crash	3.13	compass	3.24
bulkheads, watertight, multihulls	s 3.05.1	compressed gas inflation,	5.01
bulkheads, watertight, multihulls		lifejacket	
bunks	3.19	construction standards, hull	3.03
buoy, dan	4.22	contained cockpit	3.08
buoyancy, closed-cell, hull	3.13.1	cooking stove	3.20
buoyancy, permanent flotation	3.05	CPR and first aid	6.05
material		crash bulkheads	3.13
buoyant equipment, miscellaneo	us 4.17	crew overboard identification	4.22
capacity	2.03.1	and recovery	
capsize	3.05.3	crotch strap	5.01
card, deviation	3.24	cutting tools (escape hatch)	3.07.3
Categories of events	2.01	date, age	1.03.1
Category 0	2.01.1	deck	3.02
Category 1	2.01.2	Definitions	1.03
Category 2	2.01.3	deviation card	3.24
Category 3	2.01.4	diameter, minimum, jackstays	4.04.1
	Page	e 60	

diameter, minimum, lifelines	3.14.6	fuel, flexible tank	3.28.3
Direction-finding radio receiver	3.29.07	function properly	2.03.1
distance measuring instrument	4.13	Fundamental and Definitions	Section 1.00
drains, cockpit	3.09.8	fundamental rule	1.02.1
drinking water	3.21	gas inflation, lifejacket	5.01
drogue	4.27	General Requirements	2.03
DSC	1.03.1, 3.29	generators	3.28
echo sounder	4.13.2	GMDSS	1.03.1, 3.29
Electric engine	3.28	Governmental authority	1.01.2
electric starter	3.28.4	GPS	3.29
emergency antenna	3.29.01	grab bags	4.21
emergency pumps	4.30	Guide, ABS	3.03.2
emergency steering	4.15	halyards	3.25
emergency drinking water	3.21.3	Halyard lock	3.25 b)
EN	1.03.1	hand flares, red	4.21.1
EN 1095 harness and safety lines	5.02	hand holds	3.22
EN 2913-1 constant wear suits	5.07	handholds (multihull underside)	3.07.2(d)(e)
EN 2913-2 abandonment suits	5.07	harness, safety	5.02
EN 396 lifejackets	5.01	hatch	1.03.1
engines	3.28	hatch, companionway	3.08.3, 4
EPFS	1.03.1	hatch, escape	3.07.2, 3
EPIRB	3.29, 4.19	hatch, inspection	3.02.2
escape hatch	3.07.2, 3	hatch, maintenance	3.02.2
exhaust and fuel supply systems	3.28	headstay	3.14.1
exits, monohulls	3.05.1	heaving line	4.22.5
exits, monohulls	3.06	heavy items	2.03.2
exits, multihulls	3.07	heavy weather sails	4.26
Expiry date	2.04.1 c)	heavy weather, adequate	3.28.1
FA Station	1.03.1	protection	
fairlead, bow	3.26	heel, 90 degrees	3.08.3
fastened, Securely	1.03.1	height, lifeline	3.14.1
fastened, securely	2.03.2	high-visibility colours	4.26.1
features, structural	Section 3	holds, hand	3.22
feeder, co-axial	3.29	hull constructions standards	3.03
fire extinguishers	4.05	hypothermia	6.02
first aid (training)	6.05	immersion suit	5.07
first aid kit	4.08	IMO	1.03.1
first aid manual	4.08	inboard propulsion engine	3.28
fitted bucket	3.18	INMARSAT	4.19
flares (pyrotechnic signals)	4.23	in-mast mainsail furling, setting	4.26
flashlight	4.07	trysail	
flashlight, for crew member	5.06	incident reporting	1.02.3, 2.02
flexible tank, fuel	3.28.3	inshore racing	2.01.6, App. B
flotation, permanently installed	3.05.1	inspection	1.02.2, 2.02
foghorn	4.09	Inspection after grounding	3.02.4
foot stop	3.17	Inspection form, structural	Appendix L
foul weather suit	5.04	inspection, liferafts	4.20
Foul-weather Suit	1.03.1	-	1.03.1, 2.03.2
	3.28.3	installed, permanently	3.02
fuel	3.28	integrity, watertight	1.03.1
fuel fuel shuteff	3.20.1	ISAF (renamed World Sailing)	6.01
fuel shutoff	3.20.1	World Sailing Approved Training	1.03.1
fuel supply systems, exhaust, and	5.20	ISO	1.03.1

100 11010	2.00		0.04
ISO 11812	3.08	model training course	6.01
ISO 12217-2	3.04	monohull	1.03.1
ISO 8729	4.10	monohulls, exits	3.06
ISO 9650	4.20	monohulls, stability	3.04
jackstays	4.04	multihull nets or trampolines	3.15
Keel and rudder inspection	Appendix L	multihulls, exits	3.07
kit, first aid	4.08	must	1.03.2
knife, grab bag	4.21.1	nacelle, central	3.07.2, 3.16
knife, cockpit	4.25	name, boat's	4.17
knife, personal	5.05	navigation equipment	4.11
lanyard, companionway blocking	3.08.4	navigation lights	3.27
lanyard, bilge pump handle	3.23	navigational charts	4.11
lifebuoy	4.22	nets, multihull. or trampolines	3.15
lifejacket	5.01	number of lifelines	3.14
lifeline	1.03.1	Organising Authorities	1.02.2
lifeline height	3.14.1	opening, vertical, lifelines	3.14
lifelines	3.14	overload indicator flag	5.02
lifelines, minimum diameter	3.14.6	overboard, man	6.04
lifelines, number of	3.14	parachute anchor	4.27
lifelines, special, multihull	3.14	permanently installed	1.03.1
liferaft compartment	4.20	permanently installed	2.03.2
liferaft stowage	4.20	person in charge	1.02
liferafts	4.20	personal location lights	5.03
Lifesling (renamed Recovery	4.22	personal survival training	6.01
Sling)		PLB	1.03.1, 4.19
light list	4.11	plotting equipment	4.11
lights, navigation	3.27	plugs, soft wood	4.03
lights, personal location	5.03	points, clipping	4.04
line, guard, see lifeline	1.03.1	pole and flag	4.22
line, heaving	4.22.5	polyamides, aromatic	4.26
line, safety	1.03.1	proa	1.01
line, static safety	1.03.1	proa	1.03.1
liners or linings for fuel tank	3.28.3	properly, function	2.03.1
lines, safety	5.02	propulsion engine, inboard	3.28
LOA see LH	1.03.1	pulpit, bow	3.14.
log	4.13	pulpit, stern	3.14.
LSA code (liferafts)	4.20	pump, fresh water	3.21.1
LSA code 2.2.3 (lifejacket light)	5.01	pumps, bilge, and buckets	3.23
LWL	1.03.1	purpose and use	1.01
mainsail reefing	4.26	pyrotechnic signals	4.23
maintenance hatch	3.02.1	radar reflector	4.10
man overboard practice	6.04	radio receiver	3.29
manual, first aid	4.08	radio, marine	3.29
marine radio	3.29	rail, guard, see lifeline	1.03.1
marking, hull	4.02	rail, toe	3.17
mast step	3.12	rating systems	1.01.2
may	1.03.2	RCS	4.10
metal tiller, unbreakable	4.15	readily accessible	2.03.1
method of steering, alternative	4.15	receiver, radio	3.29
method	5.00	Recreational Craft Directive	3.03
miniflares	5.03	red hand flares	4.21.1
minimum diameter, lifelines	3.14.6	regularly checked, cleaned,	2.03.1
	Deer		

. 1	I	000	3.04
serviced	3.03	SSS	3.04 3.05
repairs, significant		stability and flotation - multihulls	3.05 3.04.3
requirements, general	2.03	stability index	
responsibility	1.02.2	stability, monohulls	3.04
retro-reflective material	4.18	stainless steel lifelines	3.14.6
rig	3.01	stanchion bases	3.14.1
rigging, standing	4.16	stanchions	3.14
rope, synthetic, lifeline closure	3.14.6	stanchions, special, multihull	3.14.2
RRS	1.01.2, 1.03.1	Standard –C satellite terminal	3.29.09
RRS fundamental rule 4	1.02.1	standards, construction, hull	3.03
RTE	4.10	standing rigging	4.16
rudder loss	4.15	starter, electric	3.28.4
safety equipment location chart	4.12	static safety line	1.03.1
safety harness	5.02	steel, stainless, lifelines	3.14.6
Safety line	1.03.1	steering, alternative method	4.15
safety line, static	1.03.1	steering, emergency	4.15
sail numbers	4.01	step, mast	3.12
sails, storm and heavy weather	4.26	STIX	1.03, 3.04
SAR	1.03.1	stop, foot	3.17
SART	1.03.1	storm and heavy weather sails	4.26
scantlings	3.03	storm jib	4.26
sea anchor	4.27	storm trysail	4.26
sea cocks or valves	3.10	stove, cooking	3.20
sealed batteries	3.28.4	stowage, liferaft	4.20
sealed container	3.21.3	straps, crotch, thigh	5.01,
searchlight	4.07	strength of build	3.01
securely fastened	1.03.1	strobe light, watertight	4.21
securely fastened	2.03.2	strobe light, watertight	5.03
self-righting	3.04.3	structural features	Section 3
serviced, regularly	2.03.1	Structural inspection	3.02.2
servicing, liferafts	4.20	suit, foul-weather	1.03.1
shall	1.03.2	suit, foul-weather	5.04
sheet winches	3.11	suit, immersion	5.07
sheeting positions on deck	4.26	survival equipment	5.07
should	1.03.2	synthetic rope, lifeline closure	3.14.6
shrouds	3.01	tank, flexible, fuel	3.28.3
shutoff, fuel	3.20.1	tanks, water	3.21.1
shutoff, fuel	3.28.3	taut, lifelines shall be	3.14.2
signals, pyrotechnic	4.23	terminals, lifeline	3.14
significant repairs	3.03	tethers (safety lines)	5.02
size	2.03.1	thigh straps	5.01
soft wood plugs	4.03	through-hull openings	3.10
SOLAS	1.03.1	tiller, unbreakable metal	4.15
SOLAS flares	4.23	toe rail	3.17
SOLAS lifejacket light	5.01	toilet	3.18
SOLAS liferafts	4.20	tools and spare parts	4.16
sounder, depth	4.13	tools, cutting (escape hatch)	3.07.3
spare parts, tools	4.16	training	6.0
spectra/dyneema	3.14.6	trampoline	3.15
speed	3.28.1	transceiver, watertight, VHF,	4.21.
speed	4.13	hand-held	
splashguard	5.01	trunks, centreboard	3.02
	<b>D</b> -		

trysail, storm	4.26
type	2.03.1
U-bolts	4.04.2
usage, word	1.03
valves, or sea cocks	3.10
vertical openings, lifelines	3.14
VHF	3.29
VHF transceiver, watertight hand-	4.21
held	
volume, cockpit	3.09.7
water pressure	3.13.2
water tanks	3.21.1
water, drinking	3.21.2
water, emergency	3.21.3
watermaker	3.21.2
watertight bulkheads	3.13
watertight bulkheads, multihulls	3.05.1
watertight bulkheads, multihulls	3.05.2
watertight hand-held VHF	4.21
transceiver	
watertight integrity	3.02
watertight strobe light	4.21
webbing, jackstays	4.04.1
well, bow, lateral or stern	3.09.3
whistle	4.22
whistle, lifejacket	5.01
winches, sheet	3.11
wing mast as substitute trysail	4.26
wood, plugs, soft	4.03
word usage	1.03
yacht	1.03.3
<i>J</i> <b>WOLL</b>	



Official Partners







office@sailing.org

www.sailing.org

sport / nature / technology